

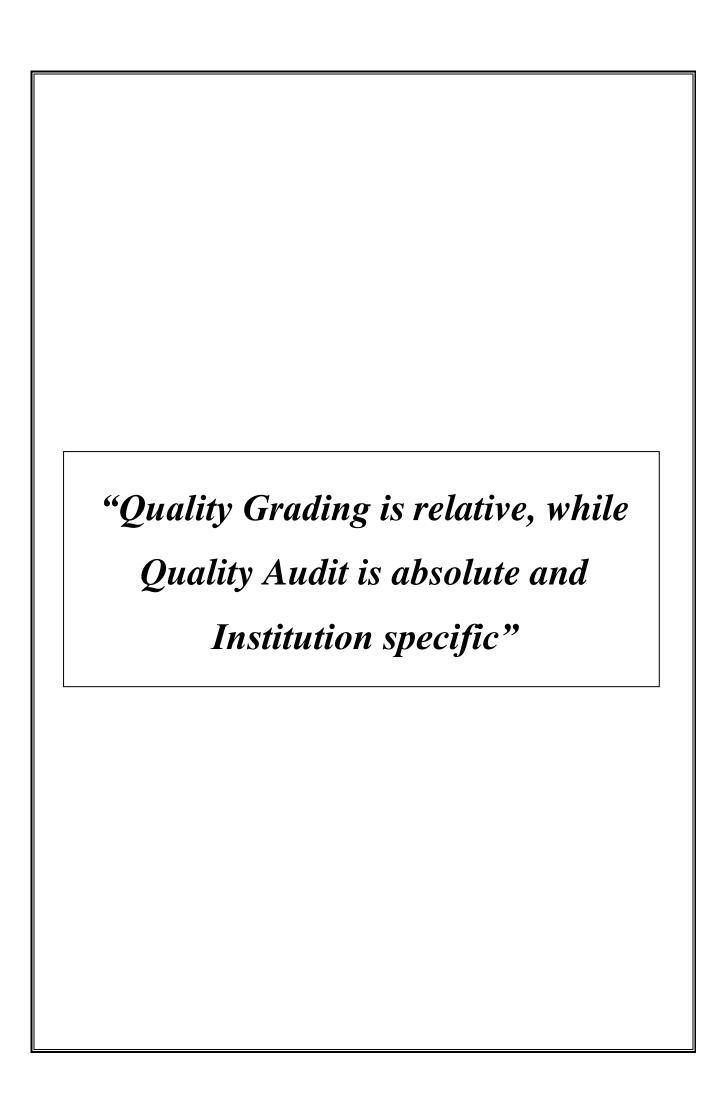
(Accredited by NAAC with 'A' Grade)

Report of The Academic and Administrative Audit Committee

Mangalore University, Mangalagangothri-574 199, Karnataka

27 October 2018

ACKNOWLEDGEMENT The Committee would like to place on record its gratitude to the Vice-Chancellor, Mangalore University, for assigning this task of Academic and Administrative Audit. The committee thanks all the officers, chairpersons of the Departments and the Heads of various centres and facilities for their cooperation. The co-operation extended by the members of the sub committees is gratefully acknowledged. The special contributions of the Director, IQAC Prof. K. R. Chandrashekar and all the personnel of IQAC and the secretariat staff deserve commendations.




INDEX

Sl. No.	Contents	Page No.
1.0	AAA Committee Constitution, Approach and Methodology	1
1.1	The Academic and Administrative Audit Committee	1
1.2	Terms of Reference	2
1.3	Methodology	3
2.0	Academic Audit	5
2.1	Evaluation	7
2.2	Feedback Analysis	7
3.0	Administrative and Financial Management Audit	8
	Table: 1 - Organisational Structure	9
4.0	Inter-Departmental Scenario	10
	Table: 2 – Inter Departmental Comparative Scenario	11
5.0	Academic Departments	
5.1	Faculty of Arts	19
5.1.1	Department of Economics	19
5.1.2	Department of English	21
5.1.3	Department of History	23
5.1.4	Department of Kannada	25
5.1.5	Department of Mass Communication and Journalism	27
5.1.6	Department of Political Science	29
5.1.7	Department of Sociology	32
5.1.8	Department of Social Work	34
5.2	Faculty of Science	36
5.2.1	Department of Applied Botany	36
5.2.2	Department of Applied Zoology	39
5.2.3	Department of Biosciences	42
5.2.4	Department of Chemistry	48
5.2.5	Department of Industrial Chemistry	53
5.2.6	Department of Computer Science	57
5.2.7	Department of Electronics	60
5.2.8	Department of Geography	63

5.2.9	Department of Human Consciousness and Yogic Science	65
5.2.10	Department of Library and Information Science	68
5.2.11	Department of Marine Geology and Geo-informatics	70
5.2.12	Department of Materials Science	73
5.2.13	Department of Mathematics	76
5.2.14	Department of Physics	79
5.2.15	Department of Statistics	82
5.3	Faculty of Commerce	85
5.3.1	Department of Business Administration	85
5.3.2	Department of Business Administration - Tourism and Travel Management	87
53.3	Department of Commerce	90
5.4	Faculty of Education	93
5.4.1	Department of Education	93
5.4.2	Department of Physical Education	95
5.4.3	Directorate of Physical Education	98
6.0	Central Facilities	99
6.1	Centre for Application of Radioisotopes and Radiation Technology (CARRT)	99
6.1	Centre for Application of Radioisotopes and Radiation Technology (CARRT) Microtron Centre	99
	2	
6.2	Microtron Centre	101
6.2	Microtron Centre Centre for Advanced Research in Environmental Radioactivity (CARER)	101 102
6.2 6.3 6.4	Microtron Centre Centre for Advanced Research in Environmental Radioactivity (CARER) Promotion of University Research and Scientific Excellence (PURSE)	101 102 103
6.2 6.3 6.4 6.5	Microtron Centre Centre for Advanced Research in Environmental Radioactivity (CARER) Promotion of University Research and Scientific Excellence (PURSE) University Science Instrumentation Centre	101 102 103 104
6.2 6.3 6.4 6.5 6.6	Microtron Centre Centre for Advanced Research in Environmental Radioactivity (CARER) Promotion of University Research and Scientific Excellence (PURSE) University Science Instrumentation Centre Computer Centre	101 102 103 104 105
6.2 6.3 6.4 6.5 6.6 6.7	Microtron Centre Centre for Advanced Research in Environmental Radioactivity (CARER) Promotion of University Research and Scientific Excellence (PURSE) University Science Instrumentation Centre Computer Centre Health Centre	101 102 103 104 105 106
6.2 6.3 6.4 6.5 6.6 6.7 6.8	Microtron Centre Centre for Advanced Research in Environmental Radioactivity (CARER) Promotion of University Research and Scientific Excellence (PURSE) University Science Instrumentation Centre Computer Centre Health Centre Directorate of Distance Education	101 102 103 104 105 106 107
6.2 6.3 6.4 6.5 6.6 6.7 6.8 6.9	Microtron Centre Centre for Advanced Research in Environmental Radioactivity (CARER) Promotion of University Research and Scientific Excellence (PURSE) University Science Instrumentation Centre Computer Centre Health Centre Directorate of Distance Education Internal Quality Assurance Cell (IQAC)	101 102 103 104 105 106 107 108
6.2 6.3 6.4 6.5 6.6 6.7 6.8 6.9 6.10	Microtron Centre Centre for Advanced Research in Environmental Radioactivity (CARER) Promotion of University Research and Scientific Excellence (PURSE) University Science Instrumentation Centre Computer Centre Health Centre Directorate of Distance Education Internal Quality Assurance Cell (IQAC) College Development Council	101 102 103 104 105 106 107 108
6.2 6.3 6.4 6.5 6.6 6.7 6.8 6.9 6.10 6.11	Microtron Centre Centre for Advanced Research in Environmental Radioactivity (CARER) Promotion of University Research and Scientific Excellence (PURSE) University Science Instrumentation Centre Computer Centre Health Centre Directorate of Distance Education Internal Quality Assurance Cell (IQAC) College Development Council Prasaranga	101 102 103 104 105 106 107 108 108
6.2 6.3 6.4 6.5 6.6 6.7 6.8 6.9 6.10 6.11 7.0	Microtron Centre Centre for Advanced Research in Environmental Radioactivity (CARER) Promotion of University Research and Scientific Excellence (PURSE) University Science Instrumentation Centre Computer Centre Health Centre Directorate of Distance Education Internal Quality Assurance Cell (IQAC) College Development Council Prasaranga Library	101 102 103 104 105 106 107 108 108 109
6.2 6.3 6.4 6.5 6.6 6.7 6.8 6.9 6.10 6.11 7.0	Microtron Centre Centre for Advanced Research in Environmental Radioactivity (CARER) Promotion of University Research and Scientific Excellence (PURSE) University Science Instrumentation Centre Computer Centre Health Centre Directorate of Distance Education Internal Quality Assurance Cell (IQAC) College Development Council Prasaranga Library Chairs and Endowments	101 102 103 104 105 106 107 108 108 109 110

9.3	Finance Office	115
9.3.1	Financial Management	115
10.0	Post-Graduate Centre, Chikka Aluvara	117
10.1	Department of Bio Chemistry	118
10.2	Department of Micro biology	120
11.0	Study Centres	122
12.0	Student Facilities	123
12.1	University Employment Information and Guidance Bureau	123
12.2	Directorate of Student Welfare	124
12.3	Hostels	124
13.0	Conclusion	125
13.1	Overall Recommendations	125
	Annexure – I - Notification	128
	Annexure – II - UGC Guidelines	130
	Annexure – III - IQAC data collection formats I & II (Proforma I & Proforma II)	133
	Annexure – IV - Student Feedback Questionnaires (Questionnaire 1, 2 and 3)	138
	Annexure – V - Response Analysis of PG Programmes	146



1.0. AAA COMMITTEE CONSTITUTION, APPROACH AND METHODOLOGY

1.1. The Academic and Administrative Audit Committee

"The Academic and Administrative Audit Committee" hereafter referred to as the Committee was constituted in September 2017, vide Registrar's notification even no. date.18/09/2017 (copy enclosed in Annexure – I).

The committee composition is as follows:

1. Prof. S. N. Hegde Chairman (External)

2. Prof. C. Thangamuthu Member (External)

3. Prof. K. N. Reddy Member (External)

4. Prof. K. Bhaskar Shenoy Member

5. Prof. Bhoja Poojary Member

6. Prof. Monika Sadananda Member

7. Prof. Jayaraj Amin Member

8. Prof. R. Shashidhar Member

9. Prof. Kishore Kumar C. K. Member

10. Prof. K. R. Chandrashekar Member Secretary

The Committee, as given above, has large representation of internal members of the faculty giving an opportunity for wider introspection and reflection on the university.

1.2. Terms of Reference

In the absence of any specific terms of reference prescribed by the University, the committee (being the very first post accreditation AAA Committee of the University) relied, mutatis mutandis, upon the general guidelines suggested by UGC in this regard. (vide UGC Scheme of Academic and Administrative Audit for Universities, Annexure II).

The Committee has kept in mind the objectives of AAA as outlined in the above mentioned UGC guidelines:

"To monitor the implementation of academic norms prescribed by University Bodies, State/Central Govt, UGC etc and to prevent the violation of academic norms in the universities and also to see that the administrative effectiveness becomes conducive for academic development of universities".

The committee felt that besides the typical compliance of and adherence to regulatory bodies and their dictates, the audit should also assess the innovative, developmental and creative efforts undertaken by the university, subject to, of course, rules of the game in a broad sense. Avoidance of violations per se shall not stifle initiatives and changes that are essential characteristic of higher education. Rules and regulations are subject to change so as to facilitate creativity.

1.3. Methodology

The Committee records its appreciation of good work done by the IQAC and its Director Prof. K. R. Chandrashekar in extending all possible help including compilation of data.

The committee visited on two spells, 9th to 11th October 2018 and on 26th - 27th October 2018, all the academic departments and administrative units, infra structure and central facilities.

The Director of PG Centre at Chikka Aluvara made a presentation to the committee at the university premises. The five constituent colleges were not visited.


The preparatory work of the university including data preparation and processing took a pretty long period and hence the delay in submission of the report.

The data base was collected by the IQAC as per the formats (Annexure III) prescribed by the UGC. The student feedback was collected online, both on the profiles of programmes/courses and on the faculty performance attributes. A composite index was prepared for both. The course index of the programme was named as 'Paper Impact'. The faculty performance attributes included: knowledge base of the teacher, communication skill, sincerity and commitment, academic interest generation, teacher ability to relate the course with other courses/programmes, accessibility of teacher in the Department for further academic discussion, teacher ability to design evaluation methods, regularity/punctuality and overall rating. These nine attributes were given relative weightages and the aggregate performance index was named as 'Performance Rating'. The values of rating are in terms of percentages (the copies of Questionnaires as given in Annexure IV). The results of student evaluation of the programme/syllabus and of faculty performance are considered an acid test of audit.

Besides the above, the student/teacher ratio, faculty adequacy, regular vs guest faculty ratio, funding generated by the department by way of research projects, per capita research publications in (national/international), journals, the quality profiles of publications (citation index and h-index), number of ongoing and completed research projects, the number of PhD scholars on roll and those awarded, among others, have been compiled and analysed departmentwise and facultywise. Some of the outstanding performers (as well as very poor/below average performers) among faculty are referred to in general trends. The specific names of faculty members are avoided for strategic reasons.

Interaction with the faculty members, administrative staff and informal student interaction provided some insightful inputs which are used in the narrative of the Report.

Some of the systemic challenges as well as instances of inefficiencies are discussed with a view to motivate/sensitise the stakeholders and the same is not to be interpreted as though the situation is uniquely so in this institution or relatively worse than others in any way. In the strict sense of the term 'audit', attention is drawn to some of the issues deserving remedial action. Any of the remarks or suggestions made in this audit report is generally a question of perception and not of finite validity.



2.0. ACADEMIC AUDIT

The university, accredited with 'A' grade by NAAC, enjoys a good reputation among one of the best universities of the State. Being an affiliating State university, it caters to higher education needs of the undivided Dakshina Kannada and Kodagu regions. There are 220 affiliated colleges, five of them being autonomous. Though the University is quite young, carved out of Mysore University and established in 1980, some of the colleges have a long and reputed track record of higher education. Of the five constituent affiliated colleges, one is a heritage college.

The University as such has 25 Departments of Studies and Research, offering as many as 40 PG programmes and 31 PhD programmes. There are five constituent colleges and one PG centre at Chikka Aluvara, Kodagu.

Among the five Central research facilities funded largely by national level funding agencies, the Centre for Advance Research in Environmental Radioactivity (CARER), funded by BRNS and NPCIL, with several significant research/consultancy collaborations, turns out to be the one of the most vibrant. The University deserves appreciation for adoption of the system of Choice Based Credit System (CBCS) both at the PG level and UG level in affiliated colleges.

The flexibility in choice of open electives even across the faculty (eg. from Humanities to Sciences and vice versa) is generally said to be liked by the students, though there is some mixed response from some faculty members.

There is periodical upgradation in curricular content. Programmes in innovative cuttingedge areas and of inter-disciplinary nature are quite a few.

There is limited use of ICT in teaching and learning. The smart class rooms are yet to be created. The entry of foreign students, if to be sustained, the ICT upgradation may be a key requisite.

There are over 15 chairs/centres with endowment from Government, NGOs and private Philanthropists, most of them struggling with procedural/teething/functional bottlenecks.

The University has a modest number of around 2500 students, of whom around 200 students are from abroad. There are large numbers (200) of guest faculty, almost double the number of regular faculty. Taking the total tally of both regular and guest faculty, the student

teacher ratio is less than 10:1. The adjunct/visiting faculty are not significant and regular. Some are on paper only.

Among the research projects and publications, there are significant variations across the departments/faculty, ranging from zero to a commendable figure. There is a perceptible gap between Science disciplines and Humanities/Social sciences, as it is the general trend across the country.

As the number of regular faculty is substantially lower and that they alone can be research guides and apply for sponsored research projects by government funding agencies, the number of ongoing PhDs and Research Projects are on the declining trend.

Another over-ambitious trend found in the University is the unrealistic urge to start/proliferate as many academic programmes, almost on the average of two programmes per department, notwithstanding faculty and facility inadequacy. There are some programmes with a solitary (or nil) regular faculty to hold the fort. There is not a single regular faculty in Mass Communication and Journalism, once a SAP Department.

A sound university system demands consolidation of the already started before heaping on with more and more newer initiatives.

The student enrolments in a number of programmes are found to be declining/suboptimal, partly due to overall trend in the State and partly due to institution specifics. The number of applications in relation to sanctioned intake (demand ratio) in a number of programmes is perceptibly low.

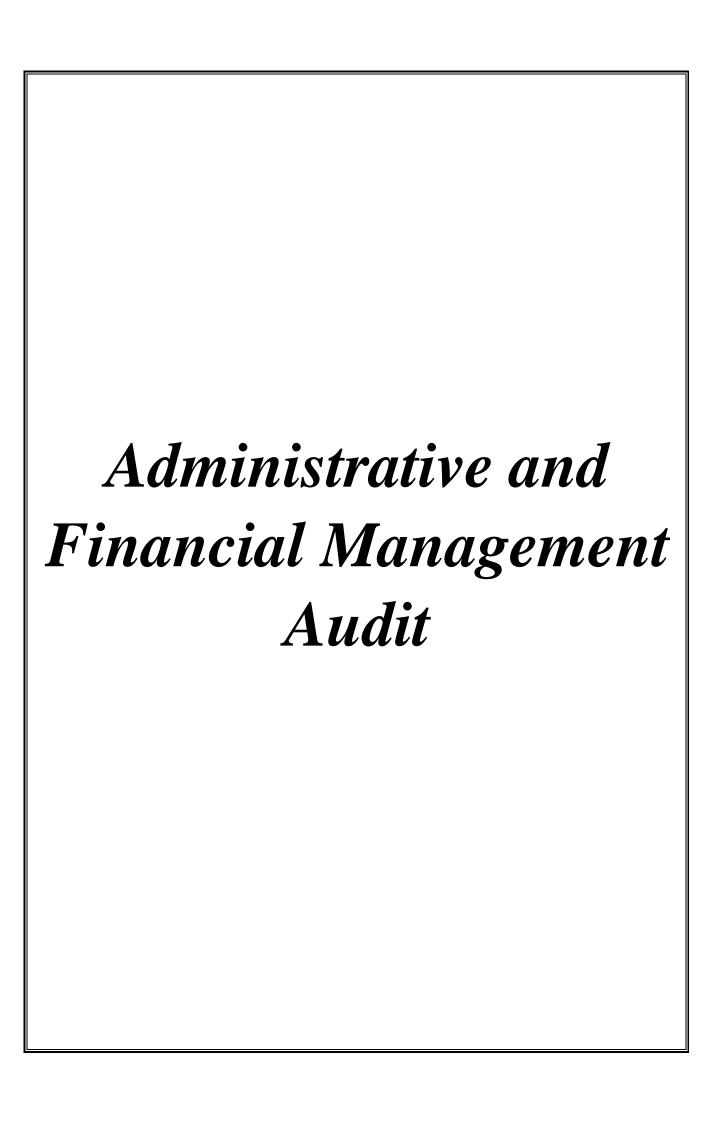
2.1. Evaluation

The evaluation process has been done in a systematic way. There is no undue delay in publication of results. But the result processing is done by engaging an external agency paying a huge sum of over Rs. 65 lakhs every session. It is high time that the whole process is internally done by using in-house software and expertise.

2.2. Feedback Analysis

The online feedback is obtained from students with coverage being over 90% of the students. The feedback on the faculty performance gives a more consistent ranking in the range of over 80% for most of the faculty. Of course, the students are able to discern the relative differences across the faculty. But the lowest ranking has gone below 60% only for a very few faculty. The absolute value of ranking may have been upwardly biased in general for all faculty, almost at the small degree of dispersion. Hence, the relative differences in performance rating (however higher and biased it may be) among the faculty of a particular department would give a fairly objective assessment by the students. Hence, subject to further analysis and corroboration, it would be better to apply these data for implementing a incentivisation scheme of appropriate magnitude/type.

When it comes to the student feedback on the individual courses of a programme, generally there is a consistency among the aggregate index of paper impact. In some programmes (eg. Mass Communication and Journalism, Physics, Biosciences, Industrial Chemistry and Library and Information Science), there is some element of volatility. The range of differences in paper impact of the above mentioned programmes are quite wide in a few cases. This cannot be dismissed as mere perception of the students. (The results of Department/programme specific Paper Impact Response analysis are given in Annexure V reference).



3.0. ADMINISTRATIVE AND FINANCIAL MANAGEMENT AUDIT

The University has a regular pattern of State University organisation structure (The organisational chart is given for reference). The Syndicate and Academic Council, Planning, Monitoring and Evaluation Board and Board of Studies, with mostly nominated members, form the authorities of the University. The exclusion of Chairmen, Boards of Studies from the Academic Council is perhaps a serious contradiction. After all, the Academic Council is the authority mostly to consider academic regulations and curricular issues including approving syllabi.

The administrative structure with the Vice-Chancellor at the helm of affairs, the Registrar, Registrar (Evaluation) and Finance Officer are the officers of the three wings. While the Registrar and Registrar (Evaluation) are appointed by the Government, the Finance Officer is appointed by the Vice-Chancellor (as a stop gap arrangement) since the Government officials are said to be uninclined to take up this position on deputation. As a result in many Universities in the State, the Vice-Chancellor makes up by appointing one of the faculty members as Finance Officer (in-charge). In this University also such a practice is in vogue for over a decade now. This is not a healthy practice.

E-governance needs to be further strengthened. The offices are well-structured and furnished with separate cubicle and a computer for every staff and are well maintained. Office automation and E-governance by provision of software and connectivity and proper sensitisation and training of the staff, the administration can be further toned up and more responsive to stakeholders.

Executive Engineer Re-evaluation Exam billing AR Acc - 2 ACADEMIC COUNCIL SO Finance office Est AR Acc - 1 Accounts VICE-CHANCELLOR Legal Cell Registrar (Evaluation) AR SC/ST Cell IQAC (Non-statutory) Director Authority AR DR Estate Office SYNDICATE AR Gen Director DSW AR Est Registrar Director AR Dev CDC SO/DR AR Admin Director PME AR Acc

CDC – College Development Council IQAC – Internal Quality Assurance Cell DR – Deputy Registrar Acc – Academic

PME – Planning, Monitoring & Evaluation Board DSW – Director of Student Welfare SO – Special Officer

AR - Assistant Registrar

Admin - Administration

Administrative set up

Dev – Development Gen – General

> Est – Establishment Authority – Syndicate/Faculty/BOS

Table: 1 - ORGANISATIONAL STRUCTURE

9

4.0. INTER DEPARTMENTAL SCENARIO

Among all the departments, the largest number of programmes are five in Bio-Sciences followed by Chemistry (3), Yoga (3), among others.

The student strength (both I & II year) is high in the departments of Commerce, Chemistry, Computer Science, Mathematics, Physics, Physical Education and Business Administration. Generally in Humanities and Social Sciences the intake is declining.

There are 641 students under payment (self-financing) quota. In the Departments of Chemistry, Computer Science, Commerce, Physics they top in the list. Almost one third of the total students in the University departments happen to be under self-financing quota.

In the recent years, the gap between the fee structure for self-financing and aided quotas is narrowing also as a result of relative hike in the fee structure for aided students.

Among the PhDs produced (391), 13 departments account for single digit during the five year period.

The research projects amounted to Rs 5527 lakhs from various funding agencies. In this respect, the top six departments happen to be Chemistry, CARER (National Facility), Applied Botany, Zoology, Biosciences and Marine Geology. (Some of the funds are special assistance funds towards equipment's for general development of science departments (eg. PURSE) and not project-linked).

In terms of research publications, particularly in international journals, the Departments of Chemistry and Industrial Chemistry, Biology group, Physics have done well. The Humanities and Social Science group excepting a few, have done less impressively; one of the commonly cited reason being lack of adequate number of journals in some of the disciplines (The above observations are based on the master table vide in this section).

Table: 2 - INTER-DEPARTMENTAL COMPARATIVE SCENARIO

																Fa	買	Faculty of Arts																
į		3		Student strength	Streng.	릗		"	Teaching Staff	<u>#</u> #				, s	8 S	Supporting Staff			Annual Grant		23	Research Scholars				Icader	nic On	Academic Output (2014-17)	014.17				Research Project	rch
in military	85 86 86 86 86 86 86 86 86 86 86 86 86 86	Financing		1 Year	II Year		Sanctioned	2		4	kenul				ş		2.	Cydpress	Consumbles	Library	Ŀ	ž.	2	Publication	M	Book	£ 888	Presentation In Conferences Sentium		Conference Senteurs Worldhops Organized	Off Professed	2		Amount (In Laide)
				N	-	×	400	400	-	< 01 Pm	46	G A F F	A 14	4	114	3 4	0 00						-	N	-	×		N	-	N				
Economics	Economics	34	•	37	-	37	1 1	1 3	m		2 1	1 3	•	-			- 2	2 50,000	2,000	80,000	12	36	94	26	5	30	=	48	0	2	13	'		
English	English	12	2	29	-	24	1 2	2 3	10	-	- 2	1	•	-	-	H :-	- 2	30,000	15,000	80,000	m	34	-	99	•	13	30	74		00	14			
History	History	90	•	11	-	12	1 2	2 4	4	-		-	•	-	1		7	2 20,000		40,000	000	14	•	10	•	•	5	34	•	2	00			
Kannada	Kannada	90	•	15	-	18	1 2	2 3	-	-2	3 1	1 3	•	-	H	÷	H	- 1,00,000		80,000	15	39	•	1		16		85	•	7	7	1		100.00
Mass Communication and Journalism	Mass Communication and Journalism	80		16	-	24	1 2	2 2	-	-	1 5	1 1		-	-	-	1 3	3 2,00,000	10,000	80,000	m	12	2	-	•	•	50	12	'		2			
Political Science	Political Science	14	1	15	1	30	1 1	1 1		-	1 2			-	1	-	- 2	1,00,000		80,000	13	37	•	3	•	2	5	13	•	17	2	2		1955.57
Sociology	Sociology	12	•	19	- 1	27	1 2	2 2	•	2	2 1	1 1	•	1	1 .		- 2	2 20,000	•	40,000	9	21	2	99	•	11	2	76		7	37	•		
Social Work	Social Work	30	•	50	1	20	- :	- :	•	-	2 3		•	-		\dashv	- 2	2 25,000		80,000	13	•	72	72	14	24	=	73		3	•			15.01
Abba	Abbasinations																																	

P->Professor
ASP->Associate Professor
AP->Assistant Professor
GF-> Guest Faculty
AF->Adjunct Professor
FT-> Full Time

PE->Peon
A->Amender
JT->Job Typix
LA->Lab Assistant
OS->Office Staff
PT->Part Time

	Research Project	Amount (in Lakhs)		141.03	327.74			402.51		
	₹ ª	Z d		7	9			∞		
		PhD		19	15			4		
		ences/ iars/ shops ilzed	×	4	6			_		
	14-17)	Conferences/ Seminars/ Workshops Organized	-	1	1			į.		
	out (20	nces/ nces/ ars/ nops	z	13	65			12		
	Academic Output (2014-17)	Presentations in Conferences/ Semhars/ Workshops	1	13	13			1		
	Acade	Books	Z	1	1			1		
		a a	-	(♣)	3			E		
		Publication	Z	7	23			33		
		Publ	-	36	19			25		
	arch	M		9	11			_		
	Research Scholars	Z		11	15			F		
		Library		000,00	000'06	90,000	40,000	40,000	40,000	90,000
	Annual Grant	Consumables		3,00,000	4,00,000	4,00,000	3,00,000	0,00,000,9	10,00,000	5,00,000
T death of School	Ą	Equipment		3,00,000	4,00,000	000,00,6	3,00,000	8,00,000	10,00,000	15,00,000
5		Š.		2	3			_		
	f fing		o s	110	1			- 0		
	Supporting Staff	Cadre	J L T A		1			1		
	s.	3	A	2	2			Т		
		Actual	FF	1	-			4		
		_	5 ≥	2	-			16		
	퇀	Actual	A 4	1	1			r		
Teachi			Service Services	2 1	2 1			- 1		
				ω,						
		Sanctioned	P S P	1 2	1 2			2 1		
	-		N	32 1	36 1	14	15	27 2	5	24
	trengt	II Year	-			_	-	- 2	,	
	Student strength	I Year	Z	31	33	<u>13</u>	61	25	9	22 -
	æ	Ye	ı	•	ä		ē	10	-	3
		Self- Financing		18	20	∞	10	12	8	80
		Course		Botany	Zoology	Biosciences	Biotechnology	Microbiology,	Environmental Science	Food Science and Nutrition
		Department		Applied Botany	Applied Zoology			Bio-Sciences		

P-> Professor

ASP-> Associate Professor

AP-> Assistant Professor

GF-> Guest Faculty

AF-> Adjunct Professor

FT-> Full Time

PT-> Part Time

PE-> Peon
A->Attender
JT-> Job Typist
LA-> Lab Assistant
OS-> Office Staff

			Str	rdent ;	Student strength	£			Teaching Staff	hing	20048			J.	Supporting Staff	orting (ff			Annual Grant		% S.	Research Scholars				Acade	mic Ou	tput (2)	Academic Output (2014-17)			꽃 ~	Research Project
Department	Course	Self. Financing	Ž	lYear	II Year	JE .	Sanctioned	loned		¥	Actual			5	and the second		ž	Fquipment	Consumables	Library	14	E	350	Publication	<u></u>	Banks	Preser Confe Sem Worl	Presentations in Conferences' Sembars' Workshops	Conferences Seminars/ Workshops Organized		PhD Produced	*	Amount (in Lakhs)
			-	×	_	z	4.80.71	A 2 4	д	A S F	44	< <u>ح</u>	다크	¥	B H	s o	o s						-	z	-	Z	-	z	-	z			
	Chemistry	20		51	1	49																											
Chemistry	Applied Chemistry	16		32	1	31	7	2	7	•		- K	4	2	т (г)		- 12	18,00,000	0 25,00,000	000'06	48	23	230	17	т.	j		3	3	æ	27	10	790.42
	Organic Chemistry	91		21	ı	27																											
Biochemistry	Biochemistry	12	,	27	-	30		1	1	1	1	5 1		-	-	-	m.	7,00,000	7,00,000	000'06	2	,	,		1		1		1				1
Computer	Computer Science and	40		45	3	29	-	-	-		-	Г			,					90 00	7	?	£	Ş		.,	2	02	2	7	9	-	51.7
Science	Master of Computer Application	1			1	6	-	7	1		-		1	-	7		,	2,5V0,MVU		20,000						_	ŧ.	e c	07	œ	6	1	
Geography	Geography	10		15	ï	7	1	T T	1		1			-		1	- 2	10,00,000	000,000,000	80,000	4	-	7		1.	-	9	10	ı	1	E		ī

P-> Professor
ASP-> Associate Professor
AP-> Assistant Professor
GF-> Guest Faculty
AF-> Adjunct Professor
FT-> Full Time
PT-> Part Time

No. -> Number N-> National I-> International

PE-> Peon
A->Attender
JT-> Job Typist
LA-> Lab Assistant
OS-> Office Staff

_									
Research Project	Amount (in Lakhs)		E			39.0		13.13	
% _T	.N.		7			-		-	
	PhD Produced		m			4		1	Ξ
(/	Conferences Seminary Workshops Organized	×	2			ю		-	3
2014-1	Confe Sem World Orga	1				10			
tput (fions nees/ ars/ nops	Z	42			6		7	32
Academic Output (2014-17)	Presentations In Conferenced Seminars' Workshops	I	33			23		9	m.
Acat	Books	z	•			ε.			15
	튪	1				1		1	
	Publicati on	Z	•			6		4	-
	Publ	-	i			26		09	16
Research Scholars	F		20			2		2	24
Sch	E		∞			L		9	
	Library		000,00			000*06		000'06	000,000
Annual Grant	Consumables		30,000			25,000		8,00,000	22,000
¥	Rquipment		5,00,000			35,000		5,00,000	000,000,0
	ž.					-		4	2
iii.		0 %				1		1	- 1
Supporting Staff	Cadra	1 V	1		_	1		-	1
Su	ð	A T							_
		다되	r.			(9)		1	1
		F A				2			-
		G F	33			4		3	-
ac	Actual	< 4	7			-		-	-
Teaching Staff		4 x 4				1		1	2
E .		2	71			-			2
	Sanctioned	A S A	- 7			- 7		1 2	4
	Sanc	2				-		-	_
뒾	Il Year	z	17	26	a	1	1	36	7
stren	í i	-	0	T	а	.1	T		T
Student strength	LYear	7.	10	19		1	1	38	10
x		-	•	-	ĸ	,	1	1	
	Self. Financing		16	12		1		13	12
	Course		Electronics	Yogic Science	P.G. Diploma in Yogic Science	Introductory Course in Yogic Science -1	Introductory Course in Yogic Science - II	Industrial Chemistry	Library and Information Science
	Department		Electronics			Consciousnes s and Yogic Science		Industrial	Library and Information Science

P-> Professor
ASP-> Associate Professor
AP-> Assistant Professor
GF-> Guest Faculty
AF-> Adjunct Professor
FT-> Full Time
PT-> Part Time

No. -> Number N-> National I-> International

PE-> Peon
A->Attender
JT-> Job Typist
LA-> Lab Assistant
OS-> Office Staff

							-	-
Research Project	Amount (in		207.04		521.24	3.25	382.9	
× -	No.		9		m	7	20	
	PhD Produced		8		7	2	37	9
	ences nars/ shops	7	2		1	m	2	14
(4-17)	Conferences / Senainars/ Workshops Organized	-					1	•
Academic Output (2014-17)	Presentations In Conferences/ Scrninars/ Workshops	z	83		28	15	114	20
nic Ou	Pres Com	-	∞		œ	4	71	9
Acader	Books	×	13				•	9
	m	-	i.			7	3	•
	Publication	z	51		7	'		9
	Publi	-	23		27	20	299	∞
Research Scholars	E		18	-	5	4	21	∞
Set Re	E		18		7	50	49	9
	Library		000'06	9	000,000	4,34,379	76,000	90,000
Annual Grant	Consumables		90,000		2,00,000	1	20,000	10,000
	Equipment		4,00,000		1,50,000	6886	5,00,000	6,00,000
	9.		2		ĸ	2	4	2
Ĕ.		o s	1				1	
Supporting Staff	Cadre	7 F	, i			-	2 -	-
S	ػ	- V	_		7	_	-	_
		- u	-			- 0	-	
	aff Actual		2		4	-	7	•
	Staff Actual		3		-	-	9	5
gi L	Staff Actual				- 2		3	•
cach	Staff		4		_		6	
Г	Staff Staff		S		5	50	S	m
	Star		3		-	-	4	1
_	Sanctioned		10	-	3 1	56 1	63 3	32 1
trengt	. 2			-			,	
udent s	tudent str		10	9	∞	54	99	31
St	Student st		i			-	1	
	Self- Financing		10	16	10	25	30	12
	Course		Marine Geology	Geo informatics	Materials Science	Mathematic s	Physics	Statistics
	Department		Marine Geology and	Geo	Materials Science	Mathematics	Physics	Statistics
						A-0-17		

P-> Professor ASP-> Associate Professor

AP-> Assistant Professor GF-> Guest Faculty AF-> Adjunct Professor FT-> Full Time PT-> Part Time

No. -> Number N-> National I-> International

PE-> Peon
A->Attender
JT-> Job Typist
LA-> Lab Assistant
OS-> Office Staff

					r		
	Research Project	Amount	Lakhs)	5.00	5		10.00
	Re P	, Š		-	· ·	84	7
		PhD Produ	De De	15	ū		10
		Conferences/ Seminars/ Workshops Organized	×	∞	2	9	m
	(71-	Ser We	-		<u>c</u>		•
	Academic Output (2014-17)	Presentations in Conferences Seminars Workshops	z	91	20	3	22
	mic Out	Presc in Cor Sen Wer	1	85	9	1	52
	Acade	Books	×	-	Ġ		•
		Be	-	-	r.		m
		Publication	z	22	-		0
	8	Public	1	51	9		800
	Research Scholars	7		21	t:	l	73
	Rese	E		13	0		29
	amt	Library		80,000	40,000		80,000
es.	Annual Grant	Coms	bles	r	r		T
Faculty of Commerce	Am	Equipment		1,00,000	t		30,000
of C		°Z		ω.	2		0
llty	ng.		o s	1			•
acn	Supporting Staff	Cadre	I V	E.	I c		m I
Ŧ	S	ల	A JI	1 2	_		-
			A H	1	- (-
			A W	t			1
		Actual	U M	2	7	10	
	ning ff	¥	A P P	_	- 2		2
	Teaching Staff	3	Ы	m			m
		ned	A	2	7		ς
		Sanctioned	4 S a	7	6		7
			Z	57 1	- 61	124	15
	trength	II Year	-	4	Ē	-	1
	Student strength	-	z	58	91	124	29
	20	I Year	1	51	0	-	1
		Self- Financ ing		e e	41	51	14
		Course		Business Administrat ion	MBA (Tourism and Travel Managemen t	M.Com	M.Com (HRD)
		Department		Business Administratio n	MBA (Tourism and Travel Management		Commerce

P-> Professor
ASP-> Associate Professor
AP-> Assistant Professor
GF-> Guest Faculty
AF-> Adjunct Professor
FT-> Full Time
PT-> Part Time

PE-> Peon
A->Attender
JT-> Job Typist
LA-> Lab Assistant
OS-> Office Staff

				_	
	Research Project	Amount (in Lakhs)			
	Res P.	No.		r	т.
		PhD	8		4
		ences/ nars/ shops nized	z		
	(71	Conferences/ Seminars/ Workshops Organized	I	1	
	Academic Output (2014-17)	Presentations in Conferences/ Seminars/ Workshops	N	3	2
	nic Out	Preser Confe Semi	1	- (
	Acade	Books	N	1	r
			I		
		ation	z		3
		Publication	-		∞
	rch	¥			25
	Research Scholars	F			2
		Library		2,00,000	80,000
cation	Annual Grant	Consuma		ī	C
Faculty of Education	Ar	Equipment		2,43,803	2,00,000
ulty		Z c		7	
Fac	Si Si		o s	1	2
	Supporting Staff	2	Ч	-	- 1
	Sul	Cadre	L A	1 - 1	- 1
			파티	ı	i.
			< ¥	-	1
		-	<u>ئ</u>	3	5
	B .	Actual	A S P P	1	r r
	Teaching Staff		P S		
	Ţ	P	A 4	-	
		Sanctioned	V S A	- 1	
		Sar	A	- 1	- 1
	äth	П Уеаг	z	4	43
	stren	п	1		- 1
	Student strength	1 Vcar	×	5	36
	. 550		1	2	E
		Self- Fina ncin	1	20	10
		Course		M.Ed.	MP. Ed.
		Department		Education	Physical Education and M.P. Ed. Sports

P-> Professor

ASP-> Associate Professor

AP-> Assistant Professor

GF-> Guest Faculty

AF-> Adjunct Professor

FT-> Full Time

PT-> Part Time

PE-> Peon
A-> Attender
JT-> Job Typist
LA-> Lab Assistant
OS-> Office Staff

	Research Project	Amount (in Lakhs)		107.24	48.36		i.	1		ř
	2 I	No.		7	4		6	ï		
8		PhD	neen	4	-	ä	ě	ï	,	
		sd bs	S	1	1			-		E.
		Conferences / Seminars/ Workshops Organized	Z	-	-					
	(2)	Se We	Ι		7	1			•	
	Academic Output (2014-17)	Presentations in Conferences/ Seminars/ Workshops	Z	50	30	21	6	9	∞	9
	nic Out	Prese in Con Serr Wor	Ι	12	9	ä	2	∞	•	4
	cader	ks	Z	1	9	1	- 6	1		
	Α.	Books	I	1	1-1	э	- 0		•	10
		Publication	z	10	4	,	ı			9
		Puhli	-	90	31	9	- 1	- 1	- 1	4
	ch Ls	Ħ		15	4	э				
	Research Scholars	Ţ		20	=	1	- 1			T.
r.a		Library		1,00,000	1,00,000		85,477	95,641	1,17,994	1,41,622
Aluva	Annual Grant	Consuma		4,50,000	4,00,000	1	1			•
P.G Centre Chikka Aluvara	An	Kquipment		4,00,000	5,00,000		ts.			ı
tre		z o		4	4	2	7	2	7	7
G	50	1770 P	o s		1	1	1	1		E .
5	Supporting Staff	Actual	T Y		-	1	1.			1
Р.	Supp		L T	7	7	-	-	-	-	-
			- A	-	-	_		-		
	Teaching Staff		A H	-	,	1	- 0		-	1
			C H	- 1	-	ĸ	m	m	4	4
			A P	4	m	3				1
			P S P		-	- 1	- 1		-	
		79	A P	4	0	1			-	
		Sanctioned	A & P	-	0					
		- S	4	-	-		11			
	ngth	П Уеаг	z	12	14	10	14	10	15	51
	it stre	п	-		•	1	6	1	•	
	Student strength	1 Year	×	18	13	15	9	25	17	53
			-			1	- 1	-		r
		Self- Fina ncing		12	10	10	10	10	15	15
		Course		Bio- chemistry	Micro- Biology	History	Kannada	Political Science	Social Work	Commerce
		Department		Bio- chemistry	Micro- Biology	History	Kannada	Political Science	Social Work	Commerce

P-> Professor

ASP-> Associate Professor

AP-> Assistant Professor


GF-> Guest Faculty

AF-> Adjunct Professor

FT-> Full Time

PT-> Part Time

PE-> Peon A-> Attender JT-> Job Typist LA-> Lab Assistant OS-> Office Staff



5.0. ACADEMIC DEPARTMENTS

5.1. FACULTY OF ARTS

5.1.1. Department of Economics

Name of the Department	Economics			
Year of establishment	1980			
Programmes offered	M.A. in Econo	mics, Pl	nD in Eco	nomics
Chairperson	Prof. Arabi U.			
Sanctioned General	36			
Intake for M.A Partially Self -financing	34			
Sanctioned faculty positions	Assistant Professor: 03		ssociate essor: 01	Professor: 01
Present faculty positions	Assistant Professor		ssociate ofessor	Professor
Direct Recruitment	01 01 (Transfer)		-	01
CAS	-		-	02
Guest Lecturers	01			
Adjunct Professor	03			
Supporting staff	02	,		
	PG 1 st year		nternation	
	,		National:37	
No. of students currently on rolls	PG 2 nd year	<u> </u>	nternational: 3	
			nternation	
	PhD		National: 2	
	Equipment: Rs			,
Annual grants (2016-17)	Consumables:			
Timidal grants (2010 17)	Library: Rs.80		<u> </u>	
	Compl	<u> </u>		Ongoing
Major research projects (since 2014)	-			-
Grant received for projects	Compl	eted		Ongoing
(since 2014) (in lakhs)	-			-
	Publications	Internat	ional: 04	
	1 dolloudons	Nationa	1: 26	
Academic output of the department	Books		ional Publ	
(since 2014)	DOORS	Nationa	l Publisher	rs: 30
	Conferences/S		Internati	onal: 11
	Workshops At by faculty	tended	National	1: 48
M.Phil /PhD awarded (2014-2017)	13 (PhD)		•	
PhD in Progress	Full time: 12		Par	t time: 36

Impact factor of publications		No. of Citations: -						
		Range: -						
		Average: -						
		h-index: -	h-index: -					
		i-10 index	i-10 index (range): 0.715 – 6.939					
		SCOPUS	SCOPUS: -					
	2014	2015	2016	2017				
Awards/Fellowship/Mem	bership in							
academic bodies		-	-	_	-			
Consultancy Services		-	-	-	-			
Conference/Seminar/W	International		_	_	_			
orkshops Organised	International	_	-		_			
Since 2014 National		-	01	01	-			
Student cleared UGC/CSIR/NET/ KSET/GATE/Etc.(Year wise)		-	-	KSET - 01	NET- 01 KSET - 03			
Placement percentage (average) (Year wise)		100%	100%	100%	100%			
Co-curricular/Co-scholastic/Extra- curricular activities/Fest/Meets etc.		-	-	-	-			
Activities of Alumni Asso	ociation	-	-	-	-			
Syllabus last revised		2015						
Any other information:-	(Since 2014)							
No. of MOU signed		International: - National: -						
No. of patents Applied/Granted		-						
Technology transfer		-						
Extension Activities:		-						
UGC SAP/FIST/Innovative/etc.		-						

The department of Economics was established in 1980 and has a sanctioned intake of 70 (36 + 34 Self-financing). There are five faculty members working at present in the department. The actual number of students admitted to the course is just 37 in both the years.

Observations:

- The department has an ICSSR funded research projects.
- There is compulsory project work at MA level.
- A GIAN programme was organised recently as also regular student fests.

Recommendations:

- Need to increase ICT infrastructure in the department.
- Need to develop applied economics component.
- Need to increase number of staff positions.

5.1.2. Department of English

Name of the De	English						
Year of establishment		1981					
Programmes offered		M.A. in English, PhD in English					
Chairperson		Prof. Parinitha					
Sanctioned	General	20					
Intake for M.A	Partially Self -financing	12					
Sanctioned faculty positions		Professor: 03 Profes		sociate ssor: 02	Professor:01		
Present faculty p		Assistant Professor	Associate Professor		Professor		
	Direct Recruitment	-			-		
Cuartiaster	CAS	-		-	05		
Guest Lecturers		02					
Adjunct Profess		01					
Supporting staff		02		T -			
		PG 1 st year			rnational: 02 onal: 29		
No. of students	currently on rolls	PG 2 nd year			rnational: 01 onal:24		
		PhD		Inter	International: 02		
		National: 34					
1			Equipment: Rs.30,000/- Consumables: Rs.15,000/-				
Annual grants (2	2016-17)						
		Library: Rs.80,000/-					
Major research p	projects (since 2014)	Compl 01	eted		Ongoing -		
Grant received f		Compl	Completed		Ongoing		
(since 2014) (in	lakhs)	7.28			-		
		Publications			ional: 01		
				National: 56			
Academic outpu	t of the department	Books		International Publishers			
(since 2014)	1				l Publishers:13		
,		Conferences/S		/ Inter	national: 30		
		Workshops Attended		NT a4:	National, 74		
		by faculty National: 74					
	, , , , , , , , , , , , , , , , , , , ,			(M.Phil) & 14 (PhD)			
PhD in Progress		Full time: 03			Part time: 34		
		No. of Citations: -					
		Range: -					
Impact factor of	nublications	Average: -					
mipact factor of	Impact factor of publications		h-index: -				
		i-10 index (range): -					
			SCOPUS: -				

		2014	2015	2016	2017		
Awards/Fellowship/Membership in academic bodies		-	-	-	-		
Consultancy Services		-	-	-	-		
Conference/Seminar/ Workshops Organised	International	01	-	-	-		
Since 2014	National	06	-	01	01		
Student cleared UGC/CSIF KSET/GATE/Etc.(Year wi		-	-	-	-		
Placement percentage (average) (Year wise)		-	-	-	-		
Co-curricular/Co-scholastic/Extra- curricular activities/Fest/Meets etc.		-	-	-	-		
Activities of Alumni Association		-	-	-	-		
Syllabus last revised		2015					
Any other information:- ((Since 2014)						
No. of MOU signed		International:	-	National: -			
No. of patents Applied/Granted		-					
Technology transfer		-					
Extension Activities:		-					
UGC SAP/FIST/Innovative	-						

The department of English was established in 1981 and offers M A and PhD courses. It has a small language laboratory for use by the students of the department. While it has a sanctioned strength of 6, only 5 positions have been filled up. The approved strength is 20 + 12. Students usually find placements as teachers/lecturers in local colleges/schools. There is one UGC MRP running in the department.

Observations:

- Shortage of faculty.
- Lack of power back up facilities (needs replacement). Limited space availability for optional and for research scholars.

Recommendations:

- Department faculty should be more active in organising seminars/workshops.
- Need to emphasize research and publications further.
- Modernization and expansion of language lab facilities.

5.1.3. Department of History

Name of the Department		Department of Studies in History					
Year of establishment		1980					
Programmes offered		M.A. in History, PhD in History					
Chairperson		Prof. Hanuma Nayaka					
Sanctioned	General	36					
Intake for M.A	Partially Self- financing	06					
Sanctioned faculty positions		Assistant Professor: 04	Associate Professor: 02			Professor:01	
Present faculty p		Assistant Professor		Associate Professor		Professor	
	Direct Recruitment	03		01		01	
	CAS	-		-		03	
Guest Lecturers		-					
Adjunct Profess		-					
Supporting staff		1 + 1		T -	r ,	1	
		PG 1 st year		1	Nation		
No. of students	No. of students currently on rolls		D(÷) iid vigor			ernational: - tional: 12	
		1 12613				rnational: - ional: 15+6 = 21	
		Equipment:Rs.20,000/-					
Annual grants (2	2016-17)	Consumables:	_				
		Library: Rs.40,000/-					
Major research	projects (since 2014)	Com	pletec	l		Ongoing	
		-			-		
Grant received f	= =	Completed			Ongoing		
(since 2014) (in	lakns)	-		International: -			
		Publications		National: 10			
				International Publishers:			
_	t of the department	Books		National Publishers: -			
(since 2014)		Conferences/Se	mina				
					шеп	iativiiai. UJ	
		Workshops Attended by faculty		Natio	ational: 34		
M.Phil/PhD awarded (2014-2017)		08					
PhD in Progress		Full time: 08 Part time: 14				art time: 14	
Impact factor of publications		No. of Citations: -					
		Range: -					
		Average: -					
		h-index: -					
		i-10 index (range): -					
		SCOPUS:					

		2014	2015	2016	2017		
Awards/Fellowship/Membership in academic bodies		05	05	05	Best Teacher Award		
Consultancy Services		-	-	-	-		
Conference/Seminar/ Workshops Organised	International	-	-	-	-		
Since 2014	National	-	01	01	-		
Student cleared UGC/CSI KSET/GATE/Etc.(Year v		01	02	02	-		
Placement percentage (average) (Year wise)		40%	30%	30%	40%		
Co-curricular/Co-scholastic/Extra- curricular activities/Fest/Meets etc.		-	-	-	-		
Activities of Alumni Association		-	-	-	-		
Syllabus last revised		2016					
Any other information:	(Since 2014)						
No. of MOU signed		Int	National				
No. of patents Applied/Granted		-					
Technology transfer		-					
Extension Activities:		-					
UGC SAP/FIST/Innovative/etc.		-					

The department of History was established in 1981 and offers M A and PhD programmes with an emphasis on Modern History. While there are seven sanctioned positions (4 + 2 + 1), recruitment for one lecturer position is still pending. While the sanctioned intake is 42 (36 + 6 Self-financing), the actual number of students admitted is low and stands at about 25.

Observations:

- Project work for IV semester students.
- Declining number of students on rolls.

Recommendations:

- Need to organise seminars/workshops.
- Need to emphasize research and publication further.
- Increase practical academic & research oriented field work for students.

5.1.4. Department of Kannada

Name of the Depar	SVP Institute of Kannada Studies						
Year of establishment		1968					
Programmes offered		M.A. in Kannada, PhD in Kannada					
Chairperson		Prof. Somanna					
Sanctioned Intake	General	36					
for M.A	Partially Self- financing	06					
Sanctioned faculty positions		Assistant Professor: 03	Asso Profess		Professor: 01		
Present faculty pos		Assistant Professor	Asso Profe		Professor		
	Direct Recruitment	03 02		2	01		
	CAS	-	-	-	-		
Guest Lecturers (20	<u> </u>	01					
Adjunct Professor(<u> </u>	03					
Supporting staff(20	017-8)	-					
		PG 1 st year		Interna Nation	ational: - nal: 15		
No. of students cur	rently on rolls	PG 2 nd year		Interna Nation	ational: - nal: 18		
		PhD		Interna	nternational: - National: 54		
		Equipment: Rs.1,00,000/-					
Annual grants (201	6-17)	Consumables: Rs					
2 2 2 2 2 2 2 2 2 2 2 2 2 2 2 2 2 2 2 2	0 11)	Library grant: R)/-			
		Comple			Ongoing		
Major research pro	jects (since 2014)	-			01		
Grant received for projects		Completed		Ongoing			
(since 2014) (in lakhs)		-			100.00		
		Publications	Inter	International: -			
		r uoncauons	Natio	National: 01			
A and amin anterest -	f the department	Doolse	Inter	International Publishers: -			
Academic output o (since 2014)	i me deparment	Books	Natio	ional Publishers: 16			
(SINCE 2014)		Conferences/Se	minar/	International: -			
		Workshops Attended					
		by faculty		Nation	al: 85		
M.Phil/PhD awarded (2014-2017)		07					
PhD in Progress	Full time: 15 Part time: 39						
6		No. of Citations: -					
		Range: -					
		Average: -					
Impact factor of publications		h-index: -					
		i-10 index (range): -					
			SCOPUS: -				
	scorus						

		2014	2015	2016	2017		
Awards/Fellowship/Membership in academic bodies		06	06	06	06		
Consultancy Services		-	-	-	-		
Conference/Seminar/ Workshops Organised	International	-	1	-	-		
Since 2014	National	02	01	02	02		
Student cleared UGC/CSIR/ KSET/GATE/Etc.(Year wise		-	-	-	-		
Placement percentage (average) (Year wise)		-	-	-	-		
Co-curricular/Co-scholastic/Extra-curricular activities/Fest/Meets etc.		-	1	1	-		
Activities of Alumni Association		-	01	01	-		
Syllabus last revised		2016-17					
Any other information:- (S	Since 2014)						
No. of MOU signed		International: -		National: -			
No. of patents Applied/Granted		-					
Technology transfer		-					
Extension Activities:		-					
UGC SAP/FIST/Innovative/etc.		UGC SAP					

The department of Kannada is one of the earliest departments to be started in the PG Centre established by Mysore University, during 1968. It offers M A and PhD courses and has an intake of about 42 (36 + 6 Self-financing). There are however not as many takers for the course. All the 6 faculty positions (3 + 2 + 1) are filled up. The department has several chairs and a museum under it. It organizes seminars every year or various aspects of Kannada literature, language and folklore.

Observations:

- Has received grants from the state government to encourage work on Kannada as a classical language.
- Has a spacious separate building allotted to it.
- Several extension activities undertaken as part of chairs attached to the departments.

Recommendations:

- Need to preserve manuscripts collected in a digital archive.
- Need to emphasize research programme in the department.

5.1.5. Department of Mass Communication and Journalism

Name of the Depar	Mass Communication And Journalism						
Year of establishme	ent	1988					
Programmes offere	d	M.A. in Mass Communication & Journalism, PhD in Mass Communication & Journalism					
Chairperson		Prof. Waheeda	Sultana				
Sanctioned Intake	General	16					
for M.A	Partially Self -financing	08					
Sanctioned faculty	positions	Assistant Professor: 02	Assoc Profess		Professor:01		
Present faculty pos	itions	Assistant Professor	Assoc Profe		Professor		
	Direct Recruitment	01	-		_		
	CAS	-	-		01		
Guest Lecturers		05					
Adjunct Professor		01					
Supporting staff		03					
Supporting starr		PG 1 st year		Interna Nation	ational: 0		
No. of students cur	rently on rolls	PG 2 nd year		Interna	ational: 01		
Two. of students currently on rons		PhD			ional: 24 ernational: 01		
		National: 14					
			Equipment: Rs.2,00,000/- Consumables: Rs.10,000/-				
Annual grants (201	6-17)			0/-			
		Library: Rs.80,000/-					
Major research pro	jects (since 2014)	Completed		Ongoing			
C		- C 1 . 1		- Ongoing			
Grant received for		Compl	etea	d Ongoing			
(since 2014) (in lak	ans)	-					
		Publications		International: 02			
			N	National: 01			
A andomia autmut a	f the denoutment	5 1	In	ternatio	nal Publishers: -		
Academic output o	i me department	Books	N	ational l	Publishers: -		
(since 2014)		Conferences/So	eminar/	Interne	ntional: 05		
		Workshops At		Interna			
		by faculty	ichaca	Nation	al: 12		
M DI 11/DI D	1 (2014 2017)						
M.Phil/PhD awarde	ea (2014-2017)	05 Full time: 03		1	12		
PhD in Progress	PhD in Progress			P	art time: 12		
		No. of Citation	ıs: -				
		Range: -					
		Average: -					
Impact factor of publications		h-index: -					
	i-10 index (ran	ge): -					
		SCOPUS: -					

		2014	2015	2016	2017		
Awards/Fellowship/Member	rship in						
academic bodies		_	-	-	_		
Consultancy Services		-	-	-	-		
Conference/Seminar/	International	-	-	-	-		
Workshops Organised	NT d' 1	0.1	0.1	0.1			
Since 2014	National	01	01	01	-		
Student cleared UGC/CSIR/	NET/	01	02				
KSET/GATE/Etc.(Year wis	e)	01	02	1	_		
Placement percentage (avera	age)	100%	100%	100%	75%		
(Year wise)		10070	10070	10070	7.570		
Co-curricular/Co-scholastic/	Extra-curricular						
activities/Fest/Meets etc.		_	_	_	_		
Activities of Alumni Associ	ation	-	-	-	-		
Syllabus last revised		2016 - 17					
Any other information:- (S	Since 2014)						
No. of MOU signed		Internatio	nal: -	Nation	al: -		
No. of patents Applied/Granted		-		•			
Technology transfer		-					
Extension Activities:		-					
UGC SAP/FIST/Innovative/	etc.	-					

The department of Mass Communication and Journalism was established in 1988. There is practical oriented work for students, with a news broadsheet "Campus Courier" and a video news magazine "MCJ Round up", besides a monthly printed practice journal for hands-on experience. It has an intake of 24 (16 + 8 Self-financing). Only one faculty member is on the rolls but has been posted elsewhere.

Observations:

- Acute shortages of permanent faculty.
- Absence of any kind of research projects, though it has a computer lab and a TV studio.
- Has organised a GIAN workshop and has an active alumni association.

- Need to urgently recruit both academic and technical staff.
- Need to develop research projects.
- Shifting of studio to department premises in the Humanities Block.

5.1.6. Department of Political Science

Name of the Department		Political Science					
Year of establish	nment	1981					
Programmes off	Programmes offered		M.A. in Political Science, PhD in Political Science				
Chairperson		Prof. Jayara	j Amin				
Sanctioned	General	36					
Intake for M.A	Partially Self financing	14					
Sanctioned facu	lty positions	Assistant Professor: 01		sociate ssor: 0	Professor:01		
Present faculty 1	positions	Assistant Professor		sociate ofessor	Professor		
	Direct Recruitment	01		-	-		
	CAS	-		01	03		
Guest Lecturers		02					
Adjunct Profess	or	-					
Supporting staff	•	02					
		D(1 18t vices			ational: 1 nal: 15		
No. of students	currently on rolls	D(+ 7) III VA2r			ational: 0 nal: 30		
		PhD			ational: 0		
		National: 48 Equipment: Rs.1,00,000/-					
Annual grants (2	2016-17)	Consumables: Rs. Nil					
		Library: Rs.80,000/-					
		Com	pleted		Ongoing		
Major research projects (since 2014) (Teaching and Research)		Erasmus Mundus Action 2, sponsored by European Commission (Exchange Programme entitled Interdisciplinary Bridges in Indo-European Studies) 2012-2016		ropean hange tled ridges	Jean Monnet Module Module funded by European Commission (Sept 2017- Aug 2020)		
			pleted		Ongoing		
Grant received for projects (since 2014) (in lakhs)		EURO 2699275 (approx. Rs 19,43,47,800) for all participating universities		or all	Jean Monnet Module Europ. 11289.60 (70% of the project i. e, Rs. 813950 after exchange) out of EUR16128 (Approx Rs. 1209600 @ 75/Euro)		

		Publication	Publications		International: - National: 03		
Academic output of th (since 2014)	e Department	Books		International Publishers: National Publishers: 02			
(51166 2011)			es/Seminar/	International: 05			
		_	s Attended by	National: 13			
M Dhil/DhD avvanded (2014 2017)	faculty 02		T (delonar, 15			
M.Phil/PhD awarded (2014-2017)		1.2	D 4: /	27		
PhD in Progress		Full time: No. of Cita		Part time:	37		
		Range: -	itions				
		Average: -					
Impact factor of public	cations	h-index: -					
		i-10 index					
		SCOPUS:		T			
		2014	2015	2016	2017		
Awards/Fellowship/M academic bodies	embership in	-	-	-	-		
Consultancy Services	Г	-	-	-	-		
Conference/Seminar/ Workshops	International	-	-	-	-		
Organised Since 2014	National	17	-	-	-		
Student cleared UGC/ KSET/GATE/Etc.(Year		-	-	-	-		
Placement percentage (Year wise)		-	-	-	-		
Co-curricular/Co-scho curricular activities/Fe		-	-	-	-		
Activities of Alumni A	Association	-	-	-	-		
Syllabus last revised		-	-	-	-		
Any other information	on:- (Since 2014)						
No. of MOU signed	 Hochs Applie Leider Nether Reutli University 	s University, E chule Bremen ed Sciences, Go n University, T	University of ermany he y, Germany	National:			
No. of patents Applied	l/Granted	-			<u> </u>		
Technology transfer		-					
Extension Activities:		1-					
UGC SAP/FIST/Innov	vative/etc.	-					

The department of Political Science was established in 1981. It has a sanctioned intake of 50 (36 + 14 Self-financing). There are only four sanctioned faculty positions and one member is on deputation from a Constituent College. The department has some research exchange with European Universities through the Erasmus Mundus Project of the European Commission. It also has a Nehru Study Centre and has organised several lectures with visiting faculty.

Observations:

- Very low faculty strength.
- Department has several MOUs with European Universities.
- The student strength has been falling over the years.

- Need to increase faculty strength.
- Need to emphasize student recruitment.
- Need to tap alumni resources and digitalize in light of MOUs with European Universities.

5.1.7. Department of Sociology

Name of the Department			Sociology					
Year of establish	ıme	ent	1981					
Programmes offe	erec	d	M.A. in Sociology, PhD in Sociology					
Chairperson			Dr. Vinay Rajatl	n D				
Sanctioned	Ge	eneral	16					
Intake for M.A	Pa	rtially Self -financing	12					
Sanctioned facul	ty j	positions	Assistant Professor: 02	Associ Professo		Professor: 01		
Present faculty p	osi	tions	Assistant Professor	Associ Profess		Professor		
		Direct Recruitment	02	02		-		
		CAS	-	-		-		
Guest Lecturers			01					
Adjunct Professo			01					
Supporting staff			02					
			PG 1 st year			rnational: - onal:19		
No. of students of	curr	rently on rolls	PG 2 nd year		International: - National: 27			
			PhD -			International: - National:-		
			Equipment: Rs.20,000/-					
Annual grants (2	2010	6-17)	Consumables: Rs					
		,	Library: Rs.40,000/-					
3.6 · 1		. (Comple			Ongoing		
Major research p	oroj	ects (since 2014)	-		-			
Grant received for	-		Completed		Ongoing			
(since 2014) (in	lak	hs)	-					
			Publications			onal: 02		
					National: 66 International Publishers:			
Academic outpu	t of	the department	Books			Publishers: 11		
(since 2014)			Conferences/			onal: 05		
			Seminar/Worksh	nops —				
			Attended by fact	ulty Na	tional	: 76		
M.Phil /PhD awa	ard	ed (2014-2017)	17& 37					
PhD in Progress			Full time: 06			Part time: 21		
			No. of Citations	: -				
			Range: -					
Impact factor of publications		Average: -						
		h-index: -						
			i-10 index (range	e): -				
			SCOPUS: -					

		2014	2015	2016	2017		
Awards/Fellowship/Membership in academic bodies		03	03	03	03		
Consultancy Services		-	-	-	-		
Conference/Seminar/ Workshops Organised	International	-	-	-	-		
Since 2014	National	05	-	01	01		
Student cleared UGC/CSIR/ KSET/GATE/Etc.(Year wis		-	-	Net - 01 KSet - 03	-		
Placement percentage (average) (Year wise)		-	-	-	-		
Co-curricular/Co-scholastic/curricular activities/Fest/Me		03	-	-	-		
Activities of Alumni Associ	ation	01	01	01	01		
Syllabus last revised		2016					
Any other information: - (S	Since 2014)						
No. of MOU signed		International: National:					
No. of patents Applied/Granted		-					
Technology transfer	-						
Extension Activities:		-					
UGC SAP/FIST/Innovative/	etc.	-					

The department of Sociology was established on 1981 and offers MA and PhD courses, with an intake of 28 (16 + 12 Self-financing). There are two Assistant Professors and 2 Associate Professors (but one is posted elsewhere) and the Professor position is vacant. There is compulsory project work at the MA level.

Observations:

- Shortage of faculty.
- Declining number of students.
- Absence of research projects taken up by staff members.

- Need to emphasize research and publications.
- Need to appoint faculty.
- Need to make efforts to obtain funding.

5.1.8. Department of Social Work

Name of the Department		Social Work					
Year of establish	nent	2003/Department Status Granted in 2016					
Programmes offer	red	M.A. in Social Work, PhD. in Social Work					
Chairperson		Dr. P. G. Aquina	ıs				
Sanctioned	General	33					
Intake for MSW	Partially Self -financing	30					
Sanctioned facult	y positions	Assistant Professor: 02		ociate sor: 01	Professor: 0		
Present faculty po	ositions	Assistant Professor		essor	Professor		
	Direct Recruitment	02	0)1	-		
	CAS	-		-	-		
Guest Lecturers		03					
Adjunct Professor	r	-					
Supporting staff		02	-				
		PG 1 st year	-	Internat Nationa			
No. of students cu	urrently on rolls	PG 2 nd year	-	Internat Nationa			
		PhD Intern			rnational: 01 onal: 12		
		Equipment: Rs.25,000/-					
Annual grants (20)16-17)	Consumables: R					
	,	Library: Rs.80,0	00/-				
		Completed			Ongoing		
Major research pr	rojects (since 2014)	01		2			
Grant received fo	r projects	Complet	ed	Ongoing			
(since 2014) (in la	1 0	01.00		15.00			
		International: 72			2		
		Publications	National: 72				
A 1	C.1 1				ublishers: 14		
_	of the department	Books		al Publis			
(since 2014)		Conferences/Ser					
		Workshops Atte		Internat	ional: 11		
		by faculty		Nationa	1: 73		
M.Phil/PhD awar	ded (2014-2017)	NIL	I				
PhD in Progress		Full time: 13			Part time: -		
- C		No. of Citations:	_				
		Range: -					
		Average: -					
Impact factor of p	oublications	h-index: -					
			5)				
		i-10 index (range): -					
			SCOPUS: -				

		2014	2015	2016	2017	
Awards/Fellowship/Member	rship in					
academic bodies		-	-	-	-	
Consultancy Services		-	-	-	-	
Conference/Seminar/	International	-	_	-	_	
Workshops Organised	memanona				-	
Since 2014	National	01	01	-	01	
Student cleared UGC/CSIR/	NET/					
KSET/GATE/Etc.(Year wis	e)	-	-	-	-	
Placement percentage (average)						
(Year wise)		_	-	_	-	
Co-curricular/Co-scholastic	Extra-curricular	02	02	02	02	
activities/Fest/Meets etc.		02	02	02	02	
Activities of Alumni Associ	ation	-	-	-	-	
Syllabus last revised		2016			·	
Any other information:- (S	Since 2014)					
No. of MOU signed		Internation	onal: -	N	ational: -	
No. of patents Applied/Granted		-		'		
Technology transfer		-				
Extension Activities:		Community Extension Activity-30				
UGC SAP/FIST/Innovative/	etc.	-				

While the MSW course was started in 2003 under the department of sociology, it was granted the status of a department in 2016. It offers M A and PhD programmes and has an intake of 63 (33 + 30 Self-financing). There are two permanent assistant professors and one associate professor. The department has one ongoing major research project and has a compulsory project at the master's level. It is yet to produce any PhDs, but two scholars have submitted their thesis.

Observations:

- The faculty strength needs to be expanded.
- Several opportunities for field work and individual projects given to students.
- Decreasing number of students in the main campus as there are many private institutions in the locality/university area.

- Need to increase student strength.
- Need to provide students with skill orientation.

5.2. FACULTY OF SCIENCE

5.2.1. Department of Applied Botany

Name of the Department		Applied Botany				
Year of establishm	ent	1988				
Programmes offere	ed	M. Sc. in Botany, PhD in Applied Botany				
Chairperson		Prof. Krishnakumar G.				
Sanctioned intake	General	17				
for M. Sc.	Partially Self-financing	18				
Sanctioned faculty	positions	Assistant Professor: 04		ociate ssor: 02	Professor: 01	
Present faculty pos	itions	Assistant Professor		ociate fessor	Professor	
Direct Recruitment		01	(01	01	
	CAS	-		-	01	
Guest Lecturers		02				
Adjunct Professor		01				
Supporting Staff		02	1			
		PG 1 st year	Interna	tional: -		
		J	National: 31			
		DC and	International: -			
No. of students cur	rently on rolls	PG 2 nd year	National: 32			
		PhD Interna Nation		national: -		
				al: 17		
		Equipments: Rs.3,00,000				
Annual grants (201	6-17)	Consumables: Rs.3,00,000				
		Library: Rs.90,000				
Major research pro	iects (since 2014)	Completed	i	Ongoing		
Trugor resourer pro	Jeess (Simos 2 011)	05		02		
Grant received for	1 0	Completed	1	Ongoing		
(since 2014) (in lak	ths)	107.31			33.72	
		Publications			ional: 36	
		1 doncations		Nationa		
				Internat		
Academic output o	f the department	Books		Publish		
(since 2014)				Nationa	l Publishers: 01	
		Conference/Seminar/ Workshops Attended		Internat	ional: 13	
				National: 13		
M.Phil/PhD award	ed (2014-2017)	19 (PhD)				

PhD in Progress	Full time: 11 Part time: 06					
		No. of Citations: -				
	Range: 4.43					
Impact factor of publications		Average: 2.2				
		h-index: -				
		i-10 index (ra	nge): -			
		SCOPUS: -				
		2014	2015	2016	2017	
Awards/Fellowship/Membe	rship of					
academic bodies		-	-	_	-	
Consultancy Services		-	-	-	-	
Conference/Seminar/	International	-	-	-	-	
Workshops/Organised since 2014	National	0	02	01	01	
Students cleared UGC/CSIF	R/NET/	G . === 0.1	NET 01	GI ETT 0.4	NET 03	
KSET/GATE/ Etc. (Year w	ise)	GATE 01	SLET 01	SLET 04	GATE 02	
Placement percentage (aver-	age)					
(Year wise)		-	-	_	-	
Co-curricular/Co-scholastic	/ Extra-	_	_	_	_	
curricular activities/Fest/Me	eets etc.	-	_	_	-	
Activities of Alumni Associ	ation	-	-	-	-	
Syllabus last revised		2016				
Any other information: - (s	since 2014)					
No. of MOU signed		International:	-	National: -		
No. of patents Applied/Granted		-				
Technology transfer		-				
Extension Activities:		-				
UGC SAP/FIST/Innovative	/ etc.	-				

Observations:

• Current regular faculty strength is 04 with 02 Professors, 01 Associate Professor and 01 Assistant Professor, Guest faculty 02 SLET qualified, Adjunct Professor 01, posts of 01 Associate Professor and 03 Assistant Professor are vacant. There is one candidate holding UGC Women Scientist Post-Doctoral Fellowship Limited choice in core papers; project work component in 4th semester, performance of the students in NET, SLET, GATE has been satisfactory with total number of candidates qualified being 16. The department has collaborative research project with Argentina. PhDs in the department 17. Department has 2 botanical gardens and one Arboretum. One striking feature is a pending application

- for a patent. Identification of a new species of aquatic plant and rediscovery of endemic plant of Western Ghats, 8 distinguished alumni.
- A major weakness is inadequacy of faculty that has made the department ineligible to apply for grants from central agencies. However, the department is recognized as centre with potential for excellence by Karnataka State Council for Science and Technology for biodiversity wishes to expand the research activities on bio prospecting and related areas.

- University can increase annual grants for purchasing equipments and chemicals, as the department appears progressive and can do better if facilitated well.
- University should provide some technical staff (Men preferably) for field and extension work of the department.

5.2.2. Department of Applied Zoology

Department Nam	Applied Zoology						
Year of establish	ment	1994					
Programmes offe	Programmes offered		M. Sc. in Zoology, Ph.D in Applied Zoology				
Chairperson		Prof. K. Bhasker	Shenoy				
Sanctioned intak	e General	16					
for M. Sc.	Partially Self-financing	20					
Sanctioned facul	ty positions	Assistant Professor: 04	Asso Profess	sor: 02	Professor: 01		
Present faculty p		Assistant Professor	Asso Profe		Professor		
	Direct Recruitment	01	-		-		
Cuart I	CAS	- 01	0	1	02		
Guest Lecturers		01					
Adjunct Professor Supporting staff	<u>)1</u>	03					
Supporting starr		03		Interna	tional: _		
		PG 1 year		International: - National: 33			
No. of students c	urrently on rolls	PG 2 nd year		International: -			
	,	- J		National: 36 International: -			
		PhD		National: 15			
		Equipment: Rs.4	,00,000				
Annual grants (2	016-17)	Consumables: Rs.4,00,000					
		Library: Rs.90,000					
Major research p	rojects (since 2014)	Complete	d	Ongoing			
		01			05		
Grant received for	or projects	Complete	d	Ongoing			
(since 2014) (in 1		26.84		300.90			
		Dublications		International: 19			
		Publications		Nationa	al: 23		
Academic output	t of the department	Books			tional: -		
(since 2014)				Nationa			
		Conference/Sem			tional: 13		
		Workshops Atte	nded	Nationa	al: 65		
	rded (2014-2017)	15 (PhD)		- ·	1.1		
Ph.D. in Progres	SS	Full time: 15		Part tin	ne: II		
		No. of Citations:					
		Range: 1.2 - 27	.9				
Impact factor of	nublications	Average: 6.99					
impact factor of	paoneunons	h-index: 4-10					
		i-10 index (range	e): 2-10				
		SCOPUS: -					

		2014	2015	2016	2017		
Awards/Fellowship/Member bodies	rship of academic	-	-	-	-		
Consultancy Services		-	1	-	-		
Conference/Seminar/ Workshops/Organised	International	-			1		
since 2014	National	2	2	3	2		
Students cleared UGC/CSIF KSET/GATE/ Etc. (Year w		GATE-2 KSET-7 NET-5	KSET-6	NET-1 KSET-5	NET-1 GATE-2		
UGC NET/KSET/Etc.		KSET-7 NET-5	KSET-6	NET-1 KSET-5	NET-1		
Placement percentage (aver-	age) (Year wise)	90%	94%	95%	93%		
Co-curricular/Co-scholastic activities/Fest/Meets etc.	/ Extra-curricular	-	-	-	-		
Activities of Alumni Associ	ation	-	-	-	-		
Syllabus last revised		2016-2017					
Any other information:- (since 2014)		-					
No. of MOU signed		International: - National: -					
No. of patents Applied/Granted		-					
Technology transfer		<u> - </u>					
1) Deparinding farme 2) Facultinvol (PBR 3) Stude Scien Biolo 4) Nature depart Abhar Nove 5) Mang depart data			ous cow broken on 28 th November 2017. In a Yojana – nent was in son 28 th November 2017.	vember 201 ts of the D le Biodiver articipated elebration organizati service at Assaigo under thi nvolved in villages ad	blic and local 4 epartment are rsity Register in National at Pilikula on of the old age home		
UGC SAP/FIST/Innovative	/etc.	UGC-SAP	Phase-II -	Rs. 1.05 cr	rores		

Observations:

The Department has 02 Professor, 01 Associate Professor and 01 Assistant Professor, Guest faculty 02 one with PhD and SLET qualification and other with fresh M.Sc, Adjunct Professors 01. There is one candidate holding prestigious Ramalingaswamy fellowship. Posts of one professor and that of 2 Associate Professors are vacant. The department is linked with 4 institutions as research centers. Was able to obtain major research grants from UGC-SAP (Level 2) and other three major research funds from DST, DBT and BRNS. Nearly 4 major projects have been completed and has 3 ongoing projects. Major equipments are available for research. 2 MOU signed, 6 collaborative research programmes, 1 inter-departmental programme, 1 collaborative programme with Cambridge University, UK is in the offing. Nearly 8 conferences/workshops were conducted during the period under report; good extension programmes being undertaken. The department is also recognized for summer fellowship programmes by Indian Academy of Sciences. The department has a museum with a good shell collection.

The noteworthy features are - students participating in summer fellowships sponsored by the Indian Academy of Sciences. Nearly 20 students are GATE/SLET/NET qualified. It is gratifying to note that the placement is above 90%, a large number of Alumni have distinguished themselves in teaching and research both at the National and International level.

- One of the pressing problems of the department is acute shortage of space for laboratory and lecture halls.
- The department may be encouraged to start Course in Radiation Biology, subject to getting adequate support from the University.

5.2.3. Department of Biosciences

Name of the Department			Biosciences					
Year of establishment			1969					
Programmes offered			M. Sc. and Ph.D in Biosciences M. Sc. and Ph.D in Biotechnology M.Sc. in Microbiology M.Sc. and Ph.D in Environmental Science M.Sc. in Food Science and Nutrition					
Chairperson		Biosciences		Dr. Tharavathy N Or. Prashantha Na		wards)		
Co-ordinator	r	Biotechnolog	V	Prof. Monika Sada		· · · · · · · · · · · · · · · · · · ·		
Co-ordinator		Microbiology	•	Prof. Chandrakala	Shenoy K			
Co-ordinator	r	Environment		Dr. Tharavathy N (•			
Co-ordinato	r		and Nutrition	Prof. Chandrakala	Shenoy K			
			General	16				
	В	iosciences	Partially Self- financing	08				
			General	16 + Extract 10				
	В	iotechnology	Partially Self- financing	10				
Sanctioned			General	16				
intake for M. Sc.	M	licrobiology	Partially Self- financing	12				
	E	nvironmental	General	16				
		cience	Partially Self- financing	08				
	Б.	ood Science	General	16				
		nd Nutrition	Partially Self- financing	08				
Sanctioned f	acı	ılty positions		Assistant Professor: 03	Associate Professor: 01	Professor: 02		
Present facu	lty	positions		Assistant Professor	Associate Professor	Professor		
		Direct Recrui	itment	-	-	-		
		CAS			01	04		
Guest Lecturers			M. Sc. in Biosciences - 02 M. Sc. in Biotechnology - 04 M.Sc. in Microbiology - 04 M.Sc. in Environmental Science -04 M.Sc. in Food Science and Nutrition – 06 Total 20					
Adjunct Pro	Adjunct Professor			Biosciences - 03 Microbiology – 02 Total – 05				
Supporting Staff			Peon – 01 Attender – 04 Store Keeper – 01					

		PG 1 st year	Interna	tional: -	
	Biosciences	TOT year	Nation	al: 13	
		PG 2 nd year	Interna	tional: -	
	Diosciences	PG 2 year	Nation	al: 14	
		DI-D	Interna	ntional: 04	
		PhD	Nation	al: 06	
		DC 1st	Interna	tional: -	
		PG 1 st year		al: 19	
	D' 1 1	DC and		tional: -	
	Biotechnology	PG 2 nd year	Nation	al: 15	
		D1 D	Interna	tional: -	
		PhD	Nation	al: 03	
				utional: -	
		PG 1 st year		al: 25	
No. of students		1	1	tional: -	
currently on rolls	Microbiology	PG 2 nd year		al: 27	
currently on tons				tional: -	
		PhD			
			Nation		
		PG 1 st year		ational: 01	
	Environmental Science	,	Nation		
		PG 2 nd year		tional: -	
		- J	National: 05		
		PhD	International: -		
	Food Science and Nutrition		National: -		
		PG 1 st year	International: - National: 22		
		1 0 1 Juli			
		PG 2 nd year		ational: -	
		102 year	Nation		
		PhD		tional: -	
		1 112	Nation		
				In Rupees	
	Biosciences	Equipments		9,00,000/-	
	Biosciences	Consumables		4,00,000/-	
		Library	90,000/-		
		Equipments		3,00,000/-	
	Biotechnology	Consumables	3,00,000/-		
		Library		40,000/-	
Annual grants (2016-		Equipments		8,00,000/-	
17)	Microbiology	Consumables		6,00,000/-	
		Library		40,000/-	
	Envisonmental	Equipments	10,00,000/		
	Environmental	Consumables	10,00,000/-		
	Science	Library		40,000/-	
	Food Coismas and	Equipments		15,00,000/-	
	Food Science and	Consumables		5,00,000/-	
	Nutrition	Library		90,000/-	
	Complete	d	Ongoing		
Major research projects (Major research projects (since 2014)			07	

	Completed			Ongoing			
Grant received for projects (since 2014) (in lakhs)	DBT-17,84,300.00 UGC: 11,73,000.00 DST-SERB: 40,60,000/- BRNS-DAE: 13.57 Indo-Thai Project (DST): 12.0 lakh Total: 1,36,34,300/-		DBT: 50.00 lakh BRNS: 22,40,400/- DST-SERB: 29,13,240/- DST-SERB: 26,75,000/- UGC: 6,00,000/- DST –SERB; 5.5 DBT: 56,43,200/- Total: 1,96,21,840/-				
	Publications	s	Journa	ational + Na als = 172 Chapters - 0			
Academic output of the De	epartment	Books	L		ational Publ		
(since 2014)		Conference			nal Publishe Internation		
		Workshops			National: 6		
		by faculty	1 10001	1000	National: 60 Special Lectures: 28		
M.Phil/PhD awarded (2014	4-2017)	Ph.D - 15					
PhD in Progress		Full time: 32 Part time: 08					
		No. of Citations: 780 (since 2013)					
		Range: 0.4 – 15.7 (since 2013)					
Impact factor of publicatio	ons	Average: 4.6 2 (since 2013)					
		h-index: 22 (since 2013)					
		i-10 index (range): 18 (since 2013) SCOPUS: 9					
		2014 2015 2016 2017					
Awards and Recognitions		04		-	01	-	
Consultancy Services		-		-	Ī	-	
Conference/Seminar/	International	01		-	-	-	
Workshops/Organised since 2014	National	02	(01	01	02	
Students cleared UGC/CSI KSET/GATE/ Etc. (Year v	NET -01 SLET-04	SLE	ET-01	GATE- 01 DBT- JRF - 01 KSET - 03 DBT- BITP-04	GATE-01. DBT- BITP-01 KSET -01		
Placement percentage (ave (Year wise)	erage)	-		-	50%	50%	
Co-curricular/Co-scholasti activities/Fest/Meets etc.	c/ Extra-curricular	-	()1	03	03	

Activities of Alumni Association	-	-	-	-	
Syllabus last revised	2016 Revised the syllabi of PhD in Biosciences and Biotechnology (2015-16)				
Any other information:- (since 2014)					
No. of MOU signed	International: 2 (DBT for project and l Muller Homoeopath Medical Col for collabora				
No of notants Applied/Counted			resear	cn)	
No. of patents Applied/Granted Technology transfer					
Extension Activities	Wildlife an public was Environment under the attention Environment 21-22nd Dec • Member SERB S. • Member Commint • Member Commint • Member Internation Oct 2010 • Examint University Higher University Invited lec • Career University • Neuroal Timed et birds attention Mangal • Researce agencie Manager (AIMIT) • Avian Marian attention Meuroal Meuroal	er (MSc and sity Baroda, Education, Sity	stography for a part of N is Campaign in Minist and Climate of the campador of	r general lational 1-2014, ry of Change on apus. committee, y, 2014 ll Research 014- osafety ity, 2016- committee, coustics, /TU, MS cademy of eemed-to-be Mangalore tem and emory in obiology, 8 l funding e of Cechnology tes between d t SERB	

Haridwar, 9-11 March 2015 Research methodology and career op in the life sciences, at Alva's College Moodabidri, 15 September 2017 What after BSc? Mangalore University College, June 2018	
in the life sciences, at Alva's College Moodabidri, 15 September 2017 What after BSc? Mangalore University College, June 2018	
Moodabidri, 15 September 2017 What after BSc? Mangalore University College, June 2018	tions
What after BSc? Mangalore University College, June 2018	,
College, June 2018	
<u> </u>	
UGC-SAP grant of Rs. 60 lakhs	
UGC SAP/FIST/Innovative/ etc. DST-FIST grant of Rs. 95 lakhs (Rs. 75 lakh for equipment; Rs. 20 lakh for equipment)	or
infrastructure)	OI

Department of Biosciences offers five programmes at PG level.

- 1. Biosciences
- 2. Biotechnology
- 3. Microbiology
- 4. Environmental Science
- 5. Food Science and Nutrition

In addition to PG programmes three disciplines namely Bioscience, Biotechnology and Environmental Science offering PhD programme. One of the faculty member of Bioscience has post-doctoral research experience at University of Bielefeld and Phillips University (Germany). Many of the faculty members got major research projects from funding agencies like DST, SERIS, UGC, BRNS, DBT etc in last four years. This department has established an Instrumentation lab with modern research equipment worth of more than Rs. 1.5 Crore. Faculty members are Reviewers of many International Journals.

Observations:

• It is rather surprising that four additional PG programmes are tagged on to this department. The parent department of Biosciences has 04 Professors, 01 Assistant Professor and 02 Guest faculty of whom 1 is SLET qualified. Biotechnology has 04 Guest faculty among whom 02 are SLET qualified. Microbiology has 04 guest faculty among whom one is PhD and SLET qualified and another with SLET. Environmental Science has 06 guest faculty – one with PhD and two with MSc qualification. Food and nutrition has 06 Guest Faculty among whom two are with PhD. 08 students have qualified GATE/SLET/NET. There are three adjunct professors in Biosciences and two in microbiology. 5 major research projects have been completed and 7 ongoing. Major funding was obtained from UGC-1/BRNS-1/DBT-2/DST-3. Collaboration exists in

terms of one international and one national programmes. It is the opinion of the committee that the burden of looking after 4 additional new PG programmes has rendered the Department of Biosciences very weak. With result, some urgent steps will have to taken to free the said department from additional responsibilities.

- All the programmes under Bioscience department should be brought in the Umbrella of School of Life Sciences, under the faculty of science.
- The faculty can explore the possibility of offering interdisciplinary common courses for above programmes be given a thrust under the broad spectrum of Life Sciences. This school can emerge as a school of excellence with some flagship programmes in cutting edge areas.

5.2.4. Department of Chemistry

Name of the Department			Chemistry				
Year of establish	hment		1981				
			1. M.Sc. in Chemistry				
Programmes offered			2. M.Sc. in Applied Chemistry				
			3. M.Sc. in Organic	•			
	1		4. PhD in Chemistry	У			
	Chemistry						
Chairperson	Applied Ch		Prof. Boja Poojary				
	Organic Ch						
		General	26				
	Chemistry	Partially Self-	20				
		financing					
Sanctioned	Applied	General	16				
intake for M.Sc.	Chemistry	Partially Self- financing	16				
		General	16				
	Organic Chemistry	Partially Self- financing	16				
	1	<u>,</u>	Assistant	Associate	D 0		
Sanctioned facu	lty positions		Professor	Professor	Professor		
Salictioned faculty positions		08	02	02			
Present faculty	Present faculty positions		Assistant	Associate	D C		
	1		Professor	Professor	Professor		
	Direct Recruitment		01	-	-		
	CAS		-	-	07		
Guest Lecturers			13				
Adjunct Profess	or		04				
Supporting Staf	f		12				
			PG 1 st year	International: -			
			PG 1 year	National: 51			
	Chemi	ates	PG 2 nd year	Internation	nal: -		
	Chemi	.su y	roz year	National: 49			
			PhD	Internation	International: -		
			FIID	National:	21		
No. of students			PG 1 st year	International: -			
currently on roll	ls Applie	ed Chemistry	ro i yeai	National:	32		
	Applic	ed Chemistry	PG 2 nd year	Internation	nal: -		
			102 year	National:	31		
			PG 1 st year	Internation			
	Organ	ic Chemistry	1 G 1 year	National:			
Organic Chemistry		PG 2 nd year	Internation				
			1 G 2 your	National:	27		
Annual grants (2016-17)			Equipments: Rs.18.00 Lakhs				
			Consumables: Rs.25	5.00 Lakhs			
			Library: Rs.0.90 Lakhs				

Major research projects (s	Con	npleted	Ong	oing		
Wajor research projects (s	since 2014)		04		6	
Grant received for project (since 2014) (in lakhs)	37.26		753	.164		
		Dublication	na	Internationa	1: 230	
		Publication	ns	National: 17	1	
				Internationa		
Academic output of the d	epartment	Books		Publishers:		
(since 2014)				National Pu	blishers: -	
			e/Seminar/	Internationa	l: 36	
		-	s Attended	National:	15	
		by faculty		rvationar.	13	
M.Phil/PhD awarded (20)	14-2017)	27 (PhD)				
PhD in Progress		Full Time:		Part Time: 2	23	
			ations: 0-4900)		
		Range: 0				
Impact factor of publicati	ons	Average: 4				
impact factor of paonean	Olis	h-index: 3-28				
		i-10 index (range): 0 - 128 SCOPUS h-index: 5- 24				
	2014	2015	2016	2017		
Awards/Fellowship/Mem academic bodies	03	03	01	01		
Consultancy Services		-	-	-	-	
Conference/Seminar/	International	-	-	-	-	
Workshops/Organised since 2014	National	-	-	02	01	
Students cleared UGC/CS KSET/GATE/ Etc. (Year		02	02	03	03	
7.	Industries	25%	44%	38%	25%	
Placement percentage (average) (Year wise)	Institutions	69%	49%	53%	65%	
	Total	94%	93%	91%	90%	
Co-curricular/Co-scholas Extra-curricular activities		01	01	01	01	
Activities of Alumni Asso	ociation	-	01	-	-	
Syllabus last revised		2016-17				
Any other information:	(since 2014)					
No. of MOU signed	Internation	nal: -	National	-		
No. of patents Applied/G	Granted: 0	2	•			
Technology transfer	-					
Extension Activities:	 Conduct of Special Lectures & Endowment Lectures Conduct of Intercollegiate competitions under Chemical Society Conduct of workshop on sate handling of chemicals by Chemistry Alumni 					

	 Conduct of Campus interview by reputed industries Students are directed to participate in the intercollegiate subject related competitions Workshop on x-ray crystallography and a conference on functional nanomaterials are conducted Village adoption programme was initiated Swachchatha Abhiyana Programme
UGC SAP/FIST/Innovative/ etc.	UGC-SAP II Phase (2013-2018: 75 Lakhs) Coordinator: Prof. Balakrishna Kalluraya

Department of Chemistry was established in this University in the year 1981. Later two more M.Sc programs in Applied Chemistry and Organic Chemistry were added. The total combined intake into these three programs is about 110 students. In addition to M.Sc programmes, this department also offers PhD programme in Chemistry.

Achievements (2014-2018)

During this assessment year, 27 students were awarded PhD degrees. At present, 48 full time and 23 part time research scholars are registered for PhD program. The Department has contributed to science significantly by carrying out research and published 247 research papers in peer reviewed national and international journals. The average impact factor of these publications is around 4.37. Research scholars and the faculty of this department attended and presented good number of papers in different National and International conferences held in India.

This department received financial Support of **Rs. 1.12 Crores** from UGC under two phases of **SAP**. It also received **Rs. 42 Lakhs** from DST under **FIST** programme. The best practice of the department is to revise M. Sc course curriculum almost once in two years to incorporate latest developments in the field of chemistry. Department has conducted 01 International conference and two national workshops. Many of the students of this department secured jobs in premier chemical industries, R & D centres and in Academic Institutions in Karnataka.

Faculty of this Department received more than **Rs. 2 Crores** research grants from National research funding agencies like UGC, DST, DAE, NPCIL, KSCST, BRNS etc, for their research in Chemistry and allied interdisciplinary work.

Two of the faculty members are Fellows of the Royal Society of Chemistry (London). One faculty member is recipient of Brain Pool Research Fellowship from Korea and another faculty member is a Commonwealth Fellowship recipient. One faculty member was awarded the 'Dr. Kalpana Chawla Young Women Scientist' State Award by Govt. of Karnataka. Another faculty member has received Raman Post-Doctoral fellowship to work in USA.

Observations:

- The sanctioned Faculty strength of the Department is 12 (08 Assistant Professors, 02 Associate Professors and 02 Professors). However, one Assistant Professor and 07 Professors (CAS) are on roll. This regular faculty is supported by 13 junior Guest lecturers in teaching students of M.Sc.
- The department is running three independent diverse M.Sc. programs and most of the teaching load is shared by the junior guest lecturers. It is not a healthy trend. The quality of teaching needs more attention.
- Required number of teaching laboratories are not available to run practical classes to all three M. Sc programs as per the curriculum, due to the acute space problem.
- In spite of the fact that the department was established more than 38 years back, the existing labs are not planned for the present intake of the students.
- Though the department could procure large number of sophisticated instruments under various schemes, they were not housed in a single place for proper utilization but scattered at different places.
- Department arranges two months summer internship to its students in reputed industries.
- Students need motivation for clearing competitive examinations. Not many students cleared UGC/CSIR/NET/GATE/KSET etc.
- No consultancy services are offered by this department.
- Inter-disciplinary research is carried out in this department.

- Research activities and publications are to be improved.
- Vacant teaching and non-teaching posts are to be filled up.
- New teaching laboratories have to be setup Teachers need to take up projects.
- There is an urgent need for creating more number of Girls/ Ladies wash rooms.
- This department needs more physical space for establishing new teaching and research laboratories.

- More number of class rooms are needed for the department.
- Extensive use of ICT is required to enable teaching and learning.
- Department needs to organize more number of conferences and seminars.
- Department needs to have collaborations with other institutions.
- Department needs to focus on providing Consultancy services.
- More faculty should be appointed to strengthen teaching and research in the department.

5.2.5. Department of Industrial Chemistry

Name of the Department			Industrial Chemistry					
X 7 C 4 1	1.11.1	Indu	strial Chemistry	2009				
Year of establishment Biochemistry		2014						
				M.Sc. in Industria	al Che	mistry, PhD	in Industrial	
Programmes	offered			Chemistry				
				M.Sc. in Biochem	nistry.	PhD in Bio	chemistry	
Chairperson	Industria	l Chen	nietry	Prof. B. K. Sarojii				
Co-ordinator			y	5				
Co-ordinato:	r Biochem	ısıry	Ι	Prof. B. K. Saroji				
	Industrial		General	22 + 10 Extra rese	erved			
Sanctioned	Chemistry		Partially Self-	13				
intake for	Biochemistr	• • • • • • • • • • • • • • • • • • • •	financing General	16 + 10 Extra rese	arvad			
M. Sc.	Diochemisu	<u>y</u>	Partially Self-		civeu			
			financing	12				
G .: 1.0	2 1,			Assistant	Associate		D C 01	
Sanctioned i	Sanctioned faculty positions			Professor: 02	Pro	ofessor: 01	Professor: 01	
Present facu	lty positions			Assistant	A	ssociate	Professor	
1 resent racu	ity positions	_		Professor	P	Professor	110103501	
Industrial Cl	Industrial Chemistry		ect Recruitment	01		-	01	
		CAS		-		-	-	
Guest Lectur	rers		istrial Chemistry	03				
			chemistry	05				
Adjunct Pro	fessor		astrial Chemistry	-				
-			chemistry Istrial Chemistry	01 04				
Supporting S	Staff		chemistry	04				
Scientific O	fficer		chemistry	04				
Scionario O		213	 J			International: -		
				PG 1 st year		National: 39		
		Indi	strial Chemistry	PG 2 nd year		International: -		
		Illuc	isurai Chemisu y	ru z year		National: 29)	
				PhD		Internationa	ıl: 02	
	nts currently			The		National: 07		
on rolls	on rolls			PG 1 st year		International: -		
				J - 1.2		National: 20		
			chemistry	PG 2 nd year		International: - National: 24		
						Internationa		
				PhD		National: 01		
				1		ivauonai. Ui		

		Equipments: Rs.5,00,000/-						
	Industrial Chemistry	Consumables: Rs.8,00,000/-						
Annual grants		Library: Rs.90,000/-						
(2016-17)		Equipme			00/-			
	Biochemistry	Consuma						
		Library:						
Major research projects		·	ompleted		Or	ngoing		
(since 2014)			-	*		RNS		
Grant received for	Industrial Chemistry		1 ₋₄₋	<u> </u>				
projects (since 2014) (in			ompleted	1		ngoing		
lakhs)			-		1	3.13		
		Do	blication		Internation	onal: 60		
		Pu	ioncation	IS	National:	04		
Academic output of				Inter	national Publ	ishers: -		
the department	Industrial Chemistry	Books		National		rg· -		
(since 2014)		Conferen	ce/Semi		Internationa			
					Internationa	1.00		
		Workshops Attende		aca	National: 07	National: 07		
M.Phil/PhD awarded (201	by faculty							
Wi.Filii/FiliD awarded (201	<u> </u>	Fa-11 45	. 07		D	Part time: 02		
PhD in Progress	Industrial Chemistry	Full time: 07						
	Biochemistry	Full time: 02 Part time: 0			: 0			
		No. of Citations: 228						
		Range: $0 - 8.38$						
	In the state of Changing	Average: 4.2						
	Industrial Chemistry	h-index: 25 (G.S) 22 (Scopus)						
		i-10 index (range): 40 - 50						
Impact factor of		SCOPUS: 342						
publications		No. of Citations: 127						
		Range: -						
		Average: -						
	Biochemistry	h-index: 06 (Scopus)						
		i-10 index (range): 05						
		SCOPUS: -						
	1	2014	201	5	2016	2017		
Awards/Fellowship/Memb	pership of academic		01		01	01		
bodies		_	BOE &	BOS	BOE & BOS	BOE & BOS		
Consultancy Services	T	-	-		-	-		
Conference/Seminar/	International	-	-		-	-		
Workshops/Organised since 2014	National	-	-		01	-		
Students cleared								
UGC/CSIR/NET/	Industrial Chemistry	-	01		-	-		
KSET/GATE/ Etc. Year	Biochemistry	_	_		_	01		
wise)	Diochellisti y		_		-	U1		

Placement percentage	Industrial Chemistry	80%	83%	87%	90%	
(average) (Year wise)	Biochemistry	-	95%	80%	70%	
Co-curricular/Co-scholast activities/Fest/Meets etc.	-	-	National level students fest- VORTEX- 2016	-		
Activities of Alumni Association		-	-	-	Organises Special Lectures in cooperated with the department on 18 th November 2016 of the Topic "Awarene ss about Nuclear Power & R adiation"	
Syllabus last revised		2016				
Any other information:-	(since 2014)			<u>.</u>		
No. of MOU signed		Internat	ional:-	National	:-	
No. of patents Applied/Gr	-					
Technology transfer	-					
Extension Activities	DST-PURSE sponsored National seminar & workshop (2016), "Functional Nanomaterials for Energy, Environment and Health (FuNEH 2016)", 21-22, March 2016.					
UGC SAP/FIST/Innovative	ve/ etc.	-				

Industrial Chemistry came into existence as a separate department in this University from 2015. Earlier this M.Sc program in Industrial Chemistry, was offered by the chemistry department. The curriculum of this course is designed by integrating all important aspects of chemistry and its application to chemical industry. On completion of this course, students are expected to get employment in various sectors in the chemistry such as Oil and Petroleum, Cosmetics, Pharmaceuticals, Pulp and Paper, Textiles, water purification, plastics etc. The approved strength of this programme is 35.

Observations:

- Required numbers of laboratories are established as per the curriculum.
- Acute shortage of regular faculty. Out of 4 sanctioned faculty positions (01 professor, 01
 Associate Professor and 02 Assistant Professors) only 01 Professor and 01 Assistant
 Professor are working at present leaving other positions vacant. The teaching load is
 shared by 03 more Guest Faculty.
- All students take up project work in Chemical Industries in fourth semester.

- Department should develop a culture of organizing seminars and conferences.
- Active participation in research is desirable.
- Modernization of the laboratories is desirable.

5.2.6. Department of Computer Science

Name of the Department				Computer Science				
Year of establishment				1992				
Programmes offered			M. Sc. Computer Science , PhD in Computer Science Master of Computer Application					
	Comput	ter Scie	ence	Prof. Manjaiah	D. H			
Chairperson	Master Applica		nputer	Prof. Manjaiah	D. H			
Sanctioned intake for	Comput Science		General Partially Self-	22 40				
M. Sc.	Master		financing General	60				
MCA	Comput Applica	ter	Partially Self- financing	-				
Sanctioned fac	ulty posi	tions		Assistant Professor: 04	Associate Professor: 02	Professor: 01		
Present faculty				Assistant Professor	Associate Professor	Professor		
		Recru	itment	01	-	-		
	CAS			-	-	04		
Guest Lecturer				07				
Adjunct Profes				0				
Supporting Sta	111			04				
				PG 1 st year	International: 03			
				1 o 1 year	National: 45			
		Computer Science		PG 2 nd year	International: 03			
				1 G 2 year	National: 29			
				PhD	International:08			
				FIID	National: 18			
No. of students				PG 1 st year	International: -			
currently on ro	lls			TGT year	National: To be admitted			
				PG 2 nd year	International: -			
			er of Computer ication	1 G 2 year	National: 09			
		Аррп	cation	PG 3 rd year	International: -			
				103 year	National: 21			
				PhD	International: - National: -			
				Equipments: R				
Annual grants (2016-17)			Consumables: Rs					
				Library: Rs.90	0,000			

Major research projects (since 2014)		Completed			Ongoing		
		03			01		
Grant received for projects			Completed			Ongoing	
(since 2014) (in lakhs)		23.00			28.00		
Academic output of the department (since 2014)		Publications		International: 72			
				National: 50			
		Books		International Publishers: 06			
				National Publishers: 05			
		Conference/Ser Workshops Att			International: 64		
		by faculty		terraca	National: 58		
M.Phil/PhD awarded (2014-	19 (PhD)						
PhD in Progress		Full time: 14			Part time: 20		
PhD in Progress		No. of Citations: -					
	Range: -						
Impact factor of publication	S	Average: -					
impute fuctor of publications		h-index: -					
		i-10 index (range): -					
		SCOPUS: -					
		2014	2	015	2016	2017	
Awards/Fellowship/Membership of academic		_		-	_	-	
bodies							
Consultancy Services		-		-	-	-	
Conference/Seminar/	International	26		-	-	-	
Workshops/Organised since 2014	National	28		-	-	-	
Students cleared UGC/CSIR/NET/		01		05	06	04	
KSET/GATE/ Etc. (Year wise) Placement percentage (average)							
(Year wise)		-		-	-	-	
Co-curricular/Co-scholastic							
activities/Fest/Meets etc.	-		-	-	-		
Activities of Alumni Association		-		-	-	-	
Syllabus last revised				l .		ı	
Any other information:- (s	ince 2014)						
No. of MOU signed		International: 01 National: 01					
No. of patents Applied/Granted		-					
Technology transfer		-					
Extension Activities:		-					
UGC SAP/FIST/Innovative/ etc.		DST-FIST					

The Department of Computer Science was established in 1992. The Department offers two years and three years Master degree programme in Computer Science and Computer Applications and Doctoral programmes in Computer Science. The PhD programme focuses on innovative research in the areas of Pattern Recognition and Image Processing, Data Mining and

Knowledge Discovery, Advanced Networks and Communication, Text Mining, Bioinformatics, Natural Language Processing and other related areas.

Observations:

- Department sanctioned faculty strength is 07 (01 Professor, 02 Associate Professors and 04 Assistant Professors). At present there are 05 Professors on the roll and 07 Guest faculty are sharing the teaching load of the department.
- The Department intake of students in 40 in M.Sc. and 60 in M.C.A. programmes.
- The Department should have been equipped with three different laboratories to cater the needs of the today's industry/research requirements. However, the department has only two teaching laboratories and one research laboratory.
- Computer laboratories are working with no provision of air-conditioning which is a bare minimum requirement.
- Research Laboratory has been equipped with twenty Wipro Make Computer systems with Intel 3rd Generation i3 processors. All these systems have been networked and are loaded with basic tools to learn programming skills and system architecture for the semester course work and to conduct research work.
- Quite a good number of foreign researcher scholars are working in the department.
- Department secured reasonably good amount of grants for research projects and generated enough revenue for the university through its academic programmes.
- Two GIAN programs have been successfully conducted during the assessment period.
- Faculty participation in teaching and research is satisfactory.

- Teaching and Research laboratories have to be modernized with latest equipment.
- More laboratory and teaching spaces are an urgent need of the department.
- More academic collaboration with other reputed academic Institutions needs to be developed.
- Students to be made industry ready by imparting extra subject skills.
- There is a need for increasing annual grant to the department to augment day to day requirements of the department.
- Department needs to have collaboration with industries and consultancy services are to be strengthened.

5.2.7. Department of Electronics

Name of the Departme	Electronics						
Year of establishment		1995					
Programmes offered		M.Sc. in Electronics, PhD in Electronics					
Chairperson		Prof. Naveen Kumar S. K.					
Sanctioned intake	16						
for M. Sc.	General Partially Self-financing	16					
		Assistant	Δ ςς,	ociate	ciate		
Sanctioned faculty positions				ssor: 0	Professor: 01		
Present faculty positions		Assistant Professor		ociate fessor	Professor		
	Direct Recruitment	02		-	01		
	CAS	-		_	01		
Guest Lecturers		03					
Adjunct Professor		-					
Supporting Staff		-	1				
		PG 1 st year		International: -			
No. of students currently on rolls		TGT year		National: 10			
		PG 2 nd year		International: -			
				National: 17			
		PhD		International:01			
				National: 14			
			Equipments: Rs.5,00,000/-				
Annual grants (2016-17)		Consumables: Rs.30,000/-					
		Library: Rs.90,000/-					
Major research projects (since 2014)		Completed			Ongoing		
		01			01		
Grant received for projects		Completed			Ongoing		
(since 2014) (in lakhs)		6.00			114.00		
		Publications	Int	International: -			
		1 uoneanons	Na	National: -			
Academic output of th	e department	Books	Int	International Publishers: -			
(since 2014)				ational Publishers: -			
·		Conference/Seminar Workshops Attende by faculty		d			
				National: 42			
M.Phil/PhD awarded (M.Phil/PhD awarded (2014-2017)			03 (PhD)			

PhD in Progress		Full time:	: 08	Part tir	Part time: 08		
Impact factor of publications		No. of Citations: -					
		Range: -					
		Average: -					
		h-index: -					
		i-10 index (range): -					
		SCOPUS: -					
		2014	2015	2016	2017		
Awards/Fellowship/Membe	Awards/Fellowship/Membership of academic		_		-		
bodies		_					
Consultancy Services		-	-	-	-		
Conference/Seminar/	International	-	-	-	-		
Workshops/Organised since 2014	National	01	-	01	-		
Students cleared UGC/CSIR/NET/					-		
KSET/GATE/ Etc. (Year wise)		-	-	_			
Placement percentage (average)		_	_	_	_		
(Year wise)							
Co-curricular/Co-scholastic/ Extra-curricular		_	_	_	_		
activities/Fest/Meets etc.							
Activities of Alumni Association		-	-	-	-		
Syllabus last revised		2017-18					
Any other information:- (s	since 2014)						
No. of MOU signed		Internatio	onal: -	Nation	National: -		
No. of patents Applied/Granted		-					
Technology transfer		-					
Extension Activities:		-					
UGC SAP/FIST/Innovative/ etc.		-					

M.Sc. Electronics is a unique programme designed to suit the requirements of Electronics industry in the country. This programme was initiated with active support of University Grants Commission. This Programme is run in collaboration with reputed industries and national laboratories. Experts from various electronic industries, senior professors of reputed academic institutions and scientists from National Research laboratories are involved in teaching this programme.

Observations:

- The students of this department receive extensive project training in the fourth semester from various industries and national laboratories.
- The total intake of the students for this M.Sc. programme is 32.

- The sanctioned faculty positions in the department are three (01 professor and 02 Assistant Professors). At present 02 Assistant Professors and 02 Professors are on roll.
 The teaching load is shared by this faculty along with other 03 guest faculty.
- Three students were awarded PhD degree in this assessment period.
- Only two conferences were organized by this department. Not much research activity is visible in this department.
- Department has started a P.G. Diploma programme in Embedded Systems.
- The old traditional methods of teaching in the department virtually needs complete overhaul.
- Department developed collaboration with Florida International university (U.S.A) under Indo US bilateral project.

- Establish more linkages with the Electronic Industries.
- More involvement in research activities.
- Starting more P.G. Diploma programmes.
- Offer consultancy.
- Establish interdisciplinary research.
- Modern student centric teaching methods should be adopted by the department.

5.2.8. Department of Geography

Name of the Department		Geography				
Year of establishment		2016				
Programmes offered		M.Sc. Geography, PhD in Geography				
Co-ordinator		Dr. Dasharath	a P Ang	adi		
Sanctioned intake for	General	20				
M. Sc.	Partially Self- financing	10				
Sanctioned faculty posi	itions	Assistant Professor: 0	Assoc Profes		Professor: 0	
Present faculty position	ns .	Assistant Professor	Assoc Profe		Professor	
	Direct Recruitment	-	-		-	
	CAS	-	-		-	
Guest Lecturers	·	03				
Adjunct Professor		00				
Supporting Staff		02				
No. of students currently on rolls		PG 1 st year			ernational:	
					tional: 15	
		PG 2 nd year			ernational:	
				National: 07		
		PhD		International:		
					National: 05	
	- \	Equipments: I				
Annual grants (2016-1'	/)	Consumables: Rs.5,00,000				
		Library: Rs.80,000 Completed				
Major research projects	s (since 2014)	- Completed	1	Ongoing -		
Grant received for proj	ects	Completed	d	Ongoing		
(since 2014) (in lakhs)		-			-	
		Publications	Interna	ational: nal: -	07	
	•	D - 1			Publishers: -	
Academic output of the (Since 2014)	department	Books	Nation	nal Pub	lishers: 01	
<u> </u>		Conference/So Workshops A		michallonal.		
		by faculty		Nat	ional: 10	
M.Phil/PhD awarded (2	2014-2017)	-				

Ph.D. in Progress		Full time: 04 Part time: 01				
		No. of Citations: -				
	Range: -					
Impact factor of publications		Average:	-			
		h-index: -				
		i-10 index	(range): -			
		SCOPUS:	-			
	2014	2015	2016	2017		
Awards/Fellowship/Member bodies	-	-	-	-		
Consultancy Services	-	-	-	-		
Conference/Seminar/	International	_	-	_	-	
Workshops/Organised since 2014	National	_	_	-	-	
Students cleared UGC/CSIR/NET/						
KSET/GATE/ Etc. (Year wi	se)	-	-	-	-	
Placement percentage (avera (Year wise)	ige)	-	-	-	-	
Co-curricular/Co-scholastic/activities/Fest/Meets etc.	Extra-curricular	-	-	-	-	
Activities of Alumni Associa	ation	-	-	-	-	
Syllabus last revised		2016				
Any other information:- (s	ince 2014)					
No. of MOU signed		Internation	nal: -	Natio	nal: -	
No. of patents Applied/Gran	ted	-				
Technology transfer		-				
Extension Activities:		-				
UGC SAP/FIST/Innovative/	-					

• Established recently in 2016. Offers M.Sc. Geography. Faculty strength: Sanctioned: Nil; presently working: Only one Associate Professor working on deputation from Constituent College; Guest Faculty: 03; PhD Scholars: 07 of whom 03 are JRF and 04 NET qualified. Department is planning to taken steps to introduce Geography as one of the subjects in the undergraduate level for B.Sc. Being a new department, it needs full support from the University to stabilize.

5.2.9. Department of Human Consciousness and Yogic Sciences

Name of the Department				Human Consciousness and Yogic Sciences					
Year of establishment			1998						
		M.Sc. in Yogic Science, PhD in Yogic Science							
				P G Diploma in Yogic Science					
Programmes of	ffered			Certificate Course in Yogic Science					
				Introductory Cour	rse in Y	ogic Sci	ence – I		
		Introductory Cour	rse in Y	ogic Sci	ence – II				
Chairperson				Dr. K. Krishna Sł	narma				
			General	20					
	Yogic		Partially						
Sanctioned	Science		Self-	12					
intake for			financing						
M. Sc.	P G Dip	loma	General	16					
	in Yogic		Partially						
	Science		Self-	0					
			financing	Assistant		• ,			
Sanctioned fac	nctioned faculty positions					ssor: 0	Professor: 01		
Present faculty	esent faculty positions			Professor: 02 Assistant		ciate			
Fresent faculty	positions	•		Professor		essor	Professor		
	Direct Recruitment				1101	CSSOI			
	CAS					<u>-</u> -	01		
Guest Lecturers			04						
Adjunct Profes				02					
Supporting Sta				01					
The State of the S						International: 01			
				PG 1 st year					
						National: 19			
				DC and		Intern	ational: -		
NT C 1 1		Yogi	c Science	PG 2 nd year		Natio	nal: 26		
No. of students currently on ro									
currently on to	115			PhD		Intern	ational: -		
						Natio	nal: 04		
		P.G.	Diploma in	PG 1 Year		Intern	ational: -		
			c Science	1 0 1 1 0 0 1		Natio	nal: 03		
				Equipments: Rs.3	25 000	114410			
A1	(2017, 17)			- 1					
Annual grants	(2016-17))		Consumables: Rs					
				Library: Rs.90,00	IU T		0		
Major research	projects	(since	2014)	Completed			Ongoing		
Constant in 1	f	-4-		Completed			Ongoing		
Grant received (since 2014) (iii		cts		Completed			Ongoing		
(311100 2014) (11	ii iakiis)								

		D 111		Intern	national:	26
		Publications		Natio	nal: 09	
Academic output of the dep	artment	D 1		International Publishers: 0		
(since 2014)		Books		Natio	nal Publi	shers: 03
		Conference/S		Intern	national:	23
		Workshops A by faculty	ttended	Natio	nal: 09	
M Phil/PhD awarded (2014-	M.Phil/PhD awarded (2014-2017)					
``		4 (PhD) Full time: 07			Part tin	20: 02
PhD in Progress		No. of Citation	ns		rait till	ne. 02
		Range: 3.33				
		Average: 4.30				
Impact factor of publication	S	h-index: -				
		i-10 index (ra	nge): -			
	2014	2015		2016	2017	
Awards/Fellowship/Membe academic bodies	Awards/Fellowship/Membership of academic bodies		12		09	11
Consultancy Services	Consultancy Services		Yoga therapy Centre (Function ng daily through out the year).	the Ce (Fu ng thr	oga erapy entre unctioni daily rough t the ar).	Yoga therapy Centre (Functioni ng daily through out the year).
Conference/Seminar/	International	year).	02		01	01
Workshops/Organised since 2014	National	03	_		_	_
Students cleared UGC/CSIF KSET/GATE/ Etc. (Year wi	R/NET/	-	_		-	14
Placement percentage (average)	•	80%	75%		80%	85%
(Year wise)		80%	73%		80%	65%
Co-curricular/Co-scholastic/Extra-curricular activities/Fest/Meets etc.		Conducting Educational tour every year, facilitating students to attend seminars, conferences and present papers. 3	03		03	03

Activities of Alumni Association	-	-	-	Training the students for NET etc 3.		
Syllabus last revised	2015					
Any other information:- (since 2014)						
No. of MOU signed	International: 03 National: 01					
No. of patents Applied/Granted	-					
Technology transfer	-					
Extension Activities:	15 - 20 Yoga	a Therapy /Tı	raining cam	ps conducted		
Latension Activities.	every year.					
UGC SAP/FIST/Innovative/ etc.	UGC innovative Programme (2010-11 to 2014-15),					
OGC SAI/IISI/IIIIOVative/ etc.	grant Rs 39lakhs.					

- Offers 2 years Masters Programmes and PhD. Among students 02 qualified NET, 6 KSLET and 01 JRF. Placement is excellent with more than 97%. 03 national conferences are conducted. Faculty sanctioned Professor-01, Associate Professor-01 and Assistant Professors-04, presently working Professor-01, Guest Faculty-02 (NET qualified) PhD awarded 11.
- Difficulties existing in terms of space and staff.

5.2.10. Department of Library and Information Science

Name of the Depart	ment	Library and Information Science					
Year of establishme	nt	1982					
Duo anommos offens	1	Master of Library Information Science, PhD in					
Programmes offered	1	Library Information Science					
Chairperson		Prof. Khaisar M Kl	han				
Sanctioned intake	General	16					
for M. Sc.	Partially Self-financing	12					
Sanctioned faculty positions		Assistant Professor: 04	Associate Professor:	Protessor ()			
Present faculty positions		Assistant Professor	Associate Professor	Protector			
	Direct Recruitment	01	02	01			
	CAS	-	-	01			
Guest Lecturers	<u>, </u>	01		•			
Adjunct Professor		01					
Supporting Staff		02					
		DC 1st vices	Intern	International: -			
No. of students currently on rolls		PG 1 st year	National: 10				
		PG 2 nd year		national: -			
140. Of students curr	chtry on rons	1 G 2 year	Natio	onal: 07			
		PhD	Intern	national:-			
			Natio	onal: 11			
		Equipments: Rs.6,00,000					
Annual grants (2016	5-17)	Consumables: Rs.2	22,000				
		Library: Rs.90,000					
Major research proje	ects (since 2014)	Completed	(Ongoing			
		-		-			
Grant received for p	3	Completed	(Ongoing			
(since 2014) (in lakh	18)	-	Intomotion	- al. 16			
		Publications	International National: 0				
				al Publishers: 0			
Academic output of	the department	Books		iblishers: 15			
(since 2014)		Conference/Semina	,	national: 03			
		Workshops Attend	ed				
		by faculty	Natio	onal: 32			
M.Phil/PhD awarde	d (2014-2017)	11 (PhD)					
PhD in Progress		Full time: 03	Part t	ime: 24			

	No. of Citations: -							
	Range: -							
Impact factor of publicatio	Average: -							
impact factor of publication	impact factor of publications							
		h-index: - i-10 index (range): -						
	SCOPUS: -							
		2014	2015	2016	2017			
Awards/Fellowship/Membership of academic bodies		-	-	01	01			
Consultancy Services		-	-	-	-			
Conference/Seminar/	International	-	-	-	-			
Workshops/Organised since 2014	National	02	-	-	01			
Students cleared UGC/CSI KSET/GATE/ Etc. (Year v	-	-	-	-				
NET		02	-	-	-			
KSET	KSET		03	01	-			
JRF		-	-	01	-			
Placement percentage (ave (Year wise)	rage)	100%	100%	100%	100%			
Co-curricular/Co-scholasti activities/Fest/Meets etc.	c/ Extra-curricular	-	-	-	-			
Activities of Alumni Assoc	ciation	-	-	-	-			
Syllabus last revised		01	-	02	-			
Any other information:-	(since 2014)							
No. of MOU signed		Internationa	l: -	National: -				
No. of patents Applied/Gra	nnted	-		•				
Technology transfer		-						
Extension Activities:		-						
UGC SAP/FIST/Innovative	e/ etc.	-						

- Offers 2 years Masters Programmes and PhD. Among students 02 qualified NET, 6 KSLET and 01 JRF. Placement is excellent with more than 97%. 03 national conferences are conducted. Faculty sanctioned Professor 01, Associate Professor 01 and Assistant Professor 04. Presently working Professor 01. Guest Faculty 02 (NET qualified) PhD awarded 11.
- Difficulties existing in terms of space and staff.

5.2.11. Department of Marine Geology and Geo-Informatics

Name of the I		t							
Year of establ	Year of establishment			1977					
Programmes offered				M.Sc. in Marine Geology, PhD					
				M Sc. in Geo-informatics, PhD					
Chairperson		Marine C		Prof. H. Gangadh					
Co-ordinator	1	Geo-info		Prof. H. Gangadh	nara Bhat				
			General	12					
	Marine	Geology	Partially	10					
Sanctioned			Self-	10					
intake for			financing General	16					
M. Sc.				10					
	Geo-inf	ormatics	Partially Self-	16					
			financing	10					
			Illianenig		Associate	<u> </u>			
Sanctioned fa	culty nosit	ione		Assistant	Professor:	Professor: 01			
Sanctioned ia	cuity posit	.10115		Professor: 05	03	Troicssor. or			
Present facult	v positions	 S		Assistant	Associate				
Trosent racare	j position.	,		Professor: 03	Professor	Professor: 04			
		Direct Re	ecruitment	03	_	-			
		CAS		-	-	04			
Guest Lecture	ers			02		<u> </u>			
Adjunct Profe	essor			02					
Supporting St	aff			02					
					nal: -				
				PG 1 st year	National: 10				
				International:					
		Marine C	Geology	PG 2 nd year					
					National:	10			
				PhD	Internatio	nal: 01			
No. of studen				FIID	National: 04				
currently on r	olls			DC 1st	Internatio	nal: -			
				PG 1 st year	National:	06			
				and	Internatio	nal: 01			
		Geo-info	rmatics	PG 2 nd year	National: 01				
				21.5	Internatio	nal: 02			
				PhD	National:	02			
		<u> </u>		Equipments: Rs.4	4,00,000				
Annual grants	(2016-17)		Consumables: Rs					
				Library: Rs.90,000					

Major research projects (since 2014)			Completed			Ongoing	
J 1 J , , ,			02			04	
Grant received for projects			Com	pleted		Ongoing	
(since 2014) (in lakhs)			38	3.51		16	8.53
			Publication	one	Inte	rnational: 2	23
			Publication	Olis	Nati	onal: 51	
			D 1		Inte	rnational P	bublishers: 0
Academic output of the department			Books		Nati	onal Publi	shers: 13
(since 2014)			Conferen	oo/Somi	1		
			Worksho			Internation	nal: 08
			by faculty			National:	83
M.Phil/PhD awarded (2014-2017)			8 (PhD)	<u> </u>			
PhD in Progress			Full time	: 18		Part tir	ne: 18
			No. of Ci	tations:	800	1	
			Range: 0	0 - 4.0			
T (C (C 11')					25		
Impact factor of publications			Average: about 1.25 h-index: 10				
			i-10 inde	x (range)): -		
				: -			
			2014	2015		2016	2017
Awards/Fellowship/Membership of academic bodies			05	05		05	05
Consultancy Services			-	-		1	1
Conference/Seminar/	International		-	-		-	-
Workshops/Organised since 2014	National		5	-		1	-
Students cleared UGC/CSIF KSET/GATE/ Etc. (Year wi			1	2		2	2
Placement percentage (average)			80	80		80	80
(Year wise)			80	80		00	80
Co-curricular/Co-scholastic, activities/Fest/Meets etc.	/ Extra-curricul	ar	7	7		7	7
Activities of Alumni Associ	ation		-	-		-	-
Syllabus last revised			2016				
Any other information:- (s	since 2014)						
No. of MOU signed		Inter	national: -			Nation	al: -
No. of patents Applied/Gran	nted				-		
Technology transfer		invo post	lved in tra graduate	aining th students	ne en	gineering the field o	nt have been and science of RS, GIS, gement
Extension Activities:		water recourses and coastal zone management The entire staff members have been involved. (GIAN, Earth Day, Special lectures)					
UGC SAP/FIST/Innovative/	etc.	Getting funds from UGC/SAP/FIST etc					

- Offers M.Sc. in Marine Geology and Geo-informatics and PhD.
- Faculty strength sanctioned 09, Professor 01, Assistant Professor 03, Associate Professor 05, presently working Professor 04, Assistant Professor 03.
- Funds have been obtained from ISRO, DST FIST (Phase I & II), UGC Innovative programme UGC-SAP programme. Research Projects-Ongoing 05, 'Best Teacher' awards from Mangalore University 02. Good number of students gone to various research laboratories within and outside the country, 2 training programmes conducted at present, 02 foreign students for M.Sc. 08 for PhD programmes.

Constraints

• Shortage of space, licensed software.

5.2.12. Department of Materials Science

		1				
Name of the Department		Materials Science				
Year of establishment		1988				
Programmes offere	d	M.Sc. in Materials Science, PhD				
Chairperson		Prof. Manjunatha Pattabi				
Sanctioned intake	General	16+10				
for M. Sc.	Partially Self-financing	10				
Sanctioned faculty	positions	Assistant Professor: 05	Associate Professor: 01		Professor: 01	
Present faculty posi	itions	Assistant Professor	Assoc: Profes		Professor	
	Direct Recruitment	02	-		01	
	CAS	-	-		-	
	DST Inspire Faculty	01	-		-	
	UGC-Faculty Recharge Programme	01	-		-	
Guest Lecturers		01				
Adjunct Professor		04				
Supporting Staff		03				
No. of students currently on rolls		PG 1 st year		International: (
		,		National: 08		
		PG 2 nd year		International: 0		
				National: 03		
		PhD		International: 01		
				National: 03		
		Equipments: R	s.1,50,000)		
Annual grants (201	6-17)	Consumables: Rs.2,00,000				
		Library: Rs.90,000				
3.5	2010	Completed		Ongoing		
Major research proj	ects (since 2014)	01			02	
Grant received for p	projects	Complet	ed		Ongoing	
(since 2014) (in lak	hs)	11.94			540.80	
		D 111	Internat	tional:2	27	
		Publications	Nationa	al: 02		
Academic output of	f the department	Books	Internat	tional F	Publishers: -	
(since 2014)	i die department	DOORD	Nationa	ıl Publi	shers: -	
(Conference/Ser Workshops Att		Interr	national: 08	
		by faculty		National: 28		
		•		•		

M.Phil/PhD awarded (2014	07 (PhD)					
PhD in Progress		Full time: 07 Part time: 05				
		No. of Citations: -				
		Range: 6	.391			
Impact factor of publications		Average:	1.959			
		h-index: 1	8 (highest)			
		i-10 index	(range): 34	(highest)		
		SCOPUS:	-			
	2014	2015	2016	2017		
Awards/Fellowship/Membe bodies	-	-	-	01		
Consultancy Services	-	-	-	-		
Conference/Seminar/	International	-	-	-	-	
Workshops/Organised since 2014	National	-	-	-	-	
Students cleared UGC/CSIR/NET/ KSET/GATE/ Etc. (Year wise)		-	01	03	-	
Placement percentage (average (Year wise)		77%	85%	82%	80%	
Co-curricular/Co-scholastic activities/Fest/Meets etc.	/ Extra-curricular	01	01	01	01	
Activities of Alumni Associ	ation	Annual Meeting	Annual Meeting	Annual Meeting	Annual Meeting	
Syllabus last revised		2016				
Any other information:- (s	since 2014)	1				
No. of MOU signed		Internation	nal: -	Nation	al: -	
No. of patents Applied/Gran	nted	-		•		
Technology transfer		-				
Extension Activities:		-				
UGC SAP/FIST/Innovative	etc.	-				

Materials Science is a relatively new branch of study that involves both physical and chemicals aspects of materials. The study of structure and properties of materials helps to understand how the materials can be used in general or technological applications. This department offers both M.Sc. and PhD programmes in Materials Science. The special focus of the department is to prepare and characterise the materials such as thin films, shape memory alloys, nano articles, polymers, solar devices etc.

- Full-fledged laboratories have been developed for post graduate students the carry out experiments.
- Research equipments have been procured for carrying out advance research is different areas of Materials Science.
- The total intake of M.Sc. students is 19.
- The sanctioned teaching positions in department are 07 (01 Professor, 01 Associate Professor and 05 Assistant Professors). However only 01 professor and 02 Assistant professors are on rolls. In addition to the regular faculty, one DST Inspire faculty and 03 additional guest lecturers are sharing the teaching workload.
- Faculty published 21 research papers in refereed international journals and attended 08 conferences during the assessment period.
- Most of the alumni who have achieved academic excellence are placed in important organisations in the country.

- Department should strive to get more number of students for M.Sc. and PhD programmes.
- The students should be trained in laboratories of national repute such as IISc-Bangalore and IITs to get more training in materials preparation and characterization.

5.2.13. Department of Mathematics

Programmes offered Chairperson Sanctioned intake for M. Sc. Chairperson General Faculty positions Sanctioned faculty positions	M. Sc. in Mather Dr. Kishori P Na 30 25 Assistant Professor: 05 Assistant Professor 03		iate Pro	ofessor: 01	
Chairperson Sanctioned intake for M. Sc. General Partially Self-financing Sanctioned faculty positions Present faculty positions Direct Recruitment	Dr. Kishori P Na 30 25 Assistant Professor: 05 Assistant Professor	Assoc Professo Assoc	iate Pro	ofessor: 01	
Chairperson Sanctioned intake for M. Sc. General Partially Self-financing Sanctioned faculty positions Present faculty positions Direct Recruitment	Assistant Professor: 05 Assistant Professor	Assoc Professo	iate Pro	ofessor: 01	
Sanctioned intake for M. Sc. Sanctioned faculty positions Present faculty positions Direct Recruitment	Assistant Professor: 05 Assistant Professor	Professor	or: 01 Pro	ofessor: 01	
Sanctioned faculty positions Present faculty positions Direct Recruitment	Assistant Professor: 05 Assistant Professor	Professor	or: 01 Pro	ofessor: 01	
Present faculty positions Direct Recruitment	Professor: 05 Assistant Professor	Professor	or: 01 Pro	ofessor: 01	
Direct Recruitment	Professor		iate		
Direct Recruitment		Profes			
	03		ssor	Professor	
CAS		_		_	
				_	
Guest Lecturers -	 				
	01				
<u> </u>	02				
	DC 1st	Inter	national:01		
	PG 1 st year	Natio	National: 54		
No. of students currently on rolls	PG 2 nd year		national: -		
			onal: 56		
P			International: 02		
		Natio	onal: 09		
	Equipments: Rs.9,389				
Annual grants (2016-17)	Consumables: -				
L	Library: Rs.4,34,379				
Major research projects (since 2014)	Completed		Ongoing		
Wajor research projects (since 2014)	02		-		
Grant received for projects	Completed		Ongoing		
(since 2014) (in lakhs)	3. 25		-		
n	Dublications	Int	ternational: 20	0	
	Publications	Na	ational: 01		
A codomic output of the deportment	Books/Chapters	in In	ternational Pu	ıblishers: 02	
(since 2014)	Books	Na	ational Publis	hers: -	
C	Conference/Sem Workshops Atter		International	: 04	
	by faculty		National: 15		
M.Phil/PhD awarded (2014-2017) 2	2 (PhD)	1			
Ph. D in Progress F	Full time: 05		Part time: 04	+	

		No. of Citations: 100					
		Range: -					
Impact factor of publications		Average: -					
		h-index: 07					
		i-10 index (range): 02				
		SCOPUS: -					
		2014	2015	2016	2017		
Awards/Fellowship/Membership of academic bodies		National Congress Science Academy 05	-	-	-		
Consultancy Services		-	-	-	-		
	International	-	-	-	-		
Conference/Seminar/ Workshops/Organised since 2014	National	-	01 Conference	-	01-work shop, 01-one day special lecture series		
Students cleared UGC/CSIF KSET/GATE/ Etc. (Year with the content of the content o		03	-	01	04		
Placement percentage (avera (Year wise)	age)	100%	100%	100%	100%		
Co-curricular/Co-scholasticativities/Fest/Meets etc.	Extra-curricular	-	-	-	-		
Activities of Alumni Associ	ation	-	-	04 Lectures	04 Lectures		
Syllabus last revised		2016-17					
Any other information:- (s	ince 2014)						
No. of MOU signed		Internation	onal: -	National: -			
No. of patents Applied/Granted		-					
Technology transfer	-						
Extension Activities:		-					
UGC SAP/FIST/Innovative	etc.	-					

This department was started in 1968 and offers M.Sc and PhD programmes in Mathematics. Faculty of this department are engaged in research work with 11 PhD students, among whom 2 are international students. The M.Sc student intake of this department is 55.

Observations:

 The total sanctioned faculty strength of this Department is 07 (01 Professor, 01 Associate Professor and 05 Assistant Professors). At present 03 regular Assistant Professors and 01 Guest Lecturer are working.

- Student placements are very good. However, more students should be encouraged to clear UGC-CSIR NET and GATE examinations.
- Department has successfully conducted 01 National Conference on Graph Theory and Applications during the assessment period.

- More teaching faculty should be recruited.
- More number of conferences and seminars have to be organized.

5.2.14. Department of Physics

Name of the Departr	Physics				
Year of establishment 1980					
Programmes offered	rogrammes offered		M.Sc. in Physics, PhD in Physics		
Chairman		Prof. Gopalakr	rishna Na	ik K (i/c	(;)
Sanctioned intake	General	32 + 10 Extra s	seats for	NCC, N	SS etc.
for M. Sc.	Partially Self-financing	30			
Sanctioned faculty p	ositions	Assistant Professor: 05		ciate sor: 04	Professor: 03
Present faculty posit	ions	Assistant Professor		ciate essor	Professor
	Direct Recruitment	-		_	01
	CAS	-		-	08
Guest Lecturers 2014-15 2015-16 2016-17		05 06 06			
Adjunct Professor		07			
Supporting Staff		04			
		PG 1 st year		ternational: 01 ational: 66	
No. of students curre (All National studen	• • • • • • • • • • • • • • • • • • • •	PG 2 nd year		International: - National: 63	
		PhD		International: - National: 29	
_		Equipments: Rs. 5,00,000			
Annual grants (2016	-17)	Consumables: Rs. 20,000			
<i>B</i> (,	Library: Rs.40,000 + 36,000 (SC/ST)			C/ST)
Major research proje	ects (since 2014)	Complete	d	C	Ongoing
Triajor researen proje	(Since 2017)	13	1		07
Grant received for pr	•	Complete	a		Ongoing
(since 2014) (in lakh	as)	120.02			262.7
		Publications	Interna Nationa	tional: 29	99
Academic output of	the department	Books	Interna		ablishers: 06
(since 2014)		Conference/Se Workshops At	minar/		national: 71
			National: 114		

Range: 0 Average: h-index: in	ations: 4320 0.2 to 5.04 2.5	Part time	e: 21		
Range: 0 Average: h-index: in	0.2 to 5.04 2.5				
Average: h-index: in	2.5				
Average: h-index: in	2.5				
h-index: i					
	n the range of	f 8 to 23			
1-10 much			o 44		
2014	2015	2016	2017		
02	01	01	-		
-	-	-	-		
	-	-	01		
-	01	-	01		
04	01	05	05		
80-90	80-90	80-90	80-90		
Physica Fest of the department and interdepartmental accounting activities					
Alumni as	Alumni association has been formed in 2017				
2016					
1					
International: - National: -					
-					
-					
-					
	* *		2017		
FIST supp	orted-from 2	2011-2016			
	i-10 index SCOPUS: 2014 02 - 04 80-90 Physica Founterdepar Alumni as and activity 2016 Internation UGC SAF Grant Recording FIST supposes and activity 1 and activity 1 and a	i-10 index (range): in the SCOPUS: - 2014 2015 02 01 - 01 04 01 80-90 80-90 Physica Fest of the degrinter departmental co-control control	2014 2015 2016		

The Department of Physics is offering M.Sc. program with Electronics, Condensed Matter Physics and Nuclear Physics as specializations. In addition to M.Sc. programme, Department also offers PhD programme. The Department has been fully equipped with basic infrastructural facilities for academic and research programmes. It is now running two years M.Sc. programme with an intake of 72 students.

- The Department is funded by DST-FIST and UGC-SAP.
- The sanctioned faculty positions are 12 (03 Professors, 04 Associate Professor and 05
 Assistant Professors). At present, department has 9 Regular Faculty members and 07
 Guest faculty.
- Many of the students of this department have passed the UGC-NET, GATE, SLET and other competitive exams and are working in national and international institutions.
- The faculty members are engaged in research programs in the thrust areas like Nuclear, Particle, Radiation Physics, NLO materials, Positron Annihilation Studies in materials, Polymer Electrolytes, Crystal Growth & Characterization, Atmospheric Science, Amorphous Solids and Thin Films, natural and synthetic fibers and nano composites.
- The Department has the necessary infrastructure facilities needed for the R & D work.
 MICROTRON has been set up in the Department with the support of DAE. This Centre is recognized as a Centre for Excellence by DAE and as a National Facility by DST.
- The teachers have undertaken various research projects funded by agencies like UGC, DST, BRNS, DRDO, TWAS and CSIR. The faculty of the Department have collaborative research programs with National Research Centers such as BARC (Mumbai), IGCAR (Kalpakkam), RRCAT (Indore), NSC (New Delhi), IIT-M (Chennai), IISc (Bangalore) and also with other Universities of the country.
- In this assessment period, the faculty members of the department have published 229
 research papers in the journals of repute and have attended many national and
 international symposia/conferences/seminars in India and abroad and have presented
 research papers.
- Many of the faculty members have been awarded national and international fellowships, like BOYSCAST, Commonwealth, Sir C.V. Raman and Wighton-Titular Fellowship.
- More laboratory and teaching spaces are the need of the department.
- Department is advised to go for the next phase of SAP and FIST.

5.2.15. Department of Statistics

Name of the Department	Statistics				
Year of establishment	1980	1980			
Programmes offered	M.Sc. in Statis	stics, PhD) in Stat	istics	
Chairperson	Prof. Ismail B.				
Sanctioned intake General	22				
for M. Sc. Partially Self-financing	12				
Sanctioned faculty positions	Assistant Professor: 03	Associate Profess		Professor: 01	
Present faculty positions	Assistant Professor	Asso Profe		Professor	
Direct Recruitment	-	_		-	
CAS	-	_		03	
Guest Lecturers	04				
Adjunct Professor	01				
Supporting Staff	02				
	PG 1 st year		International: -01 National: 21		
No. of students currently on rolls	PG 2 nd year	PG 2 nd year		ational: - nal: 22	
	PhD		International: 02 National: 11		
	Equipments: Rs.6,00,000				
Annual grants (2016-17)		Consumables: Rs.10,000			
Timudi grants (2010 17)	Library: Rs.90,000				
	Completed				
Major research projects (since 2014)	-			-	
Grant received for projects	Completed		Ong	going	
(since 2014) (in lakhs)	-			-	
	Publications	Interna	tional: 0	08	
	1 dolloudons	Nationa	al: 07		
Academic output of the department	Daalss	Interna	tional P	ublishers: -	
(since 2014)	Books	Nationa	al Publis	shers: -	
	Conference/Se		Interna	ational: 08	
	Workshops Attended by faculty		National: 19		
M.Phil/PhD awarded (2014-2017)	07				

PhD in Progress		Full time: 06 Part time: 07				
	No. of Citations: 617					
	Range: -					
	Average: 20)5				
Impact factor of publications		h-index:07				
		i-10 index (range): 2-1	0		
		SCOPUS: -				
		2014	2015	2016	2017	
Awards/Fellowship/Memb bodies	ership of academic	-	-	-	-	
Consultancy Services		-	-	-	-	
Conference/Seminar/	International	2	-	5	-	
Workshops/Organised since 2014	National	03	12	09	08	
Students cleared UGC/CSI KSET/GATE/ Etc. (Year v		01	01	01	02	
Placement percentage (ave (Year wise)	rage)	60	60	60	60	
Co-curricular/Co-scholasti activities/Fest/Meets etc.	c/Extra-curricular	01	01	01	10	
Activities of Alumni Associ	ciation	-	-	01	01	
Syllabus last revised		2016-17				
Any other information:-	(since 2014)	1				
No. of MOU signed		International: - National: -				
No. of patents Applied/Gra	anted	-				
Technology transfer		-	-			
Extension Activities:		01 Socio Economic Survey on Adopted Village				
UGC SAP/FIST/Innovativ	e/ etc.	-				

This department was started in 1980 and offers M.Sc. and PhD programmes in Statistics. Faculty of this department are engaged in research work in the areas of Finance, Econometric, Financial Time Series and Operational research. The student intake of this department is 34.

Observations:

 The total faculty strength of this Department is 05 (01 Professor, 01 Associate Professor and 03 Assistant Professors). At present 01 Regular Professor and 05 Guest Lecturers are working.

- Some of the faculty members received Commonwealth and Post graduate fellowships to carry out research in U.K. and Canada.
- Department received grants from UGC under various schemes.
- One computer laboratory is established.
- Students placements are satisfactory However, students should be encouraged to clear UGC-CSIR NET and GATE examinations.
- Department has successfully conducted GIAN programme.

- More teaching staff should be recruited.
- Conferences and seminars be conducted.
- Consultancy services to be improved.

5.3. FACULTY OF COMMERCE

5.3.1. Department of Business Administration

Name of the Departs	Business Administration						
Year of establishme	1981						
Programmes offered		Master of Business Administration, PhD in					
riogrammes offered	L	Business Admi	nistrati	on			
Chairperson		Prof. Mustiary	Begum				
Sanctioned Intake	General	60					
for MBA	Partially Self financing	-					
Sanctioned faculty p	nocitions	Assistant	Ass	ociate	e	Professor:01	
Salictioned faculty p	oositions	Professor: 05	Profe	ssor:	02	110105501.01	
Present faculty posit	ions	Assistant	Ass	ociate	e	Professor	
Tresent faculty posit	10118	Professor	Pro	fesso	r	Tiolessoi	
	Direct Recruitment	01		0		0	
	CAS	0		01		03	
Guest Lecturers		02					
Adjunct Professor		-					
Supporting staff		03					
	77		PG 1 st year		International: 15		
				National: 58		al: 58	
NT C 1	.1 11	PG 2 nd year		International: 04		tional: 04	
No. of students curre	ently on rolls			National: 57		al: 57	
		PhD		International: 12		tional: 12	
				National: 28			
		Equipment: Rs.1,00,000					
Annual grants (2016	5-17)	Consumables: Nil					
		Library: Rs.80,000					
Major research proje	pata (singa 2014)	Comple	eted			Ongoing	
Wiajor research proje	ects (since 2014)	01				-	
Grant received for p	rojects	Comple	eted			Ongoing	
(since 2014) (in lakh	ns)	05.0	0			-	
		Publications	I	ntern	ation	al:51	
		1 uoneanons	1	Vatio	nal: 2	22	
Academic output of	the department	D 1	I	ntern	ation	al Publishers:-01	
(since 2014)	me acparament	Books	1	Vation	nal P	ublishers: 01	
		Conferences/Se			ernat	ional: 85	
		Workshops Attended by faculty		National: 91			

M.Phil/PhD awarded (2014-2017)		15				
PhD in Progress		Full time:	13]	Part time:21	
		No. of Cit	ations: -			
Impact factor of publications		Average: -	-			
impact factor of publication	.5	h-index: -				
		i-10 index				
		SCOPUS:				
		2014	2015	20	16	2017
Awards/Fellowship/Membe academic bodies	rship in	03	01	-	-	-
Consultancy Services		-	-	_	_	-
Conference/Seminar/ Workshops Organised	International	-	-	-	-	-
Since 2014	National	-	02	0	4	02
Student cleared UGC/CSIR	NET/					
KSET/GATE/Etc.(Year wis	e)	-	-	-	_	ı
Placement percentage (average (Year wise)	age)	30	19	1	7	26
Co-curricular/Co-scholastic activities/Fest/Meets etc.	/Extra-curricular	01	01	0	1	01
Activities of Alumni Associ	ation	01	01	0	1	01
Syllabus last revised		2016				
Any other information:- (S	Since 2014)					
No. of MOU signed		Internatio	onal: -	N	National	l: -
No. of patents Applied/Gran	nted	-				
Technology transfer		-				
Extension Activities:		Blood Donation, Swachatha Abhiyan, Survey- Village adoption				ı, Survey-
UGC SAP/FIST/Innovative	etc.	-				

5.3.2. Department of Business Administration-Tourism and Travel Management

Name of the Depa	artment	Business Administration					
Year of establish	nent	2001	2001				
Programmes offer	red	MBA- Tourism and Travel Management PhD in Tourism and Travel Management					
Co-ordinator		Dr. Joseph P. D.					
Sanctioned	General	26					
Intake for MBA	Partially Self financing	14					
(TTM)	Other Extra Seat	10					
Sanctioned facult	y positions	Assistant Professor: 02	Assoc Profess		Professor: 0		
Present faculty po	ositions	Assistant Professor	Assoc		Professor		
	Direct Recruitment	02	-		-		
	CAS	-	-		-		
Guest Lecturers		02					
Adjunct Professor	r	-					
Supporting staff		02					
		PG 1 st year		International: - National:16			
No. of students cu	urrently on rolls	PG 2 nd year		International: -			
		PhD		National: 19			
				International: - National: -			
		Equipment: Rs					
Annual grants (20	016-17)	Consumables: Rs					
		Library: Rs.40,000					
Major research per	roinata (ainaa 2014)	Completed	i		Ongoing		
iviajoi iesearcii pi	rojects (since 2014)	-			-		
Grant received fo	r projects	Completed			Ongoing		
(since 2014) (in la	akhs)	-					
		Publications	In	ternatio	onal: 06		
		1 donoutions	Na	ational	: 01		
Academic output	of the department	Books	In	ternatio	onal Publishers: -		
(since 2014)		DOORS	Na	ational	Publishers: -		
			nar/ led	International:06			
		by faculty		National:20			
M.Phil/PhD awar	ded (2014-2017)	-					

PhD in Progress	Full time:	-	Part tir	Part time: -			
		No. of Citations: -					
	Range: -						
T (C) (C) 11'	Average: -						
Impact factor of publications		h-index: -					
		i-10 index	(range): -				
		2014	2015	2016	2017		
Awards/Fellowship/Members academic bodies	ership in	-	-	-	-		
Consultancy Services		-	ı	-	-		
Conference/Seminar/ Workshops Organised	International	-	-	-	-		
Since 2014	National	-	02	-	-		
Student cleared UGC/CSIR KSET/GATE/Etc.(Year wi	Student cleared UGC/CSIR/NET/ KSET/GATE/Etc.(Year wise)		-	KSET-02	KSET+ NET-01		
Placement percentage (average (Year wise)	rage)	88%	82%	91%	79%		
Co-curricular/Co-scholastic/ Extra-curricular activities/Fest/Meets etc.		World Tourism Day on 27 th Septem ber	World Tourism Day on 27 th Septem ber	World Tourism Day on 27 th September	World Tourism Day on 27 th September		
Activities of Alumni Assoc	ciation	-	-	-	-		
Syllabus last revised		2016					
Any other information:- (Since 2014)				_		
No. of MOU signed	Internation	nal: -	Nationa	ıl: -			
No. of patents Applied/Gra	-						
Technology transfer	-						
Extension Activities:		-					
UGC SAP/FIST/Innovative	e/etc.	-					

Business Administration and Business Administration - Tourism and Travel Management

Observations:

- The Department is offering two courses, MBA and MBA (Tourism and Travel Management).
- The Department offers specialization in Finance, Marketing and Human Resource Management.
- Good computer laboratory facilities.

- The faculty members are academically active and making the programme effective and relevant from the view point of employability.
- Provisions for internship and project work have enabled the students to have good exposure.
- Placement of students is very good indicating the commitment of the faculty.
- Have Adjunct Professors
- Good interaction between students, alumni & industrialists.
- The department is maintaining independent library to serve the academic interest of the students, faculty members and researchers.
- The faculty members are actively involved in teaching & research activities and having good number of publications.
- The faculty members have fellowships, membership from reputed institutions.
- Organises conferences/seminars & workshops every year.
- Organises various skill & development activities through Management Association.

- Can have Memorandum of understanding with Industries for the benefit of students.
- Department can utilize its alumni as brand ambassadors. The alumni association is dynamic and contributing to educational and extension activities of the Institute.
- Faculty should take up more projects from funding agencies like, UGC, MHRD & different companies
- Department should establish linkage with foreign universities/institutions to strengthen teaching, learning & research.
- Department should organise lectures from industry experts to expose the students to the challenges of domestic & international industry & economy.
- Department should have more software & data bases.
- MBA (TTM), strength of students should be increased by motivating graduates from different places & institutions.
- MBA (TTM) faculty & students should develop tourism corridors to attract the tourists from international destinations.

5.3.3. Department of Commerce

Name of the Dep	partment	Commerce					
Year of establish	ment	1980	1980				
		Master of Com	Master of Commerce (M.Com) PhD				
Programmes offe	ered	Master of Hum	nan Resource	Development			
		(M.Com(HRD))				
Chairperson	M.Com	Prof. Ishwara I	2.				
Co-ordinator	M.Com (HRD)	Prof. Ishwara I	2.				
Sanctioned	General	78					
Intake for M.Com	Partially Self-financing	51					
Sanctioned	General	26					
Intake for M.Com (HRD)	Partially Self- financing	14					
Sanctioned facul	ty positions	Assistant	Associate	Professor: 02			
Sanctioned facul	Ly Positions	Professor: 05	Professor: 0	2			
Present faculty p	ositions	Assistant Professor	Associate Professor	Professor			
	Direct Recruitment	04	01	01			
	CAS	_	01	02			
Guest Lecturers		10					
Adjunct Professo	or	-					
Supporting staff		05					
			In	International: 01			
		PG 1 st year		National: 124			
	M.Com	PG 2 nd year	In	ternational:01			
		1 G 2 year	Na	ational: 124			
No. of students		DI D	In	ternational:17			
currently on rolls	S	PhD	Na	National:85			
•		DC 1st voor	In	ternational: -			
		PG 1 st year	Na	ational: 29			
	M.Com(HRD)	PG 2 nd year	In	ternational: -			
	Wi.Com(TIKD)	1 G 2 year	Na	ational: 15			
		PhD		ternational: -			
				ational: -			
		Equipment: Rs	.30,000				
Annual grants (2	016-17)	Consumables:	Rs				
		Library: Rs.80,000					

Major research projects (since	re 2014)	Completed				Ongoing	
		01			01		
Grant received for projects		Completed			Ongoing		
(since 2014) (in lakhs)			03	T		07	
		Publications In		Internat	International: 58		
				Nationa	1: 10		
Academic output of the depa	artment	Books		Internat	ional I	Publishers: 03	
(since 2014)				Nationa	l Publ	ishers: -	
		Conference			Inter	national: 52	
		Workshops by faculty	Attend	ed	Natio	onal: 55	
M.Phil/PhD awarded (2014-	2017)	10					
PhD in Progress	· · /	Full time:2	9		Part t	time: 73	
-0		No. of Cita				- · · · -	
		Range: 1-7					
T		Average: -					
Impact factor of publications	S	h-index: -					
		i-10 index (range): -					
		SCOPUS: -	-				
		2014	2015	20	16	2017	
Awards/Fellowship/Member academic bodies	ship in	-	-	-		-	
Consultancy Services		-	-	-		-	
Conference/Seminar/	International	-	-	-	•	-	
Workshops Organised Since 2014	National	-	-	0	2	01	
Student cleared UGC/CSIR/ KSET/GATE/Etc.(Year wise		-	-	0	2	02	
Placement percentage (avera (Year wise)		80%	80%	70	%	60%	
Co-curricular/Co-scholastic/ Extra-curricular activities/Fe		02	02	0	2	02	
Activities of Alumni Associa		01	01	0	1	01	
Syllabus last revised		2016	1	I			
Any other information:- (S	Since 2014)	ı					
No. of MOU signed		Internationa	al: -		Nat	ional: -	
No. of patents Applied/Gran	ted	-					
Technology transfer		-					
Extension Activities:		Blood Donation PAN Card Mela E-Filing Return					
UGC SAP/FIST/Innovative/			_				

- The department is having good strength of students (296)
- The department is having 91 research scholars including research scholars from other countries (17).
- The faculty members are actively involved in teaching & research activities and having good number of publications.
- Organised seminars/ conferences/workshops.
- Have various innovative teaching Learning methodology.
- Revision of syllabus every year.
- Encourage students for co-curricular & professional development activities.
- Having Commerce Alumni Association which actively involves in various developmental programmes of the department.
- The department is maintaining independent library to serve the academic interest of the students and researchers.
- The department offers different combinations of courses in M.Com which are scattered in different colleges affiliated to Mangalore University.

- Faculty members are to be encouraged to undertake more number of research projects from UGC, ICSSR and other funding agencies.
- The Industry institutions interaction should be strengthened.
- Promote interdisciplinary research.
- More extension activities to be organised for the benefit of students & society.
- Must have a separate ladies rest room.

5.4. FACULTY OF EDUCATION

5.4.1. Department of Education

Name of the Dep	Education (M.Ed)					
Year of establish	7 th November	, 2016				
Programmes off	ered	Master of Education				
Co-ordinator		Dr. Chidanan	da A. L.			
Sanctioned	General	20 + 10				
Intake for M.Ed	Partially Self-financing	20				
Sanctioned facul	ty positions	Assistant Professor: 0	Associ Professo		Professor: 0	
Present faculty p	positions	Assistant Professor	Associ Profess		Professor	
	Direct Recruitment	-	-		-	
	CAS	-	-		-	
Guest Lecturers	•	03	1			
Adjunct Professo	or	01				
Supporting staff		02 (Co-ordi	nator-1, A	dviser	-1)	
		PG 1 st year	International:02(2017-18 Batch)			
			National:06 (2016-17 Batch) 05 (2017-18 Batch)			
No. of students of	currently on rolls	PG 2 nd year	International: -			
			National:04 (2016-17 Batch)			
		PhD	International: -			
			National: -			
		Equipment: Rs.2,43,803				
Annual grants (2	2016-17)	Consumables: -				
		Library: Rs.2,	,00,000			
Major research r	projects (since 2014)	Comple	ted		Ongoing	
wagor research p	orojects (since 2011)	-			-	
Grant received f	1 0	Comple	ted		Ongoing	
(since 2014) (in	lakhs)	-			-	
		Deale 11 and 11 and	Internation	nal: -		
		Publications	National:	-		
Academic outpu	t of the department	Dooles	Internation	nal Pu	ublishers: -	
(since 2014)	tor the department	Books	National	Publis	hers: -	
(3		Conferences/S		Inte	ernational: -	
		Workshops Attended by faculty		Nat	National: 03	

M.Phil/PhD awarded (2014-2017)		-							
PhD in Progress		Full time: -	-	Part t	ime: -				
		No. of Citations: -							
		Range: -							
I		Average: -							
Impact factor of publications		h-index: -							
		i-10 index (range): -							
		SCOPUS: -							
		2014	2015	2016	2017				
Awards/Fellowship/Membership in academic bodies		-	-	-	-				
Consultancy Services		-	-	-	-				
Conference/Seminar/	International	-	-	-	-				
Workshops Organised	National	_		_	_				
	IIICE 2014								
Student cleared UGC/CSIR/NET/ KSET/GATE/Etc.(Year wise)		-	-	-	-				
Placement percentage (average)					-				
(Year wise)		-	-	-					
Co-curricular/Co-scholastic/Extra-		_	_	_	_				
curricular activities/Fest/Meets etc.									
Activities of Alumni Association		-		-					
Syllabus last revised		Yes (BOS meeting dated 21/09/2017)							
Any other information:- (Since 2014)		International: National:							
No. of MOU signed									
No. of patents Applied/Granted		-							
Technology transfer		-							
Extension Activities:		-							
UGC SAP/FIST/Innovative/etc.		-							

- No permanent faculty and having qualified guest faculty.
- Newly started course in 2016.
- Having computer lab & ICT.
- No required number of students.
- Faculty participating in workshops/conferences/seminars.

- Permanent vacant positions need to be created and filled.
- Faculty should involve in more publications and research.
- Student strength to be increased.
- Organise motivational programmes for B.Ed. students to pursue post-graduation & research.

5.4.2. Department of Physical Education

Programmes offered	Name of the Department		Physical Education						
Education	Year of establishment		1996	1996					
Chairperson	Drogrammas offer	rad	Master of Physi	Master of Physical Education, PhD in Physical					
$ \begin{array}{c ccccccccccccccccccccccccccccccccccc$	Programmes one	red	Education						
Intake for M.P.Ed	Chairperson		Dr. Gerald Santh	nosh D'Sou	ıza				
$ \begin{array}{c ccccccccccccccccccccccccccccccccccc$		General	20+10	20+10					
$ \begin{array}{ c c c c } \hline Intake For \\ B.P.Ed \\ \hline \hline Partially self- financing \\ \hline Sanctioned faculty positions \\ \hline \hline Present faculty p$		Partially Self-financing	10						
B.P.Ed		General	20+10						
$ \begin{array}{c ccccccccccccccccccccccccccccccccccc$		Partially self- financing	20	20					
Present faculty positions $ \begin{array}{ c c c c } \hline Present faculty positions & Director: & Direct$	Sanctioned facult	y positions	l l l l l l l l l l l l l l l l l l l						
$ \begin{array}{ c c c c } \hline Direct Recruitment & (1 \ deputation \ from \ constituent \ college) & - & - & - \\ \hline \hline CAS & - & 01 & 01 \\ \hline Guest Lecturers & 05 \\ \hline Adjunct Professor & - \\ \hline Supporting Staff & 02 \\ \hline \hline No. \ of students \ currently on rolls & PG 2^{nd} \ year & International: - \\ \hline National: 43 \\ \hline PhD & International: - \\ \hline National: 43 \\ \hline PG 2^{nd} \ year & International: - \\ \hline National: 27 \\ \hline PG 1^{st} \ year & International: - \\ \hline National: 43 \\ \hline PG 2^{nd} \ year & International: - \\ \hline National: 43 \\ \hline PG 2^{nd} \ year & International: - \\ \hline National: 42 \\ \hline PhD & International: - \\ \hline National: 42 \\ \hline PhD & International: - \\ \hline National: - \\ \hline Nationa$	Present faculty po	ositions	Director:		I lirector:				
		Direct Recruitment	(1 deputation from constituent	-	-				
$ \begin{array}{c ccccccccccccccccccccccccccccccccccc$		CAS	-	01	01				
$\begin{tabular}{ c c c c c c c c c c c c c c c c c c c$	Guest Lecturers		05						
$PG \ 1^{st} \ year $									
$\begin{tabular}{lll} PG 1^{st} & pear & \hline National: 36 & \\ PG 2^{nd} & pear & \hline International: - \\ National: 43 & \\ \hline No. of students \\ currently on rolls & \hline PhD & \hline International: - \\ \hline National: 27 & \\ \hline PG 1^{st} & pear & \hline International: - \\ \hline National: 43 & \\ \hline PG 2^{nd} & pear & \hline International: - \\ \hline National: 42 & \\ \hline PhD & \hline International: - \\ \hline National: - & \\ \hline National: - $	Supporting Staff		02						
$No. \ of \ students \\ currently \ on \ rolls \\ \hline \\ B.P.Ed \\ \hline \\ B.P.Ed \\ \hline \\ B.P.Ed \\ \hline \\ \\ B.P.Ed \\ \hline \\ \\ \\ \\ \\ \\ \\ \\ \\ \\ \\ \\ \\ \\ \\ \\ \\ $			PG 1st year	In	International: -				
$ \begin{tabular}{ll} M.P.Ed & PG 2^{nd} \ year & National: 43 \\ \hline No. \ of \ students \\ currently \ on \ rolls & PhD & International: - \\ \hline National: 27 & National: 27 \\ \hline PG 1^{st} \ year & International: - \\ \hline National: 43 & International: - \\ \hline National: 42 & International: - \\ \hline National: 42 & International: - \\ \hline National: - & National: - \\ \hline National: - & Equipment: Rs.2,00,000 \\ \hline Annual \ grants \ (2016-17) & Consumables: Rs \\ \hline \end{tabular} $			101 year	N	ational:36				
No. of students currently on rolls $ \begin{array}{c} \text{PhD} \\ \text{PhD} \\ \\ \text{International: -} \\ \\ \text{National: 42} \\ \\ \text{PhD} \\ \\ \text{International: -} \\ \\ \text{National: -} \\ \\ Nat$			_	In	International: -				
No. of students currently on rolls $ \begin{array}{c} PhD \\ \hline \\ PhD \\ \hline \\ PhD \\ \hline \\ PG 1^{st} \ year \\ \hline \\ PG 2^{nd} \ year \\ \hline \\ PhD \\ \hline \\ PG 2^{nd} \ year \\ \hline \\ PhD \\ \hline \\ PhD \\ \hline \\ \\ PhD \\ \hline \\ Annual \ grants \ (2016-17) \\ \hline \end{array} $		M.P.Ed	PG 2 nd year	N:					
No. of students currently on rolls $ \begin{array}{c ccccccccccccccccccccccccccccccccccc$									
B.P.Ed $ \begin{array}{c} PG \ 1^{st} \ year \\ \hline PG \ 2^{nd} \ year \\ \hline PhD \\ \hline \\ Annual \ grants \ (2016-17) \\ \hline \end{array} \begin{array}{c} International: - \\ \hline National: 43 \\ \hline International: - \\ \hline National: 42 \\ \hline International: - \\ \hline National: - \\ \hline Consumables: Rs \\ \hline \end{array} $			PhD	In					
$B.P.Ed \begin{tabular}{ll} PG 1^{st} year & \hline National: 43 \\ \hline PG 2^{nd} year & \hline International: - \\ \hline National: 42 \\ \hline PhD & \hline International: - \\ \hline National: - \\ \hline National: - \\ \hline National: - \\ \hline Consumables: Rs \\ \hline \end{tabular}$				N	National: 27				
$B.P.Ed & PG \ 2^{nd} \ year & International: 43\\ \hline PhD & International: -\\ \hline National: 42\\ \hline International: -\\ \hline National: -\\ \hline National: -\\ \hline Consumables: Rs\\ \hline \\ \hline \\ Consumables: Rs\\ \hline \\ \hline \\ \hline \end{tabular}$			PG 1st year	In					
B.P.Ed PG 2 nd year National: 42 PhD International: - National: - Requipment: Rs.2,00,000 Consumables: Rs			101 year						
National: 42		B.P.Ed	PG 2 nd vear						
PhD National: - Equipment: Rs.2,00,000 Annual grants (2016-17) Consumables: Rs			- - - - -						
Annual grants (2016-17) Equipment: Rs.2,00,000 Consumables: Rs			PhD						
Annual grants (2016-17) Consumables: Rs			T						
	Annual grants (2016-17)								
1 :heary Do 90 000				Consumables: Rs Library: Rs.80,000					
Completed Ongoing			•	Completed Ongoing					
Major research projects (since 2014)	Major research pr	Major research projects (since 2014)							

Grant received for projects		Completed			Ongoing				
(since 2014) (in lakhs)			<u>-</u>	- 1.00					
Academic output of the department (since 2014)		Publications		International: 08					
				Nation		D 11'	1		
		Books		International Publishers: -					
				National Publishers: -					
		Conferences/Seminar, Workshops Attended by faculty				national: -			
				nueu	National: 02				
M.Phil/PhD awarded (2014-	2017)	04							
PhD in Progress		Full time: 02			Par	Part time: 25			
		No. of Citations: -							
			Range: -						
Impact factor of publications		Average: -							
Impact factor of publications		h-index: -							
		i-10 index (range): -							
		SCOPUS: -							
		2014	20	15	201	2016		017	
Awards/Fellowship/Membership in academic bodies		-		-	-		-		
Consultancy Services	Consultancy Services			-	-		-		
Conference/Seminar/Work shops Organised	International	-		-	-		-		
Since 2014	National	-		-	-		-		
Student cleared UGC/CSIR/KSET/GATE/Etc.(Year wise	tudent cleared UGC/CSIR/NET/ SET/GATE/Etc.(Year wise)		0	04 03		}	02		
Placement percentage (average) (Year wise)		100%	10	0%	% 100%		5 100%		
Co-curricular/Co-scholastic/Extra-curricular activities/Fest/Meets etc.		Conducted throughout the year							
Activities of Alumni Associa	ation				-		-		
Syllabus last revised	Syllabus last revised		2016						
Any other information:- (S	ince 2014)								
No. of MOU signed		International: - N				Vational: -			
No. of patents Applied/Granted		-							
Technology transfer		-							
Extension Activities:		-							
UGC SAP/FIST/Innovative/etc.									

- The Department offers B.P. Ed and M.P.Ed courses. Director of Physical Education is involved in creating, maintaining sports facilities for the University; training and nurturing the sports personnel for the entire university.
- Faculty involve actively in building the capacities of students in sports.
- The department promotes research in physical education.
- The department encourages students to excel in Inter-university, State, National & International level sports events.
- The department has outdoor & indoor stadium.
- The department has a modern fitness centre with sports science facility funded by UGC.


- Faculty must involve in research & research publications.
- Efforts must be made to have swimming pool.
- Modernisation of sports facility for track & field and outdoor games should be undertaken.
- Organise seminars & workshops to motivate and create awareness regarding innovations in sports & games and to preserve traditional and rural sports.
- Can have more MOU with National & international institutions to promote sports & games.

5.4.3. Directorate of Physical Education

Observations:

• This department strives to inculcate appropriate values and qualities require to develop sports persons and Physical Education professional at various level in the University. It is running Bachelor, Post Graduate and PhD programmes in Physical Education. Organised number of coaching camps and inter University tournaments. Established well equipped Gymnasium and well laid Shuttle Badminton in the indoor complex. This department intends to award sports talent scholarships to degree students of the Mangalore University.

- Create opportunities to conduct research on various aspects of Physical Education and Sports.
- Conduct professionally/socially relevant P.G Programmes independently and also in collaborations with other departments .like phycology, Yoga etc.



6.0. CENTRAL FACILITIES

6.1. Centre for Application of Radioisotopes and Radiation Technology (CARRT)

Name of the Department	Centre for Application of Radioisotopes and					
Name of the Department	Radiation Techn	Radiation Technology (CARRT)				
Year of establishment	2012					
Programmes offered	Central Research	Facili	ity			
Centre-in-Charge	Dr. H. M. Somas	Dr. H. M. Somashekarappa				
Sanctioned Intake	Not Applicable	Not Applicable				
Sanctioned faculty positions	Not Applicable					
Present faculty positions	Not Applicable					
Supporting staff	03					
	Not Applicable	Not Applicable				
No. of students currently on rolls	PhD	Inter	nation	nal: -		
	FIID	Natio	onal: 6			
	Equipment: Rs					
Annual grants (2016-17)	Consumables: Rs					
	Library: Rs					
Major research projects (since 2014)	Completed	Completed		Ongoing		
Major research projects (since 2014)	01			01		
Grant received for projects	Completed			Ongoing		
(since 2014) (in lakhs)	386.02			81.70		
	Publications	Inte	International: 11			
	Tublications	Nat	National: 05			
A and amin output of the department	D 1	Inte	International Publishers: -			
Academic output of the department (since 2014)	Books	Nat	National Publishers: -			
(Since 2014)	Conferences/Sen	ninar/	International: -			
	Workshops Attention by faculty	Workshops Attended by faculty		National: -		
PhD awarded (2014-2017)	05					
PhD in Progress	Full time: 06			Part time: 02		
	No. of Citations:			1		
	Range:0-3.1					
T	Average: 0.89					
Impact factor of publications	h-index: -					
	i-10 index (range	e):				
	SCOPUS: 08					

		2014	2015	2016	2017	
Awards/Fellowship/Member academic bodies	ership in	-	-	-	-	
Consultancy Services		-	-	-	-	
Conference/Seminar/Workshops Organised	International	-	1	1	-	
Since 2014	National	01	01	01	01	
Student cleared UGC/CSIR/NET/ KSET/GATE/Etc.(Year wise) Placement percentage (average) (Year wise) Co-curricular/Co-scholastic/Extra- curricular activities/Fest/Meets etc.		Not Applicable				
Activities of Alumni Assoc	iation	Not Applicable				
Syllabus last revised		Not Applicable				
Any other information:- (Since 2014)					
No. of MOU signed		International: 01 National: 02			al: 02	
No. of patents Applied/Gra	nted	-				
Technology transfer		Transfer of C-peptide and ELISA kits to Board of Research in Nuclear Sciences (BRNS) is in progress				
Extension Activities:		-				
UGC SAP/FIST/Innovative/etc.		-				

This facility was established at Mangalore University in association with Board for Research in Nuclear Sciences (BRNS) and the Board of Radiation and Isotope Technology (BRIT). This centre undertakes research and development and provides the awareness on application of radiation and radioisotopes in different fields of science and technology.

Observations:

- This Centre is an active centre for interdisciplinary research and no persons are appointed exclusively for this centre.
- Most of the faculty appointed for USIC have been drafted to work at this Centre.
- From this academic year 2018-19, the Centre has started M.Sc. in Medical Physics. At present 06 students are admitted.
- This Centre developed the technology for C-peptide and ELISA kits to the Board of Research in Nuclear Sciences (BRNS).

6.2. Microtron Centre

Microtron Centre was established in the year 1995 as a regional centre for electron accelerator attached to the Department of Studies in Physics as per the statute framed under section 35(f) of the KSU Act 1976. It is located in a separate building as the housing of the accelerator requires specially designed shielded room in order to 1avoid any increase in the background radiation level of the surroundings.

The Microtron Centre has accelerator room and associated separate equipment and control room along with a laboratory to characterise different samples. It also has a seminar hall with all facilities for research meetings / discussions.

One of the Professors of the Physics Department with experience and expertise in relevant area of Microtron accelerator is heading this facility.

This facility is made available for all researchers from sister universities of the region and national laboratories. The Board of Research in Nuclear Sciences (BRNS), DAE, Government of India has supported the users of the facility with research projects.

Observations:

Microtron Centre has 05 sanctioned positions namely (a) Senior Physicist/Associate
Professor (b) Radiation Physicist/Asst. Professor (c) Technical Assistant/Operator (d)
Laboratory Technician and (e) Attender. However all the positions are kept vacant and
one Professor of the Department of Physics is taking care of the centre alone at present.

- Regular sanctioned positions have to be filled up.
- Required budget may be provided to the centre to organise workshops, seminars etc.

6.3. Centre for Advanced Research in Environmental Radioactivity (CARER)

The Centre for Advanced Research in Environmental Radioactivity (CARER) has been established by Mangalore University through the financial support from the Board of Research in Nuclear Sciences (BRNS), DAE, Govt. of India, and with scientific and technical support from the Bhabha Atomic Research Centre (BARC), Mumbai. The centre is engaged in frontline research on radioecology and environmental radioactivity in collaboration with BRNS, BARC, IGCAR (Kalpakkam) and NPCIL.

CARER is the first AERB-accredited laboratory in the University system in India, which can undertake testing for radioactivity and issue certification for packaged water, food, commodities, etc.

CARER is actively engaged in educating and creating awareness among the general public, college teachers and students about the radiation in the environment, the beneficial applications of radiation and radiation technology, and of the importance of nuclear power for the development of the country. In this direction, CARER is frequently organising public awareness programmes in association with different colleges and institutions.

Training programmes and workshops are organized periodically by CARER for students, research scholars, faculty, project staff of BRNS-funded research projects, and for participants from industries. The participants are trained in environmental sample collection, sample preparation, and low level detection using advanced facilities.

Observations:

- It is an excellent facility of national importance to conduct advanced research study in environmental radioactivity, radiation protection and radio economy.
- This centre extends its advanced facilities to researchers of other Universities.
- It focuses on generating trained human resource in the areas of low level radioactivity measurements and radiation protection.
- It has undertaken several training programmes and established collaboration with several national and international institutions and organisations.
- CARER has signed MOU for research collaboration with renowned institutions such as Lund University and National Institute of Radiological Sciences (NIRS), Japan.

Recommendations:

- This centre should extend collaborative research with conventional universities in India.
- It should organise special educational programmes and create awareness among the general public, college teachers and students about environmental radiation and beneficial applications of radiation to human kind.

6.4. Promotion of University Research and Scientific Excellence (PURSE)

Mangalore University received Rs. 9 crores from the DST for the development of research infrastructure. This Centre is managed by the Project Implementation Group consisting of academicians from all science disciplines and works directly under the leadership of the Vice Chancellor.

This Centre is being used as a Central facility and is equipped with various high end equipment such as X-ray diffractometer, liquid chromatography, Mass spectrophotometer, Amino acid analyser, Field emission scanning electron microscope etc.

Observations:

- The technical support manpower is engaged on contractual basis. No support was made available for construction of buildings and development of civil infrastructures.
- The PURSE lab organised National Workshop on Theory and Practice of Molecular Structure determination using X-ray Crystallography during March 3-5, 1916. The targeted group was research students and professionals from physical, chemical and biological sciences having interest studying the three dimensional structure of the molecules. During March 21-22, 2016 A National Seminar and Workshop on Functional Nanomaterials for Energy, Environment and Health was organised.

- Organizing more training programmes on theoretical and practicals techniques available in PURSE Laboratory.
- More Workshops may be conducted by inviting experts and technicians from equipment suppliers to provide an in depth, vivid demonstration use and applications of DST-PURSE Laboratory facilities to students and faculty.

6.5. University Science Instrumentation Centre (USIC)

USIC is a central facility and houses sophisticated analytical instruments. Its main objective is to provide services to all researchers and students of Science departments in the University and its Constituent Colleges and PG Centres.

Observations:

- Two regular Professors and Eight Technicians are working in this centre.
- New M. Sc. course in Medical Physics has been started from academic year 2018-19.
- Prof. H. M. Somashekarappa in association with other science departments established a
 Central Research Facility "CARRT" Centre for Application of Radioisotopes and
 Radiation Technology in collaboration with BRNS and BRIT and functioning from
 2010 11.
- Prof. N. Karunakara, faculty of USIC to start with, established a Central Research Facility – "CARER" centre for Advanced Research in Environmental Radioactivity in collaboration with BARC, BRNS, NPCIL and functioning from 2014 - 15.

- The committee suggests that the PURSE may be merged with USIC, as the former doesn't need a formal organisational structure.
- Training programmes and workshops/seminars should be organised regularly for Laboratory staff and research scholars of the University in focused areas.
- The facilities of this centre should be extended to all research fraternity from nearby institutions at a very affordable cost.

6.6. Computer Centre

The computer centre was started under UGC Special assistance programme with main objective to provide computational services to various Academic/Administrative departments. It is structured in such a way to impart training programme on computer related areas and its applications to faculty, students, and researchers and administrate staff of the University.

Observations:

• This centre is equipped with two Cyber Labs with 110 computer systems all with internet connectivity. It is manned by a team of qualified professionals under the Supervisors of a Professor from Computer Science department. This Central facility is also maintaining Wi-Fi networking and campus wide surveillance systems and RF connectivity.

Recommendations:

• The centre should be upgraded from time to time to provide the best computational infrastructure in the University.

6.7. Health Centre

The Centre was established in 1980 to provide basic medical facilities to the students and staff of the University. Medical lab facilities have been created to provide routine pathology laboratory investigations to its beneficiaries. Separate Budgetary allocations are made for producing medicines to all sections of the people in the University.

Observations:

- A dental unit run by K. S. Hegde, Dental College has been setup at the Health Centre where basic dental treatment is provided to patients at nominal change.
- Medical reimbursement facilities are provided to all permanent employees of the University.

- The centre may be renamed as Wellness Centre.
- Organise Health Education programmes for all stake holders of the University.
- Can be upgraded for inpatient facility.
- Preliminary health check-up to all the students of the University at the beginning of the academic year and necessary treatments are advised.

6.8. Directorate of Distance Education

This University has launched Correspondence Education programmes as per National Education Policy in order to reach higher education to all sections of the society.

Observations:

- University through this directorate offers various UG and PG courses under Distance Education mode (BA, B.Com, MA, M.Com) and supplies study materials.
- It conducts contract classes at various study centres recognized by the University.

- Establish networking of learners and knowledge practitioners by means of Information Communication Technology.
- Collaborate with national and international organization to promote excellence in nonformal education.
- Introduce new courses to suit the demands of emerging new professions in a fast changing society.

6.9. Internal Quality Assurance Cell (IQAC)

Observations:

- The Internal Quality Assurance Cell is quite a vibrant body with exclusive building space, well-furnished and equipped with computers and office gadgets.
- There is a Professor who is the Director in charge sparing his valuable time in the day to day functioning of IQAC.
- The IQAC is regular and rigorous in ensuring quality initiatives.
- Allocation of dedicated secretarial staff (five of them) is a commendable feature.
- It has all the potential to become a model IQAC in the near future.

Recommendations:

- One more middle level faculty can be assigned to assist the Director in charge, on a part time/in charge basis.
- The IQAC machinery may take pro-active steps to get the academic ambience improved.
- All quality initiatives of the faculty be appropriately incentivised. The IQAC may take a participatory role in the process.

6.10. College Development Council

The Committee is given to understand that the College Development Council is engaged in facilitating exercise where it has catered to the academic needs of the affiliated colleges. Its service extended to the colleges in general and teacher of all categories in particular is appreciable.

6.11. Prasaranga


Prasaranga was established in 1990 as a publication wing of Mangalore University. It was commissioned with the objective of imparting awareness and knowledge among the students, scholars and public at large.

Observations:

Prasaranga has been conducting lectures by the experts within the jurisdiction of rural
and urban areas of Dakshina Kannada, Udupi and Kodagu Districts, and bringing out
lecturers in the form of books, under Mangala Extension Lecture Publication Series. This
division has published text books for the degree students under the Mangala Text Books
Series.

Recommendations:

• It can start monthly Journal, publishing research work of the University.




7.0. LIBRARY

Library is kept open from 9 a.m. to 8 p.m. during working days and 10 a.m. to 5.30 p.m. during vacation, Sundays and Second Saturday. During these working hours library is facilitating the library users to borrow/return books, renewal of books, reprographic services, press clipping, reference services, UGC Infonet Online services, remote access, Wi-Fi facility etc.

Library provides access to 23 full text databases and 2 bibliographic databases and through these databases users can access 8500 + peer reviewed journals for academic and research purposes.

The University has signed Memorandum of Understanding (MOU) with INFLIBNET centre for Shodhganga a National repository set up for electronic version of theses and dissertations submitted by students and research scholars of Mangalore University. The University has digitized and uploaded all the theses and dissertations submitted to Mangalore University since 1980. Electronic Theses and Dissertations (ETD) Lab has established in 27th May 2016 for digitization of theses under Shodhganga project for Mangalore University. It involved digitization of 1087 theses & 130 dissertations. At present, the library has uploaded 1217 theses to Shodhganga and the same has been uploaded to the Open source digital library software DSpace available in the Mangalore University Library.

Complete automation of a library functioning can economise the present liability of manpower and cumbersome procedures.



8.0. CHAIRS AND ENDOWMENTS

From the presentations made by the Co-ordinators of various Endowment Chairs, it was gathered that more than 75% of them are suffering from lack of funds as well as inputs from the respective Advisory Councils in addition to inadequacy of research as well as staff. Therefore, the advisory councils have to be activated in order to take the Chairs and Endowments to action so as to fulfil their objectives. Further, the committee felt that in future before accepting grants and donations from various sources, the University will have to critically examine the feasibility of objectives set forth by the donors.

The committee also recommends that among the available chairs/endowments, any of those suffering from paucity funds or procedural hurdles to conduct programmes envisaged, need to be revisited.

There are 13 in numbers and include the following. Among them, the Yakshagana Study Centre is a unique facility in the field of the Yakshagana of the region. The Kodava Samskrithika Adhyayana Peetha has done a good job of Kodava-Kannada equivalent dictionary.

	Chairs		Co-ordinator
1.	Dharma Nidhi Yoga Peetha	:	Prof. K. Krishna Sharma
2.	Ayurveda Bhushana M.V Shastry Memorial Chairs in Ayurveda Sanskrit	:	Dr. K. R. Chandrashekar
3.	Vijaya Bank Chair on Ecology and Environment Studies	:	Dr. Sreepada K. S.
4.	Sri Dharmasthala Manjunatheshwara Tulu Peetha	:	Dr. B.Shivarama Shetty
5.	Chair in Rural Banking and Management	:	Dr. Mustiary Begum
6.	Sri. N.G. Pavanje Chair in Fine Arts	:	Dr. K. Krishna Sharma
7.	Kodava Samskrithika Adhyayana Peetha	:	Dr. Meenakshi M. M
8.	Sri Ambigara Chowdaiah Adhyayana Peetha	:	Dr. Nagappa Gowda
9.	Dr P Dayananda Pai and Sri P Sathish Pai Yakshagana Study Centre	:	Dr. Dhananjaya Kumble

- 10. Jaina Kavi Ratnakaravarni adhyayana Peetha
- 11. Brahmashri Narayana Guru Adhyayana Peetha
- 12. Diocesan Chair in Christianity
- 13. Corporation Bank Chair in Bank Management

- : Prof. Somanna
- : Sri Muddu Moodubelle
- : Dr. Gerald Santhosh D'Souza
- : Prof. Arabi.U



9.0. ADMINISTRATIVE OFFICES

9.1. Registrar and the Administration

The Administrative Offices/Sections coming under the authority of Registrar include:

- Academic Section
- Administrative Section
- Establishment Section
- General Section
- Planning, Monitoring and Evaluation Board
- Syndicate Section
- SC/ST Cell
- Legal Cell

The above Administrative sections are mostly structured on the patterns of what is available in several State Universities.

The appointment of Registrar at present is made directly by the State Government. A due process of advertisement and Selection Committee be observed, with the respective Vice-Chancellor as the chairman of the Selection Committee. A panel of three names can be recommended to the State Government (or Syndicate) for final selection. This procedure is followed in most of the States. The physical facilities of Administrative Sections have been aesthetically designed. Every staff member is provided a cubical with a computer. Thanks to LAN every staff has access to files of other sections also. In case any sections/staff is deprived of access, it may be provided. This is a pre-condition for a transparent, effective E-Governance.

A culture of delegation of powers from one officer to another, with a written specified accountability may be nurtured among the Officers and Staff. This culture would eventually facilitate de-bureaucratisation of the university machinery.

9.2. Registrar (Evaluation)

Salient features of Section:

Mangalore University examination section is continuously progressing by adapting the available latest technology and the best practices. Some of the major reforms are as follows.

- The Ledger Copy, Marks card having the students colour photograph are sent to the respective Colleges.
- To improve the productivity the university has provided a desktop to all the employees of the section.
- The university started a new "Tatkal Scheme" for issuing the Degree Certificate wherein a student is entitled to get the Degree Certificate within a day's time.
- All the services are being provided by the section within the 'SAKAALA' time limit.
- improved security features in packing of question paper

Digital Initiatives

- Student data is directly imported from the Online Admission Data
- Exam Registration and the IA marks entry are being done online.
- Examination Admission Cards are issued directly to the colleges through online.
- For valuation the answer scripts of all the courses are coded.
- The coding of the answer book is done completely automatic by using printers which
 have the capability of printing codes directly on the answer scripts, hence reduces the
 mistakes that would happen in manual process.
- A Pre-printed OMR is generated for each of the bundle containing 15 answer booklets, where the valuators enter the marks after valuation.
- The OMR verifiers are appointed at each of the valuation centres to check the OMR entries.
- The entered OMRs are scanned and the decoding happens internally without any manual intervention then the marks are posted to the proper students automatically.
- Within a few days after completion of the valuation the results are processed and published Online.
- The university is providing the facility of online documents verification for verification of their marks card and degree certificates.

9.3. Finance Office

9.3.1. Financial Management

Some key Aspects:

The following information relating to amounts under audit objections (both minor and major), details of corpus amounts in banks, salary amount given to guest faculty, total academic expenditure and details of expenditure on student support programmes have been provided by the finance section.

There are over 120 pending objections relating to financial matters raised by Government Audit. During the last 3 years some 27 objections were settled.

Corpus amount added during last 4 years

Sl. No.	Name of the Peetas	Name of the Bank	Amount	Year of Establishment
1	2	3	4	5
1.	Mahakavi Ratnakara Varni Peeta	SBI Mangalagangotri	1,00,00,000.00	2014
2.	Brahmashree Narayana Guru Study Centre	Karnataka Bank Mysore	1,00,00,000.00	2015
3.	Konkani Study Centre	Axis Bank Thokkottu Syndicate Bank Derebail Syndicate Bank Derebail	1,00,00,000.00 75,00,000.00 25,00,000.00	2016
4.	Beary Study Peeta	Vijaya Bank, Konaje	30,75,000.00	2017
5.	Nehru Chinthana Kendra	Vijaya Bank, Konaje Union Bank of India, Deralakatte	2,00,00,000.00 1,00,00,000.00	2017
6.	Prof. B. Thimme Gowda Endowment Lecture	-	1,42,000.00	2013
7.	Silver jubilee commemorative Endowment Lecture	-	1,00,000.00	2013
8.	Prof. K.K. Vijayalakshmi Memorial Endowment Lecture	-	3,50,000.00	2018

Total academic expenditure, excluding salaries:

SL. NO	EXPENDITURE	April 2018 - Oct 2018	2017 -18	2016 -17	2015 - 16	2014 - 15	2013 - 14
1	Administrative Expenses	1588,79,699.32	2392,41,635.74	2437,76,920.57	1990,23,601.35	1340,81,557.07	1100,59,773.00
2	Examination Activities	719,21,583.50	1382,64,980.00	1327,52,594.94	968,15,067.00	890,10,582.00	768,01,846.00
3	Correspondence Course	59,22,760.00	135,52,507.20	73,90,806.00	51,54,482.00	41,21,773.36	40,48,635.74
4	Constituent Colleges	206,77,247.00	442,77,819.00	381,02,209.00	335,55,690.40	206,42,902.00	176,69,690.00
5	P.G. Departments	181,32,694.00	500,47,203.00	435,32,624.00	267,81,818.00	143,52,778.00	139,14,917.00
	TOTAL EXPENDITURE	275533983.82	485384144.94	465555154.51	361330658.75	262209592.43	222494861.74


Total research grants given to the scholars from University funds: (in Rupees)

Minor Research Project: 2016-17 - 20,43,445.00

2017-18 - 42,800.00 2018-19 - 86,009.00

Total funds spent on student support services from university funds: (in Rupees)

SL. NO	STUDENT SUPPORT EXPENSES	April 2018 - Oct 2018	2017 -18	2016 -17	2015 - 16	2014 - 15	2013 - 14
1	Laboratory Expenses	114,22,004.00	392,49,819.00	405,51,585.00	240,42,245.00	64,32,488.00	27,16,034.00
2	Sports	30,86,206.00	23,01,424.00	31,00,531.00	107,67,612.00	72,73,572.00	59,37,799.00
3	Book & Journals	73,33,993.00	124,73,368.00	106,75,136.00	128,26,072.00	152,72,059.00	127,99,942.00
4	Guest Lecturer	282,80,598.00	478,40,213.00	460,38,815.00	347,60,789.00	204,46,685.00	182,57,289.00
	TOTAL	50122801.00	101864824.00	100366067.00	82396718.00	49424804.00	39711064.00



10.0. POST-GRADUATE CENTRE AT CHIKKA ALUVARA

Post-Graduate Centre of Mangalore University, is situated in Chikka Aluvara, Somwarpet Taluk, Kodagu, was established in the year 2014 at Chikka Aluvara. M Com and MSW courses were started with the admission of 30 and 12 students respectively. Two departments, Microbiology and biochemistry are well established with required infrastructure offering M Sc programmes. Besides the following courses are also being offered with the help of only guest faculty.

Courses Offered:

- MSW
- M Com
- M A Kannada
- M A History
- M A Political Science
- M Sc Botany

The campus has hostel facility for girls and boys, transportation facility (Two buses) for the faculties and students. The campus has also Wi-Fi connectivity and Library facility.

10.1. Department of Biochemistry

Name of the Depar	tment	Biochemistry				
Year of establishm	ent	2003				
Programmes offere	ed	M.Sc. in Biochemistry, PhD in Biochemistry				
Chairpersons (2014	4 to 2018)	Dr.K.S. Chandrashekharaiah Prof. Manjula Shantaram				
Sanctioned Intake	General	16				
for Biochemistry	Partially Self financing	10				
Sanctioned faculty positions		Assistant Professor: 04		ssociate fessor: 01	Professor: 01	
Present faculty pos	itions	Assistant Professor		ssociate rofessor	Professor	
	Direct Recruitment	04		01	01	
CAS		-		-	-	
Guest Lecturers		-				
Adjunct Professor		01				
Supporting staff		04				
			International: -			
		August 2018	National: 18			
No. of students cur	No. of students currently on rolls		Inter	rnational: -		
	,	August 2018	Nati	onal: 12		
		PhD	International: 01			
				National: 29		
		Equipment: Rs.4,00,000				
Annual grants (201	6-17)	Consumables: Rs.4,50,000				
		Library: Rs.1,00,000				
Major research pro	iects (since 2014)	Completed	Ongoing			
pri resouren pro		07	-			
Grant received for		Completed	Ongoing			
(since 2014) (in lab	khs)	-		-		
		Publications	Inter	rnational:70		
		T doneditions	Nati	onal:10		
Academic output o	Academic output of the department		Inter	national Pu	blishers: 01	
(since 2014)		Books	National Publishers: -			
		Conferences/	ı	Internation	nal: -	
		Seminar/Workshops		OS National:50		
M.Phil/PhD award	ed (2014-2017)	Attended by faculty 04				
will im/i iiD awalu	Cu (201 1- 2017)	 				

PhD in Progress			Full time: 05 Part time: 04				
			No. of Citations: 500				
			Range: 10				
Impact factor of publications		Average: 20					
impact factor of publicative	Olis		h-index: 15				
			i-10 index (r	range): 20			
			SCOPUS: -				
			2014	2015	2016	2017	
Awards/Fellowship/Membership in academic bodies		-	-	-	ICMR Post Doctoral Fellowship		
Consultancy Services		-	-	-	-		
Conference/Seminar/	Interr	national	-	-	-	-	
Workshops Organised Since 2014	Natio	nal	01	-	-	-	
Student cleared UGC/CSI KSET/GATE/Etc.(Year w		7/	01	02	02	02	
Placement percentage (av (Year wise)			80%	85%	88%	83%	
Co-curricular/Co-scholast Extra-curricular activities		leets etc.	-	-	-	-	
Activities of Alumni Asso	ociation	1	-	-	-	-	
Syllabus last revised			2016				
Any other information:-	(Since	2014)					
No. of MOU signed Internatio		onal: - National: -					
No. of patents Applied/Granted -							
Technology transfer -		-					
Extension Activities:		-					
UGC SAP/FIST/Innovative/etc.							

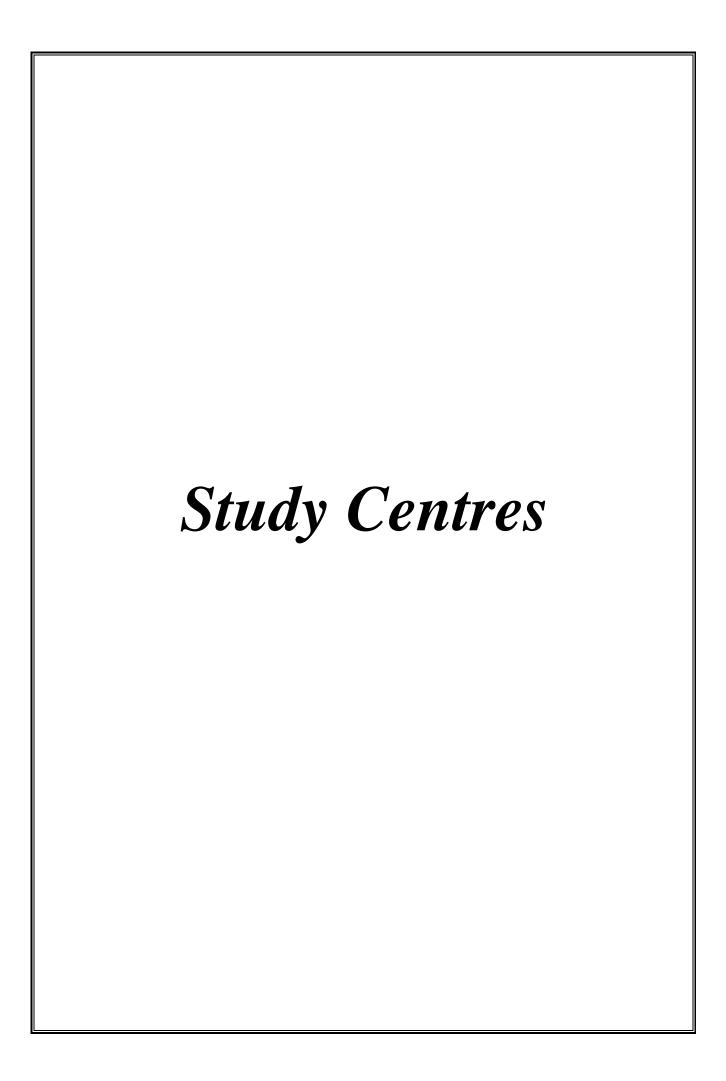
10.2. Department of Microbiology

Name of the Department		Microbiology				
Year of establishme	ent	1997				
Programmes offere	ed	M.Sc. in Microbiology, PhD in Microbiology				
Chairperson		Dr. K. C. Pushpalatha				
Sanctioned Intake	General	16 + Extra 10				
for M.Sc	Partially Self financing	10				
Sanctioned faculty	Sanctioned faculty positions			sociate essor: 0	Professor:1	
Present faculty positions		Assistant Professor		sociate ofessor	Professor	
	Direct Recruitment	03	01			
	CAS				01	
Guest Lecturers		01				
Adjunct Professor		-				
Supporting staff	Supporting staff		ry non t	eaching sta	ff	
		PG 1 st year		International: -		
					13	
No. of students cur	rently on rolls	PG 2 nd year PhD		International: -		
110. of stadents car	ionity on tons			National: 14		
				International: 03		
				National: 09		
		Equipment: Rs.5,00,000				
Annual grants (201	6-17)	Consumables: R	s.4,00,0	00		
		Library: Rs.1,00,000				
Major research pro	iects (since 2014)	Completed			Ongoing	
wiajor research pro		03		01		
Grant received for		Complet	ed		Ongoing	
(since 2014) (in lake	ths)	1.65	T		46.71	
		Publications	Interna	tional: 31		
			Nation			
Academic output o	Academic output of the department			tional Publ		
(since 2014)				nal Publishers: -		
		Conferences/Seminar/		Interna	tional: -	
		Workshops Attended by faculty		National: 30		
M.Phil/PhD award	ed (2014-2017)	01				

PhD in Progress		Full time: 11 Part time: 04					
		No. of Citations: -					
		Range: 03					
Impact factor of publications		Average: 05					
		h-index: -					
		i-10 index (ra	nge): -				
		SCOPUS: -					
_		2014	2015	2016	2017		
Awards/Fellowship/Membership in academic bodies		-	-	-	-		
Consultancy Services		-	-	-	-		
Conference/Seminar/ Workshops Organised	nternational	-	-	-	-		
	ational	01	-	-	-		
Student cleared UGC/CSIR/N KSET/GATE/Etc.(Year wise)		-	-	-	-		
Placement percentage (averag (Year wise)		60%	65%	55%	65%		
Co-curricular/Co-scholastic/E curricular activities/Fest/Meet		-	-	-	-		
Activities of Alumni Associat	ion	-	-	-	-		
Syllabus last revised							
Any other information:- (Sin	nce 2014)						
No. of MOU signed		International: - National: -					
No. of patents Applied/Granted		-					
Technology transfer		-					
Extension Activities:	-						
UGC SAP/FIST/Innovative/et	cc.	-					

Observations and Recommendations:

• The Post Graduate Centre at Chikka Aluvara, has programmes that need to be consolidated in coming years. One of the pressing problems of the Centre is transportation to faculty and students. This P.G. Centre also needs a Cafeteria as it is located 17 km. from Kushal Nagar. The Committee is of considered opinion that the University shall not open new P.G. programmes until and unless the existing ones are fully functional with adequate faculty and staff.



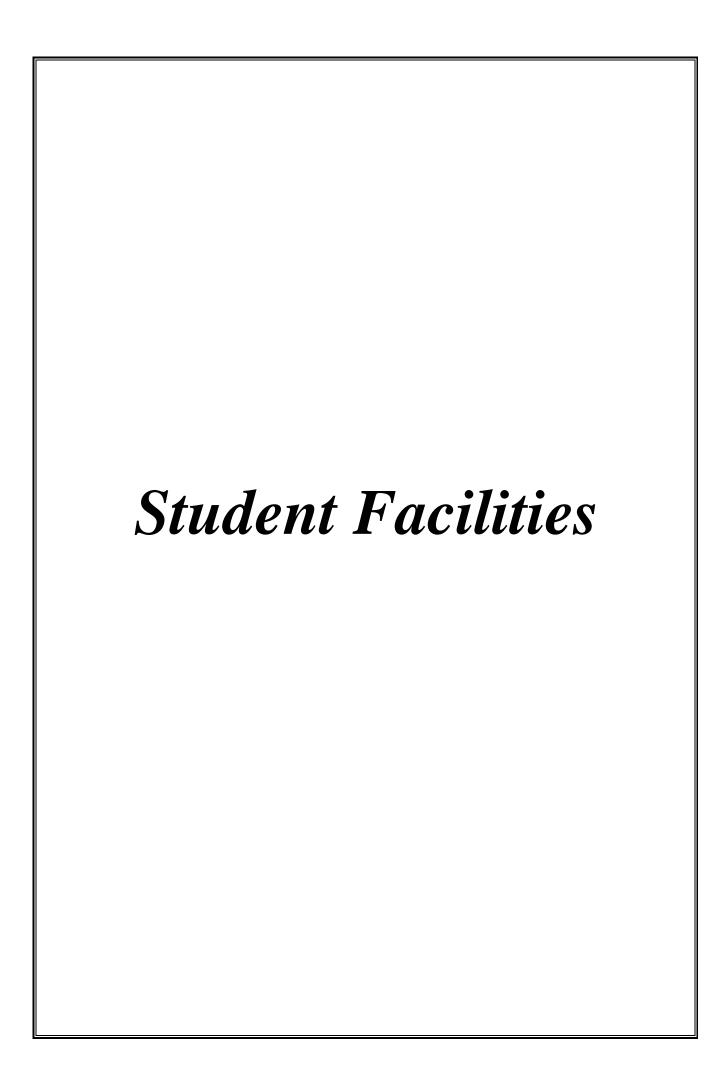
11.0. STUDY CENTRES

There are five study centres and 13 chairs. The five study centres include Dr. B. R. Ambedkar Study Centre, Centre for Social Exclusion and Inclusive Policy, Centre for Women's Studies, Nehru Chinthana Kendra and Kanakadasa Samshodhana Kendra.

Observations:

- The Ambedkar Study Centre has brought out some good publications and a major research project was completed from ICSSR funding. As of now the centre is in difficulty for want of timely release of funds by UGC. Another UGC sponsored centre for Social Exclusion and Inclusive Policy also is dormant for want of funds.
- Simultaneously, the centre for Women Studies which had some record of activities and research projects is not in a position to continue its pace. Centre for Nehru Studies sponsored by the State Government has taken off well with a systematic beginning. The Kanakadasa Samshodhana Kendra is one of the best run centres, regular in its activities. Research programmes are carried out without bench mark of funds.

- As many of the study Centres are not regularly funded, as envisaged/ assured the funding agencies, the University should take a final call and decide on the continuance of these Study Centres.
- The University should be cautious in opting for any Study Centre and it should ensure the recurring support from the funding agencies in unequivocal Germs.
- The recruitment of faculty and experts for the Study Centres should ensure that very eminent and highly accomplished scholars are selected, preferably on contract or postretirement emeritus status.



12.0. STUDENT FACILITIES

12.1. University Employment Information and Guidance Bureau

Nature of the Work:

Employment registration for those who have completed Post-Graduates and Professional Courses, Conducting Guidance programmes graduate students of various Colleges, arranging Campus Interviews for PG students.

Observations:

• The Bureau has turned out to be a white elephant. The record of training and placement are not quite impressive. There is little correspondence between the Bureau and current employment scenario.

- Conduct career seminars to create awareness among the student on career opportunities and skill development.
- Eminent resource persons may be invited to train the students on techniques of facing various interviews and personality developments, collect and disseminate the information on job opportunities, education training opportunities, scholarships and fellowships on regular basis.

12.2. Directorate of Student Welfare

Observations:

This centre was established to oversee all the welfare activities of students and to provide
a forum for participation of all the students in various cultural and other academic
activities. A separate International Student Centre has also been established to look after
the welfare of foreign students.

Recommendations:

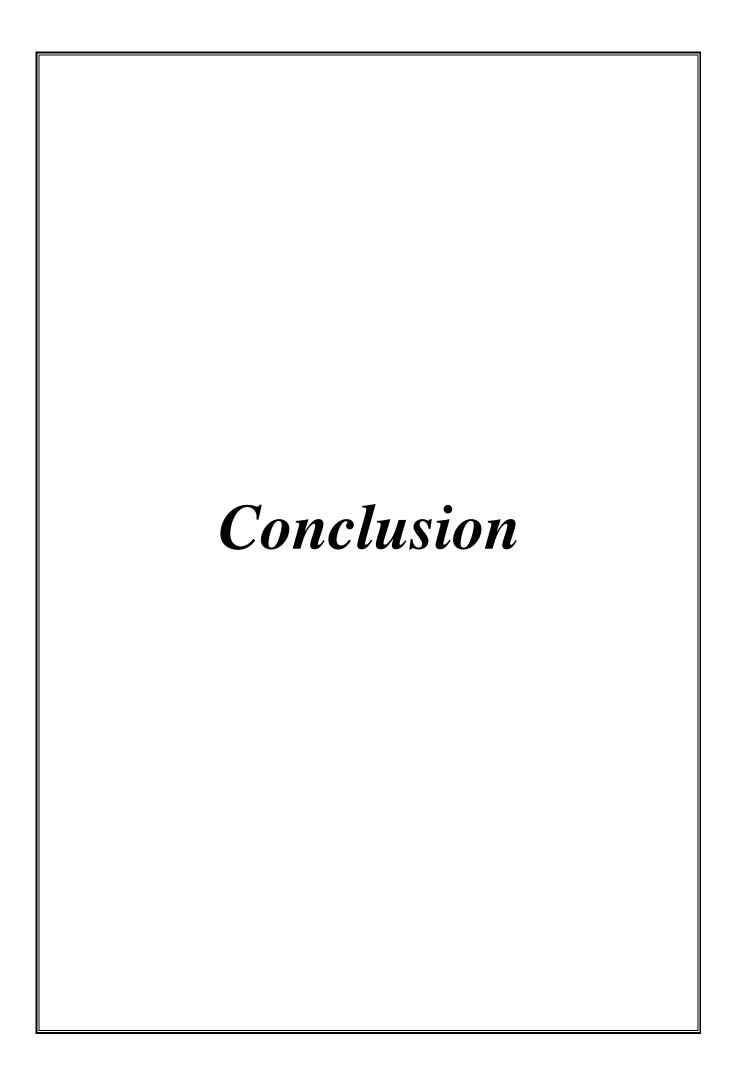
- Co-ordinate Student Council, Alumni activities more effectively.
- More number of annual campus cultural festivals should be organised.
- Hostel accommodation should be provided to foreign students on the campus.

12.3. Hostels

Observations:

• There are three men's hostels, three women's hostels (including one working women's hostel).

- As the women students account for more than 80% of the total students and as such the capacity for women students is not able to cope up with growing demand (expected to increase in the coming years). Here is a felt need for a couple of more Women's Hostels.
- The facilities in the hostels include Wi-Fi connectivity, solar systems, CCTV surveillance, and GYM.
- The hostellers may also be given the facility of skill upgradation, soft skill development by arranging trained personnel.



13.0. CONCLUSION

13.1. Overall Recommendations

- The University departments be made academically autonomous, with freedom to frame syllabi/curricula of their own, and be treated differently from affiliated colleges. At present, the University departments are placed on par with affiliated colleges, with little scope and liberty for offering updated curricula in cutting-edge areas utilising the specialisations/expertise of university faculty. The examination system can be digitised and the results could be expeditiously announced in the University departments (This model has been working well in some of the States).
- Proliferation of new courses in a Department where the existing programmes suffer from faculty/facility inadequacy be avoided. Consolidation of ongoing programmes be given the top priority, before venturing into new programmes.
- There is a serious shortage of regular faculty at present, with more than 50 % being the guest faculty. The situation needs to be remedied at the earliest. A prior, the University has to take care of its teaching responsibility.
- The Government be apprised that transferring Government colleges to the University must accompany significant financial support for a period of five years.
- Appointment of Officers of the University be made without a long time lag. The fact that regular Finance Officer has not been appointed/deputed by the Government for more than 12 years now is not a healthy practice, to say the least.
- The mid-level Officers downwards be given professional training on IT applications, administrative practices and decision making processes.
- Periodical review of different administrative units by professional/financial/technical
 experts would help the system shed obsolete and redundant practices (For instance, the
 salary of staff in the University Library is around five times the expenditure incurred on
 acquisition of learning materials). This great anomaly must be rectified.
- Scope for economising expenditure and avenues of surplus generation should be explored
 on a continuous basis (Eg. Scope for surplus generation seems to be there in the
 Evaluation unit).
- The costly and sophisticated equipments available in the five central facilities deserve
 to be fully utilised. Efforts be made to disseminate the information to the prospective
 users.

- Progressive adoption of E-Governance and office automation be expedited. This should result in more transparent and efficient administration leading to better governance.
- The online feedback on curriculum and faculty performance (with high coverage of over 90%) is commendable. But the results of feedback must be logically followed up, including sharing the information with the stakeholders, sensitising them for corrective actions/strategies. Appropriate incentives for better performers among faculty/staff be considered.
- As the PG Centre is located fairly closer to the University (within 120 km), duplication of programmes be avoided. Resource sharing, including online use of library facilities be optimally planned.
- Mindless proliferation of Centres/Chairs be avoided. At present almost all the 15
 Chairs are inactive and non-productive for some reason or the other. The University has
 to think aloud before establishing new Chairs.
- The student support services be strengthened, especially in the acquisition of soft skills, leadership qualities, communicative skills, career guidance and campus placements. Arrangements for deploying an exclusive officer for this portfolio could be considered.
- The Language Lab in English Department be expanded as a Central Facility and be utilised fully by students/faculty by providing adequate number of trainers.
- As the University is endowed with rich flora and fauna, a comprehensive Inventory of flora and fauna be prepared.
- A Green Audit of the University be systematically conducted every three to five years to sustain a lush green campus.
- The First Grade College (undergraduate college) located in the campus may be shifted to a different locality. Secondly, five-year integrated PG programmes can be introduced in certain disciplines.
- Some of Similar Central facilities could be merged to minimize operational/manpower costs (eg., PURSE and USIC can be merged).
- Employment Information and Guidance Bureau could be fully revamped as a skill centre to enrich and train the students in career skills.

- Efforts towards establishing innovative incubation centres may be made.
- Inter-disciplinary programmes of teaching could be encouraged harmonising academic interaction of related disciplines.

Note:

Besides the above mentioned overall recommendations, specific recommendations for each Department have been given in respective places. These may also be taken into consideration.

Prof. K. N. Reddy Member (External)

Prof. C. Thangamuthu Member (External)

Prof. Bhoja Poojary Member Prof. K. Bhaskar Shenoy

Member

Prof. Jayaraj Amin Member

Prof. Monika Sadananda Member

Prof. S. N. Hegde Chairman (External)

Prof. K. R. Chandrashekar Member Secretary

Prof R Shashidhar

Member

Prof. Kishore Kumar C. K.

Member

Annexure I - Notification

Phone: 0824 - 2287276 Fax: 0824 - 2287424

MANGALORE



UNIVERSITY

(Accredited by NAAC with 'A' Grade)

No.MU/DEV/20/2017-18/D5

Office of the Registrar Mangalagangothri- 574199 Date: 18,09,2017.

NOTIFICATION

Sub: Constitution of Committee for preparing Academic & Administrative Audit Report – reg. Ref: The Vice-Chancellor's approval dated 16.09.2017.

The committee consisting of the following members is hereby constituted for preparing academic and administrative audit report of Mangalore University as per the UGC scheme of academic and administrative audit for Universities.

1) Prof. S.N. Hegde,
Former Vice-Chancellor,
University of Mysore
"VIDWATH"
No.24371, Hi Tension Double road
Near Canara Bank, Vijayanagar IInd Stage
Mysore – 570012

Chairman

 Prof. C. Thangamuthu, Former Vice-Chancellor, Bharathidasan University No.43, 6th Main Road Laxminagar Extension Porur Chennai – 600116 Tamilnadu. Member

Prof. k. Chidananda Gowda
 Former Vice-Chancellor
 Kuvempu University
 No.3004, 'Udaya Ravi'
 5th Main, 12th Cross
 Vani Vilasa Puram, Mysore – 570002.

Member

 Prof. R. Shashidhar Department of English Mangalore University Mangalagangothri. Member

Member

 Prof. K. Bhaskar Shenay Department of Applied Zoology Mangalore University Mangalagangothri. Member

Member

 Dr. Monica Sadananda Associate professor Department of Bioscience Mangalore University Mangalagangothri. Member

Prof. Jayaraj Amin
 Department of Political Science
 Mangalore University
 Mangalagangothri.

Member

 Dr. Kishore Kumar C.K Department of Physical Education Mangalore University Mangalagangothri. Member

 Prof. K.R. Chandrashekar Coordinator, IQAC Mangalore University Member Secretary

By order,

Sd/-REGISTRAR.

To,

The above Concerned – along with the copy of scheme of Academic and Administrative Audit.

Copy to:

- 1. The Deputy Registrar, Registrar's Office, Mangalore University.
- 2. All Assistant Registrar, Registrar's Office, Mangalore University.
- 3. The Superintendents of all sections under Registrar' Office, Mangalore Universit
- 4. P.S. to Vice-Chancellor/P.A. to Registrar, Mangalore University.

Annexure II - UGC Guidelines

Scheme of Academic and Administrative Audit for Universities.

1.0.0 BACKGROUND

1.1.0

Universities are autonomous organizations, expected to function in a democratic way so as to foster innovative academic ideas and generate new knowledge and adapt to ever changing environment. They are therefore expected to adopt open and transparent approach in organizational management. However in practice the management of universities is not very conducive to promotion of academic excellence.

1.2.0

In a situation like this, academic excellence is neither nurtured nor preserved, but very often, academic norms are being violated and neglected. In order to maintain academic and administrative discipline, a system of academic and administrative audit will function as a monitoring and evaluation mechanism for academic programmes and administrative functioning of the university and will play an important role in the development of university. Even though there exists of financial audit in universities to maintain and monitor financial discipline to certain extent, no such mechanism exists in our universities for monitoring academic activities or administration. A scheme of Academic and Administrative Audit is therefore, required to be introduced in our universities.

2.0:0 THE SCHEME

2.1.0 OBJECTIVE

To monitor the implementation of academic norms prescribed by the university bodies, State/Central Government, University Grants Commission etc. and to prevent violation of academic norms in the universities, and also to see that the administrative effectiveness becomes conducive for academic development of universities.

2.2.0 THE PROCEDURE

A Committee consisting of 8-10 members of teaching staff and education administrators may be appointed by the Vice-Chancellor as Academic and Administrative Audit Committee. This Committee should be headed by eminent Professor or by a Senior Professor who is not holding any administrative post. Educational Administrators be drawn from other institutions or reputed retired person. One or two elected teachers representatives may be included in a committee. The committee should give representation to major faculties. In case found suitable, one or two experts from, neighboring university or from State/Central Government or State Council of Higher Education or UGC may be appointed. One of the teachers may be appointed as member-secretary of the committee.

2.3.0

The committee should be appointed every year at the end of academic year. The committee should spend minimum one week and maximum two weeks to visit various departments of universities, depending upon the number of university departments, meet teachers and student representatives as well as administrative staff, check timetables, academic and administrative records etc. The committee may give a report, covering the following points, to know whether the academic and administrative norms were followed or not, after going through the academic and administrative records.

Working days (for instruction, for research)

Working hours

Time-table

Utilisation of class-rooms

Utilisation of library

Utilisation of services of teachers 1 400000

Utilisation of computers -

Utilisation of equipments

Utilisation of research facilities and research manpower ---

Admission criteria and procedure

Student attendance

Curriculum (whether revised, covered etc)

Qualification of teachers as per University Grants Commission regulation

Workload of teachers

Performance appraisal of teachers

Research quality publications

Utilisation of other facilities, like gymkhana, play ground etc

Examinations (whether conducted in time, results declared in time, certificate degrees given in time, complaints if any)

Administrative Structure

Admission Procedure

Procedures for various activities concerning students, teachers, scholars, non-teaching staff etc.

Decision making process.

Utilisation of Administrative facilities, effectiveness of administrative structure. Any other matter relating to academic standards may also be included in the report.

2.4.0

The report of the **Audit Committee** may be placed before the Governing Bureau/ Management Council/Executive Council and Senate and relevant findings can be communicated to the concerned departments, individual teachers for compliance. A copy of the report be submitted to University Grants Commission and State/Central Government.

The university having affiliated colleges may also constitute Audit Committees for colleges on similar lines to each college.

2.5.0

The State Government may also set up Academic and Administrative Audit mechanism for State level on similar lines. The State level Committees may use the reports of individual universities and also see whether the compliance has been done by the concerned university.

2.6.0

The University Grants Commission may send Visiting Committees at the beginning of every plan period which may also take note of the reports prepared by the audit committees at university and State level.

MANGALORE UNIVERSITY MANGALAGANGOTHRI-574199

Annexure - III - IQAC data collection formats I & II

$\underline{PROFORMA-I}$

- 1. Name of the Department:
- 2. Courses offered in the Department:
- 3. Self-financing Courses (if offered in the Department):
- 4. Details of Student strength in the Department (Course/ Programme-wise):

			2016-17				
Course		I/II Semester			II	I/IV Semes	ster
		SC/ST	Gen.	Total	SC/ST	Gen.	Total
	Male						
	Female						
	Total						

5. Teaching Staff:

Presently Working	Number	Sanctioned Strength	Number
Professors		Professors	
Associate Professors		Associate Professors	
Assistant Professors		Assistant Professors	
Guest Lecturers			

6. Supporting Staff:

Cadre	Number

7. Annual Grant (2016-17)

Head	Grant (Rs.)
Equipment (if applicable)	
Consumables (if applicable)	
Library Grant (Books & Journals together)	

8. Number of Research Scholars

Full Time	Part Time	Total

9. Academic output of the department (Numbers only) (Enclose Detailed list separately)

	Resea	ırch	Во	oks	Presentations		Conferences/		M.Phil/
	Papers/ R	Reports/			in		Seminars/		Ph.D.s
	Monogi	raphs/			Confere	ences/	Worksh	ops	Produced
	(Exclu	ding			Semir	nars/	Organi	sed	
	Popu				Workshops				
	Artic	les)							
	I.N.	N.	I.N.	N.	I.N.	N.	I.N.	N.	
Till Dec									
2014*									
2015									
2016									
2017									
Total									

*Period: 1st January to 31st December 2017

I.N - International.

N - National

10. Details on	Impact	factor of pub	olications	s (2017):		
Range		Average		h-index	Nos. in SCOPUS	

11. Details of Research Projects:

Title of the	Principal	Funding	Period		Amount
Project	Investigator	Agency			Sanctioned (In
					Lakhs)
			From	То	

Chairman's Signature with Seal

$\underline{PROFORMA-II}$

Information to be furnished to the Committee for Academic and Administrative Audit.

- 1. Name of the Department:
- 2. Courses offered in the Department:
- 3. Self-financing Courses (if offered in the Department):
- 4. Details of Student strength in the Department (Course/ Programme-wise):

			2016-17					
Course		I/II Semester			II	I/IV Semes	ster	
		SC/ST	Gen.	Total	SC/ST	Gen.	Total	
	Male							
	Female							
	Total							

5. Teaching Staff:

Presently Working	Number	Sanctioned Strength	Number
Professors		Professors	
Associate Professors		Associate Professors	
Assistant Professors		Assistant Professors	
Guest Lecturers			

6. Supporting Staff:

Cadre	Number
-------	--------

7. Annual Grant (2016-17)

Head	Grant (Rs.)
Equipment (if applicable)	
Consumables (if applicable)	
Library Grant (Books & Journals together)	

8. Research Guidance/Supervision:

a) Ph D's Successfully Guided

Name of the Research Scholars	Name of the Guide	Date of Award

b) Research Scholars Presently working

Name of the Research Scholars	Name of the Guide	Full Time/Part Time

_			
^	D 1-	131-	4
u	RACAGRON	PIIN	HCATIONS
9.	Research	I ui	псанона

Publications	Pu	blished	Accepted/In Press		
	National	International	National	International	
Research Papers:					
a. Refereed journals					
b. Non-refereed journals					
having ISSN numbers					
c. Conference proceedings					
as full papers					
Book (s)					
Chapters in Book (s)		_			
Patents	Granted:	·	Filed:	·	

	Book (s)						
	Chapters in Boo	k (s)					
	Patents		Granted:		Filed:		
10	. Seminars/Confe a) Attended	rences/Worksho	ops/Symposia/7	Гraining Progr	amme etc.:	:	
				In Indi	a	Abroad	
	Participated to						
		t Paper/Poster					
	b) Deliver	r lecture/Chair s	essions				
	b) Organised						_
		Title			Date		
1. D	etails on Impact f	Average	h-inde	x	Nos. in SO	COPUS	
2. De	etails of Research	Projects:			o d		
2. De		<u> </u>	Funding Agency	Peri	od	Amount Sanctioned	(Ir
2. De	etails of Research Title of the	Projects:	Funding		od To	Amount	(In
2. D€	etails of Research Title of the	Projects:	Funding	Peri		Amount Sanctioned	(Ir

13. Awards / Fellowship /	Membership	in	Academic	Bodies	/	Societies	and	Editorship	of
Reputed Journals:									

Name of the Body/Society	Kind of the Award / Fellowship / Nature of Membership / Editorship

- 14. Does the Department provide any consultancy services?
- 15. Innovative Teaching-Learning methodologies adopted.
- 16. Details of Curriculum Design, Development and Revision.
- 17. Co-curricular, extension and professional development activities conducted:
 - a) Extension, Co-curricular & field-based activities
 - b) Contribution to Corporate Life and Management of the Institution
 - c) Professional Development activities
- 18. Give details of workload of teachers
- 19. Utilization of Infrastructure / Facilities (No. of hours / week)
 - a) Class rooms
 - b) Library
 - c) Computers
 - d) Equipments
- 20. Admission criteria and procedure
- 21. Student attendance
- 22. Decision making process
- 23. Any other matter relating to academic standards

(Chairman)

Annexure – IV - Student Feedback Questionnaires

Questionnaire:1

MANGALORE UNIVERSITY ಮಂಗಳೂರು ವಿಶ್ವವಿದ್ಯಾನಿಲಯ

Questionnaire No. 1 / ಪ್ರಶ್ನಾವಳ -೧

Feedback from Students on Course / Paper, ಕೋರ್ಸ್/ಪತ್ರಿಕೆಯ ಕುರಿತು ವಿದ್ಯಾರ್ಥಗಳಿಂದ ಹಿಮ್ಮಾಹಿತಿ

(To be filled for each paper/course, ಪ್ರತಿ ಪತ್ರಿಕೆ/ಕೋರ್ಸಿಗೆ ಸಂಬಂಧಿಸಿದಂತೆ ಭರ್ತಿ ಮಾಡುವುದು)

Programme:

ಪ್ರೇಗ್ರಾಂ:

Semester/Term/Year:

ಚತುರ್ಮಾಸ/ಅವಧಿ/ವರ್ಷ:

Department:

Diport:

NOTE: This is a confidential feedback sought from you. Please do not leave any of your identity while filling up this proforma. The University will process the details with utmost care and confidentiality.

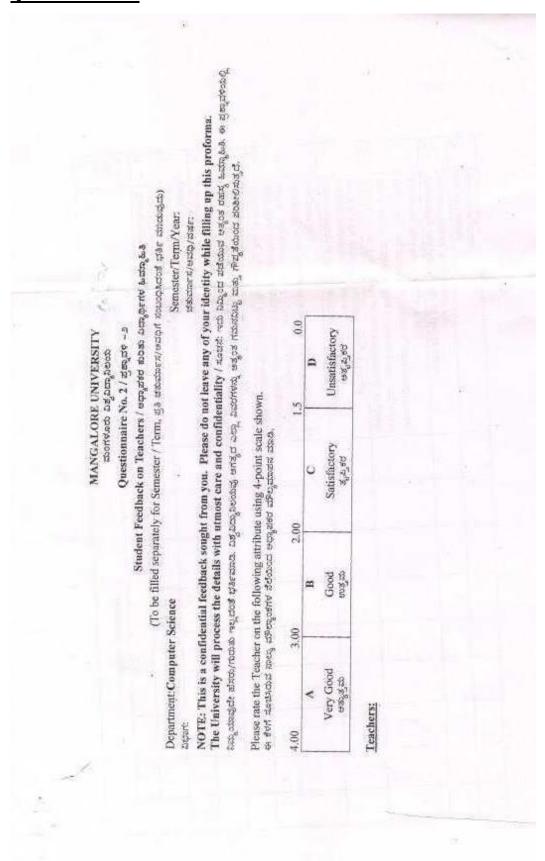
ಸೂಚನೆ: ಇದು ನಿಮ್ಮಿಂದ ಪಡೆಯುವ ಅತ್ಯಂತ ರಹಸ್ಯ ಹಿಮ್ಮಾಹಿತಿ. ಈ ಪ್ರಶ್ನಾವಳಿಯಲ್ಲಿ ನಿಮ್ಮ ಯಾವುದೇ ಹೆಸರು/ಗುರುತು ಇಲ್ಲದಂತೆ ಭರ್ತಿಮಾಡಿ. ವಿಶ್ವವಿದ್ಯಾನಿಲಯವು ಎಲ್ಲಾ ವಿವರಗಳನ್ನು ಅತ್ಯಂತ ಗಮನವಿಟ್ಟು ಮತ್ತು ಗೌಪ್ನತೆಯಿಂದ ಪರಿಶೀಲಿಸುತ್ತದೆ.

Please rate the Course/Paper on the following attribute using 4-point scale shown. ಕೆಳಕಂಡ ವಿಷಯಗಳಿಗೆ ೪ ಮೌಲ್ಯಾಂಕಗಳ ನೆಲೆಯಲ್ಲಿ ಕೋರ್ಸ್/ಪತ್ರಿಕೆಗಳ ಮೌಲ್ಯಾಂಕಗಳನ್ನು ನಿರ್ಧರಿಸಿ.

4.00	3,00		2.00	1.5 0.0
	A	В	C	D
A PALAPIT	ry Good ಶ್ಚುತ್ತಮ	Good ಉತ್ತಮ	Satisfactory ತೃಪ್ಪಿಕರ	Unsatisfactory ಆತೃಪ್ರಿಕರ

SI.			Pap	ers/C	ourse	8,ಪತ್ರಿಕೆ	カック かん	acthe	
No.	Parameters /আন্তরভাগত	1	2	3	4	5	6	7	8
I.	Depth of the course content/ ಪತ್ನಕ್ರಮದ ಗಹನತೆ								
2.	Extent of coverage of the course / ಮಾವ ಪ್ರಮಾಣದಲ್ಲಿ ಪಠ್ಯಕ್ರಮವನ್ನು ಪೂರ್ಣಗೊಳಿಸಲಾಗಿದೆ								
3.	Applicability/relevance of the course, ಪತ್ಯಕ್ಷಮದ ಅನ್ಯಯಕತೆ/ಪ್ರಸ್ತುತತೆ								
4.	Learning value of the course in terms of knowledge, concepts and skills. ತಿಳುವಳಕ್ಕೆ ಪರಕಲ್ಪನೆ ಮತ್ತು ಕೌಶಲ್ಯಗಳಿಗೆ ಸಂಬಂಧಿಸಿದಂತೆ ಕೋರ್ಸಿನ ಕಲಿಕೆಯ ಮೌಲ್ಯ								
5.	Clarity and relevance of the prescribed reading material /ನಿಗದಿಪಡಿಸಿದ ಓದುವ ಸಾಮ್ಫ್ರೆಗಳ ಕುರಿತಂತೆ ಸೃತ್ಯತೆ ಮತ್ತು ಪ್ರಸ್ತುತತೆ								
6.	Relevance of additional source material (Library)/ಹೆಚ್ಚುವರಿ ಅಧ್ಯಯನ ಸಾಮಗ್ರಿಗಳ ಪ್ರಸ್ತುತತೆ								4
7	Overall rating/ಒಟ್ಟಾರೆ ಮೌಲ್ಯಾಂಕ								-

Questionnaire:2



S.	Parameters/ abadicid		Teachers/ ಅಧ್ಯಾಪಕರ	gg.	
日日					
	Knowledge base of the Teacher/ ಅಧ್ಯಾಪಕರ ಷ್ಯಾನದ ಮಟ್ಟ				-
el.	Communication Skills of the Teacher /				
66	Sincerity/Commitment of the Teacher/ अपूज्यस्य स्क्राज्यकार्वश्री/धर्जु है	AND THE PARTY OF T			
4	Interest generated by the Teacher ಅಧ್ಯಾಪಕರು ವಿದ್ಯಾರ್ಥಗಳಲ್ಲಿ ಅನಕ್ತಿಯನ್ನು ಮೂಡಿಸುವ ಶಕ್ತಿ				
kd.	Ability of the Teacher to integrate the course content with other courses to provide a broader perspective / sirios singless that are stringed and analysis of the stringed that the single content of the single content of the single content of the single single content of the single				
9	Accessibility of the Teacher in the department for further academic discussion. ಮೆಟ್ಟಿನ ಸೈತ್ವಕಾತ ಚರ್ಚೆಗಳಿಗೆ ಬಡುಗಡಲ್ಲಿ ಅಧ್ಯಾಪಕರ ಲಭ್ಯತ				
7	Ability of the Teacher to design methods to evaluate the students' understanding of the course / https://exception.org/psideococid orsents, afternoon, esgipated stagisted and				
8.	Regularity and Punctuality of the Teacher / ಅಧ್ಯಾಪಾರ ಎಂದುತತೆ ಮತ್ತು ಸಮಯ ಪ್ರಶ್ನೆ				
6	Overall rating		, i		

St. No.	Parameters/ abaddod	Guest Lecturers, 23& wates nets
ģ		
	Knowledge base of the Teacher/	
	Communication Skills of the Teacher / अन्यूयर्ट प्रव्यवन सेवटमच	
eri	Sincerity/Commitment of the Teacher/	
	Interest generated by the Teacher ಅಧ್ಯಾವಕರು ವಿದ್ಯಾರ್ಥಗಳಲ್ಲಿ ಆಗತ್ತಿಯನ್ನು ಮೂಡಿಸುವ ಶಕ್ತಿ	
5	Ability of the Teacher to integrate the course content with other courses to provide a broader perspective / sortes angland was nad not	
	Accessibility of the Teacher in the department for further academic discussion. ಹಚ್ಚನ ಕೈಕ್ರಿಸೆಕ ಪರ್ಚೆಗಳಿಗೆ ವಿಮಾಗದಲ್ಲಿ ಅಧ್ಯವಕರ ಅಭ್ಯತ	
7.	Ability of the Teacher to design methods to evaluate the students' understanding of the course / ವಿದ್ಯಾರ್ಥಿಗಳು ಪಶ್ಚಕ್ಷವಾದನ್ನು ಆಕ್ಕ್ಯೇಸಿಕೊಂಡಿರುವ ರೀತಿಯನ್ನು ವರ್ತಿಯಾಪನವಾಡುವ ವಿಧಾನಗಳನ್ನು ರೂಪಿಸುವಲ್ಲಿ ಅಧ್ಯಾಪಕರ ಸಾತ್ರ	
00	Regularity and Punctuality of the Teacher/ भक्षा, सम्बन्धित शासन्त सामान	
6	Overall rating	

Questionnaire:3

MANGALORE UNIVERSITY ಮಂಗಳೂರು ವಿಶ್ವವಿದ್ಯಾನಿಲಯ

	Questio	unaire No. 3 / a sage - a.	
S	tudents' overall Evi	eluation of Programme s	and Teaching
	ಅಧ್ಯಾಪನ ಮತ್ತು ಪ್ರೋಗಾ	ಂಸ ಕುರಿತು ವಿದ್ಯಾರ್ಥಿಗಳ ಸಮಗ	ಮೌಲ್ಯಮಾಪನ
(10.00.11	tree at the charot the	a regramme, wellings on	wind has amendien)
nartment ·		Program ·	Year:
		12/2-2-4-20000 L	वर्षः:
has		3 3	
orded. The info future /ನಿಮ್ಮ ಕೊ ನಿಸಲಾಗುವುದು. ಭವೀ	mation will be used tರ್ಷನ ಫಲಿತಾಂಪ ಪ್ರಕ್ರಿಯೆ	only for the improvement soatortoon, materials	t of the course and teaching in ಎದ ಬಳಿಕ ಮಾತ್ರ ನಿಮ್ಮ ಪ್ರತಿಕ್ರಿಯೆಗಳನ್ನು
The Syllabus wa	s/ಶಾಕಪಕ್ಕದ ಸ್ವರೂಪವು ಕಿ	wend.	
a) Challengii	ng / ಸವಾಲಿನದು	b) Adequate /	ಸಮರ್ಪಕ
c) Dull/asex		d) Inadequate	: / ಅಸಮರ್ಪಕ
Your background	for pursuing the cou	urse was/ ಈ ಕೋರ್ಸ್ಟ್ ಅಯ	್ಷಿಕೊಳ್ಳುವಲ್ಲಿ ನಿಮ್ಮ ಹಿನ್ನೆಲೆ
a) More than	adequate/ ಸಾಕಷ್ಟು ಸಮ	ಪ೯ಕ b) Just adequa	itc/ ಆಗತ್ಯಕ್ಕೆ ತಕ್ಕಷ್ಟುಸಮರ್ಪಕ
c) Inadequate	/ extables		and the state of t
onceptually how	v difficult the cours	e was?/ ಪರಕಲ್ಪನುತ್ನ ಕವಾಗಿ ಕೆ	ೋರ್ಸ್ ಎಷ್ಟರಮಟ್ಟಿಗೆ ಕಷ್ಟಕರವಾಗಿತ್ತು?
a) Easy/new		b) Manageable	/ನಭಾಯಿಸುವ ಮಟ್ಟಗೆ
c) Difficult/ n	ಷ್ಟಕರ	d) Very difficult	V ಅತ್ಯಂತ ಕಷ್ಟಕರ
low much of the	syllabus was covered	d in class? /	
one mechanic	endamo neel church	ที่ ซ้อยแนงงาดอยต เ	
a) 85 to 100%	/ಆ೫ರಂದ ೧೦೦ %	b) 70 to 85%/4:	O- SMN
c) 55 to 70%/	MM DOC LON	d) Less than 559	% ಜಾಗ್ ಕ್ಟಿಂತ ಕಡಮೆ
Vhat is your opin	ion about the library ப்புக்கில் நிரைவை க	materials for the course? ಾಮಗ್ರಗಳ ಕುರಿತ ನಿಮ್ಮ ಅಭಿಪ್ರಾಯ	/ ವೇಮ7
a) Excellent/	ಅತ್ಯುತ್ತಮ	b) Adequate/scoor	er and the second
c) Inadequate/	ಆಸಮರ್ಪಕ	d) Very poor/ ade	ನೂ ಸಾಲದು
	(To be find partment: or: or: or: or: or: or: or: or: or: or	equate வல் ஆன்ற (To be filled at the end of the partment : ent: our responses will be seen only orded. The information will be used future / கண் கேச்சர் சல்க்கை த்தல் கைசாவும். முற்கும் கொண் கண் கூர்க்கிய முற்கும். முற்கும் கொண் கண் கூர்க்கிய முற்கும். முற்கும் கொண் கண் கூர்க்கிய முற்கும். The Syllabus was/கைக்கும் தம்கை மீ. a) Challenging / கண்கைய தம்கை மீ. c) Dull/காகை c) Dull/காகை c) Inadequate / ಅಸಮರ್ಪಕ c) Inadequate / ಅಸಮರ್ಪಕ c) Difficult/ சன்கிய ம்) Easy/கூற்கும் ம்) Difficult/ சன்கிய கண் முராவிக்கிய கூர்கியம் கூற்கிய கண் முராவிக்கிய கூற்கியம் கூற்கிய கண் முராவிக்கிய கூற்கியம் கண் மேல் முராவிக்கிய கூற்கியம் கண் மேல் முராவிக்கிய கூற்கியம் கண்டு கூற்கிய கண் முராவிக்கிய கண்டிக்கிய	ar responses will be seen only after your course resulted. The information will be used only for the improvement future /நன் கேசுகள் ஏசெல்ல ஏத்ல மைக்கர்கள். கல்லார்கள், கல்லான்றன், முற்கும் கேச்சன் ஏசெல்ல ஏத்லை முற்கும், முற்கும் கேச்சன் அன்ற முறுக்கி விழுக்கிய மூதியில் முற்கும் கிச்சன் கூற்கியில் முற்கும் கிச்சன் கூற்கியில் முற்கும் கிச்சன் கிச்சன் கூறியில் கிச்சன் கிச்

 Were you able to get the prescribed reading ನಗಡಪಡಿಸದ ಓದಿನ ಸಾಮಗ್ರಿಗಳನ್ನು ನಿಮಗೆ ಪಡೆಯಲು 	g material?/ mcg_bs_c?
a) Easily/workmn	b) With difficulty/ ಕಷ್ಟಪಟ್ಟು
c) With great difficulty/ಬಹು ಕಷ್ಟಕರವಾಗಿ	d) Not at all/ ಎಂದಿಗೂ ಪಡೆಯಲು ಸಾಧ್ಯವಾಗಿಲ್ಲ
7. How well did the teachers prepare for class	? /ಆಧ್ಯಾಪಕರು ತರಗತಿಗೆ ಎಷ್ಟರ ಮಟ್ಟಗೆ ಸಿದ್ಧತೆ ನಡೆಸಿರುತ್ತಾರೆ?
a) Thoroughly/ಸಂಪೂರ್ಣವಾಗಿ	b) Satisfactorily/ ತೃಪ್ತಿಕರವಾಗಿ
c) Poorly/ನಿರ್ಲಕ್ಷ್ಮವಂದ	d) Indifferently/ astess seeds
8. How well did the teachers communicate?/ z	ಎಷಯವನ್ನು ಅಧ್ಯಾಪಕರು ಎಷ್ಟು ಚೆನ್ನಾಗಿ ಸಂವಹನಗೊಳಿಸಿರುತ್ತಾರೆ
a) Excellently / ಅತ್ಯುತ್ತಮವಾಗಿ	b) Effectively/storeschesocian
c) Satisfactorily/ ತೃಪ್ರಿಕರವಾಗಿ	d) Badly/ ಕಟ್ಟದಾಗ .
 Did the teachers encourage student particips ತರಗತಿಯಲ್ಲಿ ವಿದ್ಯಾರ್ಥಿಗಳ ಭಾಗವಹಿಸುವಿಕೆಯನ್ನು ಅಧ್ಯಾಪ್ 	
a) Always/ otperness	b) Sometimes/ ಕಲವೊಮ್ಮ
c) Tried/ಪ್ರಯತ್ನಿಸಿದ್ದಾರೆ	d) Not at all/ ಯಾವತ್ತೂ ಇಲ್ಲ
10. How helpful was the teachers' advice? / ex	ಧ್ಯಾಪಕರು ನೀಡುವ ಸಲಹೆಗಳು ಉಪಯುಕ್ತವೇ?
a) Very helpful/ ತುಂಬಾ ಉಪಯುಕ್ತ	b) Helpful/ ಉಪಯುಕ್ತ
c) Some times helpful/ಕಲವೊಮ್ಮೆ ಅಂಪಯಾ	g d) Unhelpfulnoszowej
11. Were the teachers/ ಅಧ್ಯಾಪಕರು	
a) Most Courteous? /ತುಂಬಾ ಸಜ್ಜನರು	b) Generally courteous ? ಸಜ್ಜನರು
c) Indifferent ? / ನಿರಾಸಕ್ಕರು	d) Rude?/ ಒರಟುತನದವರು
2. Internal assessment in the department was/	ವಿಭಾಗದಲ್ಲಿನ ಆಂತರಿಕ ದೌಲ್ಯಮಾಪನವು
a) Fair & impartial/ ಸರಿಯಾಗಿದೆ ಹಾಗೂ ನಿಷ್ಪಕ್ಷ	(ಜಾತವಾಗಿದೆ b) Discriminatory/ಪಕ್ಷ ಜಾತದಿಂದ ಕೂಡಿದೆ
c) Too strict/ es engastado	d) Too liberal/ ಅತಿ ಉದಾರತನದ್ದು
 How did the teachers provide feedback on your ಸಮ್ಮ ಕಾರ್ಯನಿರ್ವಹಣೆಗೆ ಅಧ್ಯಾಪಕರ ಪ್ರತಿಸ್ತಂದ 	
a) In time /সভাতাত্	b) Late/ scrown Recovered
c) Reluctantly / ಆರೆ ಮತ್ತುನಿಂದ	d) Not at all/ acons as

14.	Were your assignme ನಿಯೋಜಿತ ಕೆಲಸಗಳ ಕುರಿ	ents discussed with ಏ ನಿಮ್ಮೊಂದಿಗೆ ಚರ್ಚಿಸುತ	you? / ತ್ವರೆಯೇ?	
	a) Yes, fully/ జాడు.	ರ್ಭೂಪ್ರಮಾಣದಲ್ಲಿ	b) Yes part	tly/. afico, crantal:
	c) Some times/ ee	ವೂದ್ದು	d) No/ no	
15.	Were you briefed wi beginning?/ ಕೋರ್ಸ ವಿಶದಪಡಿಸಲಾಗಿದೆಯೇ?	th an outline of the ವರ್ಕ ಮತ್ತು ಮೌಲ್ಯಮಾಸ	coursework as iವ ಯೋಜನೆಯ ರ	nd the scheme of evaluation at the ಚೂಪುರೇಷೆಯನ್ನು ಆರಂಭದಲ್ಲಿ ನಿಮಗೆ
	a)Yes/ all co		b) No/ 190	
16.	Was the briefing help	oful?/ ಆ ರೂಪ ರೇಷೆ ಕ	ಂಪಯುಕ್ತವೇ?	
	a)Yes/an⊅co		b) No/ rep	No. Design of Party and No.
17.	Was the outline follo	wed?/ ಯೋಜನೆಯ ರಾ	ಇವುರೇಷೆಯನ್ನು ಅನ	ಖಸರಸಲಾಗಿದೆಯೇ?
	a) Yes / a®co		b) No/ 19	Alexander of the
18.	Was there any oppor ಅಧ್ಯಾಪಕರೊಂದಿಗೆ ವೈಯಕ್ಕಿ	tunity for personal i ಕ ಸಂವಾದಕ್ಕೆ ಅವಕಾಶವಿದೆ	nteraction wit	h teachers?
	a)Yes/ ಹೌದು	b) To some exten	1/ಸ್ವಲ್ಪಮಟ್ಟಿಗೆ	c) No/ no
19.	Was there a provision ವಿಭಾಗದಲ್ಲಿ ಕೌಸ್ಟರಿಂಗ್ ನಡ	for conselling in th ಸಲು ಅವಕಾಶವಿದೆಯೇ?	e department	
	a) Yes/ aPcb	b) To some exten	t/ಸ್ಥಲ್ಪಮಟ್ಟ _್ ಗೆ	c) No/ reg
20.	Was there any opport	unity for group stud	dy? ජෙන ජවයා	ುವಿಕೆಗೆ ಅವಕಾಶವಿದೆಯೇ?
	a)Yes/ aPcb	b) To some exten	ಗ್ರಸ್ತರ್ವಶಗಿತ್ತ	c) No/ ಇಲ್ಲ
21.	Were external expert	s invited to address	you?/	
	ನಿಮ್ಮನ್ನು ಉದ್ದೇಶಿಸಿ ಮಾತನ	೧ಡಲು ಬಾಹೃತಜ್ಞರನ್ನು ಆ	ಹ್ವಾನಿಸಲಾಗಿದೆಯೇ	1
	a) Frequently/ error		b) Occasio	onally/ಸಂದರ್ಭಕನುಸಾರ
	c) Rarely/এবধ্যান		d) Never/	ಎಂದೂ ಇಲ್ಲ
22.	Orientation given by	the teachers through	field and lab	studies was/ ಕ್ಷೇತ್ರಕಾರ್ಯ ಮತ್ತು
	ಪ್ರಯೋಗಶಾಲಾ ಅಧ್ಯಯನಗ	ಳ ಮೂಲಕ ಆಧ್ಯಾಪಕರು ಸಿ	ವಿಷಯದ ಬಗ್ಗೆ ನೀಡ	ತದ ಪರಚಯಾತ್ಮಕ ತಿಳುವಳಿಕೆಯು
	a) Very good/ ভজ্জুৰ	,ab	b) Good/ t	ಗುತ್ತಮ
	c) Average/mcnote		d) Poor/ a	ನೇನೂ ಸಾಲದು

23.	Encouragement of the department	t for co-curricular activities was /		1
	ಪಕ್ಕೇತರ ಚಟುವಟಿಕೆಗಳಿಗೆ ವಿಭಾಗದಿಂದ ದೊ	ರೆಯುವ ಪ್ರೋತ್ಸಾಹ		
	a) Very good/ಅತ್ಯುತ್ತಮ	b) Good/ ಉತ್ತಮ		
	c) Average/ಸಾಧಾರಣ	d) Poor/ ಕನಿಷ್ಠ		
24.	Overall academic atmosphere in t ವಿಭಾಗದಲ್ಲಿ ಒಟ್ಟಾರೆ ಶೈಕ್ಷಣಿಕ ವಾತಾವರಣ	the department was? /		
	a) Very good/ ಅತ್ಯುತ್ತಮ	b) Good/ ಉತ್ತಮ		
	c) Average/sequotes	d) Poor/ ಕನಿಷ್ಠ	min to William	
25.	Discipline and good practices of t ವಿಭಾಗದ ಅಧ್ಯಾಪಕರಲ್ಲಿ ಇರುವ ಶಿಸ್ತು ಮತ್ತು	the teachers in the department we , ಉತ್ತಮ ನಡವಳಿಕೆ	re / His or all tally a	
	a) Very good/ ಅಶ್ಯುತ್ತದು	b) Good/ ಉತ್ತಮ		
	c) Average/ಸಾಧಾರಣ	d) Poor/ ಕನಿಷ್ಠ		
26.	Do the teachers motivate students ಆಧ್ಯಾಪಕರು ವಿದ್ಯಾರ್ಥಿಗಳನ್ನು ಸಂಶೋಧನೆ	s to pursue research? / ನಡೆಸಲು ಪ್ರೇರೇಪಿಸುತ್ತಾರೆಯೇ?		
	a) Always / otranen	b) Sometimes/ ಕಲವೊಮ್ಮೆ		
	c) Rarely/ವಿಶಳವಾಗಿ	d) Never/ ಎಂದೂ ಇಲ್ಲ		
27.	If you have any other comments to so below or on a separate sheet./ ಕೆಳಗೆ ಬರೆಯಂ ಆಗತ್ಯವಿದ್ದಲ್ಲಿ ಪ್ರತ್ಯೇಕ ಹಾ	ಕೋರ್ಸಿನ ಬಗ್ಗೆ ಮತ್ತು ಅಧ್ಯಾಪಕರ ಬಗ್ಗೆ ಎ ಳೆಯನ್ನು ಬಳಸಿ.	ನಾದರೂ ಟೀಕ-ಟಪ್ಪಣಗಳಂ	್ಟರೆ, ಈ
28.	Your suggestions to improve the q ಪ್ರೋಗ್ರಂ ಮತ್ತು ಅಧ್ಯಾಪನದ ಗುಣಮಟ್ಟವನ	uality of program and teachers / ಶ್ವ ಹೆಚ್ಚಸುವಲ್ಲಿ ನಿಮ್ಮ ಸಲಹೆ-		

$\underline{\textbf{Annexure} - \textbf{V} \textbf{-} \textbf{Response} \textbf{ Analysis of PG Programmes}}$

Mangalore University

Department of Economics

					Paper Impact in %
ics	CS	2	ECH451	Micro Economic Analysis II	92.97
mon	MOM		ECH452	Macro Economic Analysis II	81.37
con	CON		ECH453	Economics of Growth and Development II	75.92
Department of Economics	MASTER OF ARTS IN ECONOMICS		ECS454(a)	Rural Development	100.00
ent	ARTS		ECE455	Indian Economy: Policies and Programmes	100.00
tme	ROF.		ECS454(b)	Urban Economics	75.00
par	STER		ECS454(c)	Statistical Techniques for Analysis	93.39
De	MA	4	ECH551	International Economics	86.72
			ECH552	Econometries II	86.70
			ECH553	Project	86.52
			ECS554(a)	Economics of Insurance	78.75
			ECS554(b)	Financial Economics	85.03
			ECS554(d)	Economics of Infrastructure	85.97

Department of English

					Paper Impact in %
ish	SH	2	ENH451	British Literature: Sixteenth and Seventeenth Cent	91.09
Department of English	- ENGLISH		ENH452	British Literature: Restoration to the Eighteenth	84.32
of E			ENH453	English Language: Structure and Usage	76.35
int (ARTS		ENS455	Victorian Poetry	86.67
tme tme	MASTER OF		ENS456	Victorian Prose	77.00
par	STE		ENE458	The Study of Literature	76.25
De	M		ENE459	Politics Society and Family in the Nineteenth Cent	91.25
		4	ENH 551	Twentieth Century Fictions	88.96
			ENH 552	Literary Criticism- Part II	94.65
			ENS 553	English Language Teaching	89.31
			ENS 554	Women Writing in India	87.36
			ENS 555	American Drama	90.21

Department of History

					Paper Impact in %
ıŢ	RY	2	HSH 451	Modern Indian Historiography	75.73
History	HISTORY		HSH 453	State Society and Economy in Medieval India	57.40
of H	1		HSS 454	Colonialism and Nationalism in West Asia	72.92
	ARTS		HSS 455	Art and Architecture of Karnataka to AD 14th Centu	85.73
Department	R OF		HSE 456	Science and Technology in Pre-Modern India	0.00
par	MASTER	4	HSH 551	HISTORIOGRAPHY IN MODERN WORLD	84.80
De	MA		HSH 552	THINKERS OF MODERN INDIA	77.35
			HSS 553	SOCIETY ECONOMY AND POLITY UNDER	80.05
			HSS 554	STATE AND SOCIETY IN CONTEMPORARY INDIA	72.28
			HSS 555	DAKSHINA KANNADA AND KODAGU-A	85.94

Department of Kannada

					Paper Impact in %
da	DA	2	KNH 451	Madhyakaleena Kannada Sahithya: Bhaga - II	91.44
Department of Kannada	MASTER OF ARTS - KANNADA		KNH 452	Paschathya Sahithva Thathva matthu Vimarshe	87.77
Ka	- KA		KNS 453	Adhunika Sankathanagalu: Naadu-Nudi-Samskrithi San	91.25
t of	RTS		KNS 454	Sahithya Sankathana	80.00
nen	OF A		KNS 455	Dalitha Sankathana	86.70
art	TER		KNS 456	Mahila Sankathana	87.79
)eb	MAS		KNE 457	Adhunika Poorva Kannada Sahithya: Bhaga I	91.25
_			KNE 458	Adhunika Kannada Sahithya: Bhaga I	86,88
		4	KNH 551	Adhunika Kannada Sahithya: Bhaga - II	79.79
			KNH 552	Adhunika Kannada Sahithya: Bhaga - III	78.41
			KNH 553	Kannada matthu computer balake	83.33
			KNS 556	Praadeshika Adhyayana	77.50

Department of Mass Communication & Journalism

					Paper Impact in %
S E	M	2	JMH 451	Media Law and Ethics	80.46
Communication & Journalism	MASTER OF COMMUNICATION AND JOURNALISM		JMH 452	Feature Writing	62.57
ica ouri	OUR		JMH 453	Photography and Photo Journalism	59.21
unu J	J. Q.		JMS 454	Development Communication	64.14
omr	N A		JMS 455	Magazine Journalism	63.07
	ATIC		JMS 456	Business Communication	86.25
Mas	UNIC		JME 457	Communication Skills	64.69
Department of Mass	MM		JME 458	Writing for Media	66.25
ent	F CO	4	JMH 551	Television Programme Production	64.64
t t	ER O		JMH 552	New Media Technology	65.27
eba	IAST		JMH 553	Dissertation	77.40
Ŏ	2		JMH 554	Environmental Communication	55.89
			JMH 555	Web Journalism	70.63
			JMH 556	Film Studies	64.81

Department of Social Work

					Paper Impact in %
rk	RK	2	SWH 451	Social Policy and Welfare Administration	72.19
Wo	WO		SWH 452	Community Organization and Social Action	89.12
ial	CIAL		SWH 453	Social Work Research and Statistics	75.85
Soc	F SO		SWS 454	Industrial psychology	92.69
Department of Social Work	MASTER OF SOCIAL WORK		SWS 455	Social Work with Families	86.20
nen	AST		SWE 456	Contemporary Social work Perspectives and Concerns	78.25
artı	Σ		SWE 457	Development of Communication Skills and Profession	85.71
)ep			SWH 458	Social Work Practicum II	93.07
		4	SWS 551	Communication Skills for Social Work Practice	90.78
			SWS 552	Juvenile Justice System in India	79.41
			SWS 553	Urban Community Development	87.50
			SWS 554	Social Medicine and Medical Social Work	93.06
		3	SWS 555	Labour Welfare and Industrial Relations	86.93
			SWS 556	Citizen Participation and Local self Governance	93.75
			SWS 557	Therapeutic Counseling	91.24
			SWS 558	Labour Legislation	88.85
			SWP 559	Research Project	86.14
			SWH 560	Social Work Practicum IV	90.93

Department of Political Science

					Paper Impact in %
ıce	CE	2	PSH 451	Modern Western Political Philosophy	86.67
Science	CIEN		PSH 452	POLITICAL DISCOURSE IN MODERN INDIA	80.28
	POLITICAL SCIENCE		PSH 453	INTERNATIONAL RELATIONS: STRUCTURE AND	84.12
itic	ITIC		PSS 454	DEVELOPMENT ADMINISTRATION IN INDIA	80.00
of Political			PSS 455	COMPARATIVE POLITICS: CONCEPTS AND	80.38
	ARTS		PSE 456	DECENTRALISATION AND PANCHAYAT SYSTEM	79.38
Department	OF	4	PSH 551	CONTEMPORARY POLITICAL THEORY	77.60
artn	MASTER		PSS 552	REGIONAL COOPERATION IN SOUTH ASIA	82.26
)eb	MAS		PSH 553	STRATEGY AND PRACTICE OF INDIA?S FOREIGN	83.61
_			PSS 554	US IN WORLD AFFAIRS	80.24
			PSS 555	POLITICS IN KARNATAKA	87.07
			PSP 556	PROJECT WORK	90,54

Department of Sociology

					Paper Impact in %
5 6	GY	2	SYH 451	Development of Sociological Thought	91.88
Department of Sociology	MASTER OF ARTS - SOCIOLOGY		SYH 452	Social Statistics	89.38
Soc	SOCI		SYS 453	Sociology of Health and Sanitation	93.63
t of	TS - ST		SYS 455	Sociology of Ageing	86.50
ıenı	FAR	4	SYH 551	Modern Sociological Theories	76.69
ırtn	ER O		SYH 552	Gender and Society	82.79
eba	AST		SYS 553	Education and Society	92.00
	Σ		SYS 554	Sociology of Development	75.21
			SYS 555	Industry and Society	78.33
			SYS 556	Social Entrepreneurship	89.43
			SYP 557	Project Work - Dissertation	80.99

Department of Commerce

					Paper Impact in %
es.	CE	2	CME 451	Personality Development	78.33
Department of Commerce	MASTER OF COMMERCE		CMS 452	Entrepreneurship Development	78.89
E O.	COM		CMS 453	Strategic Marketing Management	79.55
) 	OF		CMS 454	Business Industry and Commerce	75.00
	STER		CMH 455	Business Research Methods	80.54
	MA		CMH 456	International Business	79.65
par			CMH 457	Advanced Cost Accounting	76.16
2		4	CMS 551	Retail Management	82.52
			CMS 552	Dissertation	88.88
			CMH 553	Risk and Insurance Management	73.05
			CMH 554	International Financial Management	77.31
			CMS 555	Financial Derivative Markets	74.98
			CMS 556	Portfolio Management	86.26
			CMS 557	Organisational Behaviour	0.00
			CMS 558	Labour Legislation	0.00
			CMS 559	Financial Services and Institutions	0.00
			CMS 560	Actuarial Management	0.00
			CMS 561	Corporate Tax Planning	0.00
			CMS 562	GST Business Models	0.00

Department of Commerce

					Paper Impact in %
eo.	CE	2	CRH 452	Organisational Behaviour	76.67
Commerce	MASTER OF HUMAN RESOURCE DEVELOPMENT	PME	CRH 453	Advanced Cost Accounting	80.42
Om	RES/		CRH 454	Strategic Marketing Management	75.42
of C	MAN		CRS 455	Labour Legislation	82.78
nt (F HU		CRS 456	Soft Skills Management	91.67
Department	ER O	4	CRH 551	Performance and Talent Management	95.00
par	ASTI		CRH 552	Global Human Resource Management	90.33
De	Σ		CRH 553	Project Report Viva-Voce	92.95
			CRS 554	Entrepreneurship Development	86.79
			CRS 555	Employee Engagement and Empowermen	92.08

Department of M.B.A.

					Paper Impact in %
Ą.	NO	2	MBAH 451	Human Resource Management	76.84
Department of M.B.A	RATIO		MBAH 452	Marketing Management	74.07
0 1 0	USTE		MBAH 453	Indian Business Environment	72.65
ent	DMIN		MBAH 454	Operations Research	66.88
	SS A1		MBAS 455	Production and Operations Management	82.88
r d	SINE		MBAS 456	Business Ethics and Social Responsibility	78.87
5	F BU		MBAS 457	Supply Chain Management	75.00
	ER O		MBAS 458	Non- Profit Management	75.00
	MASTER OF BUSINESS ADMINISTRATION		MBAS 459	Disaster Management	75.00
		4	MBAH 551	Strategic Management	74.58
			MBAP 552	Project Report	81.06
			MBAS 553	Financial Services	79.28
			MBAS 554	International Financial Management	79.81
		MBAS 556 I	Corporate Financial Restructuring	76.96	
			MBAS 556	International Marketing Management	86.53
			MBAS 557	Services Marketing	87.78
			MBAS 558	Rural Marketing	85.42
			MBAS 559	Global Human Resources Management	79.00
			MBAS 560	Compensation Management	69.00
			MBAS 561	Performance Management	78.13

Department of M.B.A.

					Paper Impact in %
Ą	TA	2	TMH 451	Marketing for Tourism and Hospitality	90.89
1.B.	EME		TMH 452	Research Methodology For Tourism	66.61
of N	NAG		TMH 453	World Geography For Tourism - II	75.24
Department of M.B.A	MA	TMH 454 Tourism Products of India - I	Tourism Products of India - I	77.38	
ţm,	AVEI		TMS 455	Eco- Tourism	73.87
par) TR		TMS 456	Organizational Behavior	89.82
De	IANI	4 TMH 551 Destination Planning and Develo	Destination Planning and Development	77.67	
	RISN		TMH 552	Human Resource Management	89.67
	TOU	TMH 553 Project Report	Project Report	87.25	
	3 OF		TMS 554	Communicative Skills and Public Relations	73.67
	MASTER OF TOURISM AND TRAVEL MANAGEMENT		TMS 555	Tourism Polices and Legislations	82,00
	MA	TMS 556 Customer Relationship and Services Managem	Customer Relationship and Services Management	71.22	
			TMS 557	Information Technology For Tourism	0.00
			TMS 558	Tourism Law	0.00

Department of Physical Education

					Paper Impact in %
cal	ion	4	CC 401	Measurement and Evaluation in Physical Education	68.27
Department of Physical Education	Bachelor of Physical Education		CC 402	Kinesiology and Biomechanics	74.27
f Ph	ical E		CC 403	Research and Statistics in Physical Education	78.13
ot o	Physi		EC 401	Theory of sports and Game	71.45
me	or of		EC 402	Sports Management	66.88
)art	achel		PC 401	Track and Field- Specialization	79.40
Def	<u> </u>		PC 402	Games Specialization- Kabaddi Kho Kho Volleyball	76.73
			TP 401	Sports Specialization- Coaching lessons Plans (One for	74.18
			TP 402	Games Specialization- Coaching lessons Plans (One for	72.26

Department of Physical Education

					Paper Impact in %
on	NO	2	MDH 452	Applied Statistics in Physical Education & Sports	84.69
cati	MASTER OF PHYSICAL EDUCATION		MDH 453	Physiology of Exercise	85.29
Edu	EDUC		MDS 454	Sports Journalism and Mass Media	71.94
l E	CAL		MDS 455	Sports Management	84.48
ysic	IVSIG		MDH 456	Track and Field II: Jumping Events	74.75
Department of Physical Education)F PF		MDH 457	Laboratory Practical ? Physiology of Exercise	83.92
	ER (MDH 458	Teaching Lessons of Sports and Games. Class room t	83.49
	MAST	MDS 459 Specialization: Kho-Kho/ Volleyball/Cricket 4 MDH 551 Dissertation/Project	Specialization: Kho-Kho/ Volleyball/Cricket	81.56	
			Dissertation/Project	83.53	
Dep			MDS 552	Value and Environmental Education	82,71
		MDS 553 Sports Sociology	Sports Sociology	84.44	
			MDS 554	Biomechanics and Kinesiology	78.88
		MDS 555 Information and Communication Technology (ICT) in MDH 556 Track and Field IV: Combined Events Cross Country MDS 557 Laboratory Practical: Computer Applications	80.31		
			MDH 556	Track and Field IV: Combined Events Cross Country	76.84
			MDS 557	Laboratory Practical: Computer Applications	80.89
			MDS 558	Laboratory Practical: Biomechanics and Kinesiology	69.33
			MDS 559	Games Specialization: Handball/ Tennis/Weightlifti	88.48

Department of Physical Education

					Paper Impact in %
cal	NO	2	MEH 452	Philosophy of Education	56.50
Department of Physical Education	OF EDUCATION		MEH 453	Teacher Education Course ? I	49.38
f Ph	EDUC		MEH 454	Curriculum Studies	60.75
nt o			MEH 455	Dissertation	43.13
ше	MASTER		MES 458(b)	Secondary Teacher Education	72.50
oart	MA	4	MES 551(a)	Theme Based Specialization Course - I-Elementary L	53.44
Der			MES 552(a)	Theme Based Specialization Course - II-Elementary	56.56
			MES 553(a)	Theme Based Specialization Course - III-Elementary	58.13
			MEH 554	Dissertation	54.69
			MEH 555	Internship in Specialization	70.94

Department of Applied Botany

					Paper Impact in %
ny	N	2	BOH 451	Plant Morphology and Taxonomy- II	75.44
0ta	OTA		BOH 452	Plant Physiology	76.76
g B	E-B		BOH 453	Plant Morphology and Taxonomy - Lab- II	76.47
	IENC		BOH 454	Plant Physiology - Lab	81.91
Department of Applied Botany	MASTER OF SCIENCE - BOTANY		BOS 455	Molecular plant pathology	79.04
t 01	ER O	BOS 456	Applied Microbiology	80.63	
men	(AST)		BOS 457	Ethnobotany & IPR	61.25
arti	Σ		BOS 458	Reproductive biology of Angiosperms and Plant Morp	68.59
Jep			BOP 459	Molecular plant pathology - Lab	81.51
			BOP 460	Applied Microbiology - Lab	72.54
			BOP 461	Ethnobotany & IPR - Lab	64.00
		BOE 463 Medic	Medicinal Plants	70.25	
		4	BOH 551	Plant Breeding	78.67
		-	BOH 552	Plant Biotechnology	75.93
			BOP 553	Project work	84.11
			BOP 554	Plant Breeding-Lab	79.40
			BOP 555	Plant Biotechnology-Lab	81.63
			BOS 556	Post Harvest Technology	77.92
			BOS 557	Biodiversity & conservation	78.83

Department of Applied Zoology

					Paper Impact in %
Ş	GY	2	ZOH 451	Comparative Physiology	71.12
Department of Applied Zoology	- Z00L0GY	ZOH 452 Toxicology and Cancer Biology	Toxicology and Cancer Biology	75.00	
d Ze	- Z0		ZOH 453	Animal Cell Biotechnology	76.81
olie	MASTER OF SCIENCE		ZOS 454	Adaptation Biology	76.64
Apl	SCIE		ZOS 455	Molecular Cell Biology	83.45
to 1	OF		ZOS 456	Developmental Biology	0.00
ıen1	STEI	4	ZOH 551	Biology of Immune System	80.73
ırtı	MA		ZOP 552	Project work	79.01
eba			ZOS 553	Wildlife Conservation and Management	63.70
А			ZOS 554	Statistics and Bioinformatics	100.00
			ZOS 555	Radiation Biology	61.77

					Paper Impact in %
ses	ES	2	BSH 451	Molecular Biology	93.64
Department of Bio-Sciences	MASTER OF SCIENCE - BIOSCIENCES		BSH 452	Biostatistics and Bioinformatics	72.73
o-Sc	OSC		BSS 453	Applied Microbiology	82.61
Bic	E - BI		BSS 454	Aquatic Biology	71.13
t of	ENC		BSP 456	Molecular Biology Lab	92.95
nen	F SCI		BSP 457	Biostatistics and Bioinformatics Lab	74.43
artı	IR OI		BSP 458	Applied Microbiology Lab	79.32
Эер	ASTE		BSP 459	Aquatic Biology Lab	70.91
	Z		BSE 461	Biodiversity	0.00
		4	BSH 551	Biotechnology	70.43
			BSS 552	Ecotoxicology	71.56
			BSS 553	Developmental Biology	72.71
			BSP 554	Biotechnology Lab	63.13
			BSP 555	Ecotoxicology Lab	73.59
			BSP 556	Developmental Biology Lab	73.75
			BSP 557	Project Work (Report/Dissertation)	86.25

					Paper Impact in %
of	Œ-	2	BTS 453	Bioprocess Technology	88.29
ent	TER OF SCIENCE - BIOTECHNOLOGY		BTS 454	Bioanalytical Techniques	82.71
Department	OF SC ECHN		BTP 457	Molecular Biology	88.17
eba	ER O		BTP 458	Genetic Engineering	93.29
Ω	MASTER BIOT	4	BTS 553	Nanobiotechnology	76.88
	2		BTS 554	Industrial Biotechnology	84.79
			BTP 555	Environmental Biotechnology	84.51
			BTP 556	Animal Biotechnology	88.62
			BTP 559	Project Work and Dissertation	93.68

					Paper Impact in %
ses	E	2	ESH 451	Socio-Economic aspects of Environment	83.13
ieno	CIEN		ESH 452	Environmental Pollution	87.50
S-S	VL SC		ESS 453	Environmental Chemistry	79.69
Department of Bio-Sciences	MASTER OF SCIENCE - ENVIRONMENTAL SCIENCE		ESS 454	Analytical and Statistical Methods	78.72
t of	MNC		ESP 456	Socio-Economic aspects of Environment Lab	83.44
nen	VIR		ESP 457	Environmental Pollution Lab	84.69
artı	- EN		ESP 458	Environmental Chemistry Lab	82.50
Эер	ENCE		ESP 459	Analytical and Statistical Methods Lab	80.94
	SCII	4	ESH 551	Environmental Biotechnology	57.92
	ROF		ESS 552	Environmental conservation and management	76.25
	STE		ESS 553	Environmental Toxicology	63.33
	X		ESP 554	Environmental Biotechnology Lab	61.46
			ESP 555	Environmental conservation and management Lab	76.25
			ESP 556	Environmental Toxicology Lab	65.75
			ESP 557	Project Work (Dissertation and Viva)	69.58

					Paper Impact in %
ses	a S	2	FNH 451	Vitamins in Human Nutrition	77.12
ien	IENCE AND		FNH 452	Minerals in Human Nutrition	76.14
Department of Bio-Sciences	MASTER OF SCIENCE - FOOD SCIENCE AND NUTRITION		FNS 454	Analytical Techniques in Food Science	76.58
Bic	DS QC		FNS 456	Food Safety and Quality Control	77.34
t of	. FOC		FNP 457	Vitamins in Human Nutrition Lab	75.87
nen	CE.		FNP 458	Minerals in Human Nutrition Lab	74.17
artı	CIE		FNP 460	Analytical Techniques in Food Science Lab	74.18
Эер	OF S		FNP 462	Food Safety and Quality Control Lab	75.92
_	TER		FNE 464	Food Preservation	0.00
	MAS	4	FNS 553	Food Fortification	63.54
			FNS 554	Sports Nutrition	50.00
			FNP 555	Clinical Nutrition and Dietetics - II	69.11
			FNP 556	Food Preservation	67.97
			FNP 557	Project Work and Dissertation	65.73

					Paper Impact in %
ses	GY	2	MBH 451	Microbial Physiology	84.33
ien	010		MBH 452	Immunology	77.50
S-Sc	ROBIG		MBP 453	Practical III (Microbial Physiology)	83.04
Department of Bio-Sciences	SCIENCE - MICROBIOLOGY		MBP 454	Practical IV (Immunology)	73.10
t of	CE-1		MBS 455	Food Microbiology	72.45
nen	TEN		MBS 456	Environmental Microbiology	76.92
artı)F SC		MBS 457	Phytopathology	66.86
)ep	MASTER OF		MBE 459	Microbial Diversity	59.58
	MAST		MBE 460	Biofertilizers and Biopesticides	60.63
		4	MBH 551	Agricultural microbiology	57.15
			MBH 552	Biostatistics and Bioinformatics	55.64
			MBP 553	Project work	54.17
			MBS 554	Fermentation Technology	55.94
			MBS 555	Cancer Biology	74.69
			MBS 556	Bio Nanotechnology	40.00
			MBS 557	Genetic Engineering	53.56

Department of Chemistry

					Paper Impact in %
Ţ	RY	2	ACH 451	Advanced Inorganic Chemistry	83.03
mist	/IST		ACH 452	Advanced Organic Chemistry	84.09
heı	CHEN		ACH 453	Advanced Physical Chemistry	87.98
of (ED (ACS 454	Organic Spectroscopic Techniques	76.97
ent	PPL		ACS 455	Chemistry of Bio-molecules	85.00
Department of Chemistry	MASTER OF SCIENCE - APPLIED CHEMISTRY		ACE 456	Environmental Electro- and Surface Chemistry	93.75
par	IENC		ACP 457	Inorganic Chemistry Practicals-II	89.90
De	F SC		ACP 458	Organic Chemistry Practicals-II	79.66
	ER O		ACP 459	Physical Chemistry Practicals-II	88.94
	IAST	4	ACH 551	Coordination Chemistry	80.09
	2		ACH 552	Synthetic & Natural Product Chemistry	80.52
			ACH 553	Solid State Chemistry & Nanomaterials	82.07
			ACS 554	Synthetic Polymers Dyes and Pesticides	78.45
			ACS 555	Applied Electrochemistry	82.07
			ACS 556	Reaction Kinetics & Nuclear Chemistry	84.41
			ACP 557	Inorganic Chemistry Practicals-IV	84.78
			ACP 558	Physical Chemistry Practicals-IV	86.53
			ACP 559	Project Work & Dissertation	82.96

Department of Chemistry

					Paper Impact in %
ıry	RY	2	СНН 451	Advanced Inorganic Chemistry	83.84
nist	AIST		CHH 452	Advanced Organic Chemistry	92.42
he	CHE		CHH 453	Advanced Physical Chemistry	85.29
of C	CE - (CHS 454	Organic Spectroscopic Techniques	90.42
Department of Chemistry	MASTER OF SCIENCE - CHEMISTRY		CHP 457	Inorganic Chemistry Practicals-II	90.78
ţ,)F SC		CHP 458	Organic Chemistry Practicals-II	87.71
par	ER C		CHP 459	Physical Chemistry Practicals-II	90.17
De	IAST	4	CHH 551	Bioinorganic Chemistry	88.91
	_		CHH 552	Organic Synthetic Methods	91.78
			CHH 553	Electrochemistry and Reaction Dynamics	86.45
			CHS 554	Organometallic Chemistry	86.51
			CHS 555	Polymer Chemistry	91.02
			CHS 556	Nuclear Radiation & Photochemistry	86.88
			CHP 557	Inorganic Chemistry Practicals-IV	94.06
			CHP 558	Physical Chemistry Practicals-IV	91.18
			CHP 559	Project Work & Dissertation	89.27

Department of Chemistry

					Paper Impact in %
ıry	RY	2	OCH 451	Advanced Inorganic Chemistry	78.75
Department of Chemistry	MASTER OF SCIENCE - ORGANIC CHEMISTRY		OCH 452	Advanced Organic Chemistry	82.99
he	CHEN		OCH 453	Advanced Physical Chemistry	79.35
of (NIC (OCS 454	Organic Spectroscopic Techniques	74.20
ent	RGA]		OCS 455	Chemistry of Bio-molecules	0,00
ţĮ.	E - 0		OCE 456	Environmental Electro- and Surface Chemistry	0.00
paı	ENC		OCP 457	Inorganic Chemistry Practicals-II	83,30
Ď	F SCI		OCP 458	Organic Chemistry Practicals-II	73.47
	(R 0)		OCP 459	Physical Chemistry Practicals-II	79.66
	ASTI	4	OCH 551	Organic Synthetic Methods	92.42
	Σ		OCH 552	Medicinal Chemistry	87.26
			OCH 553	Natural Products Chemistry	82.26
			OCS 554	Synthetic Polymers Dyes & Pesticides	79.31
			OCS 555	Separation Techniques and Organometallic Chemistry	81.92
			OCS 556	Organic Synthetic Strategies and Petrochemicals	84.14
			OCP 557	Organic Chemistry Practicals-VI	87.34
			OCP 558	Organic Chemistry Practicals-VII	76.05
			OCP 559	Project Work & Dissertation	86.90

Department of Computer Science

					Paper Impact in %
ter	ER	2	CSH 451	Advanced Operating System	60.31
Department of Computer	COMPUTER SCIENCE		CSH 452	Internet of Things	93,39
Con	CON		CSH 453	Advanced Database Management Systems	73.49
of (CE-		CSS 454	Data Science	90.83
ent	SCIENCE		CSS 455	Mobile & Wireless Communications	72.74
rtm	OF S		CSP 459	Operating System Lab	59.17
eba	MASTER		CSP 460	Data Science Lab	89.58
Ă	MAS		CSP 462	DBMS Lab	78.91
			CSP 464	Internet of Things Lab	0.00
		4	CSP 551	Project Work Report Viva-Voce	71.70

Department of Computer Science

					Paper Impact in %	
e	SN	2	MCAH 201	Advanced Operating System	82.50	
Department of Computer Science	MASTER OF COMPUTER APPLICATIONS		MCAH 202	System Software	84.44	
S	TIC		MCAH 203	Data Communications and Computer Networks	82.36	
pute	APP		MCAH 204	Advanced Data Structures	62.78	
Om)	UTE		MCAS205	Java Programming	88.47	
f C	OMP		MCAP206	Advanced Data Structures Lab	61.67	
nt c	OF C		MCAP 207	Java Programming Lab	92.92	
tme	LER (4	MCAH 401	Software Engineering	74.08	
par	MAST		MCAH 402	Distributed Computing	69.46	
De			MCAH 403	Advanced Web Programming	58.33	
				MCAS 404	Advanced Computer Network	75.00
			MCAS 405	Image Processing	70.01	
			MCAS 406	Software Architecture	75.00	
			MCAS 411	Operational Research	88.50	
			MCAP 412	Distributed Computing Lab	76.01	
			MCAP 413	Computer Network Lab	81.70	
			MCAP 414	Image Processing Lab	45.63	
			MCAP 415	Advanced Web Programming Lab	50.00	
			MCAP 417	Operational Research Lab	75.00	

Department of Electronics

					Paper Impact in %
ics	CS	2	ELH 451	Analog and Digital Communication	87.25
Department of Electronics	ELECTRONICS		ELH 452	Digital Signal Processing	86.46
lect	ECTI		ELH 453	Basic VLSI Design	83.13
f E	1		ELS 454	Embedded System Design using PIC	71.50
nt c	SCIENCE		ELS 457	Power Electronics	71.04
tme			ELP 458	Analog and Digital Communication Practical	62.71
par	ROF		ELP 459	Digital Signal Processing Practical	75.63
De	MASTER OF		ELE 460	Electronic Communication	88.75
	MA	4	ELP 551	Project	94.42
			ELS 552	Introduction to Arduino Raspberrypi and Beaglebon	84.67
			ELS 553	Video Processing	80.00
			ELS 554	VLSI Design using CAD	72.50
			ELS 555	Biomedical Electronics	82.08

Department of Industrial Chemistry

					Paper Impact in %
ial	RY	2	BCH 451	Enzymology	86.79
Department of Industrial	BIOCHEMISTRY		BCH452	Metabolism of Fuel Molecules	84.20
Indi	CHEN		BCS 453	Nutrition	82.05
of]			BCS 455	Clinical Biochemistry	75.80
ent	ICE -	BCP 458 Practical Enzymology	Practical Enzymology	78.84	
rtm	MASTER OF SCIENCE		BCP 459	Experiments in Clinical Biochemistry	79.38
eba	OF S	4	BCH 551	Biotechnology	67.77
O	TER		BCS 552	Cell Biology	70.45
	MAS		BCS 553	Bioinformatics & Biostatistics	64.82
			BCP 554	Practical Biotechnology	65.98
			BCP 555	Project Work	74.11

Department of Industrial Chemistry

					Paper Impact in %
ial	E-	2	ICH 451	Analytical Chemistry	78.92
Department of Industria	OF SCIENCE - CHEMISTRY		ICH 452	Organic Chemistry-II	82.90
[nd	OF SC.		ICH 453	Energy Systems Colloids and Petrochemicals	79.26
of]			ICS 454	Chemical Engineering Technology	81.19
ent	MASTER (NDUSTRIAL		ICS 455	Soft materials and Nanotechnology	83.75
rtm	IND		ICP 456	Inorganic Chemistry Practicals -II	84.83
eba			ICP 457	Organic Chemistry Practicals -II	84.38
D			ICP 458	Physical Chemistry Practicals -II	84.20
			ICE 459	Industrial Safety Environmental and Electrochemic	79.38

Department of Library & Information Science

					Paper Impact in %
જ	AND	2	LSH 451	Management of Libraries and Information Centres-I	72.32
ary	[-]		LSH 452	Information Technology II	77.50
ibrary	IBRARY ION SCII	LSP 453 Information Process	Information Processing: Classification II (Practic	59.29	
of I	ASTER OF LIBRINFORMATION		LSP 454	Information Technology I (Practice)	38.04
ent	ER (LSS 455 Information Sources	Information Sources and Services	80.54	
Department	MASTER	4	LSH 551	Information Systems and Services	66.99
paı	_		LSH 552	Information Technology III	66.99
Ğ			LSP 553	Information Technology II (Practice)	55.34
			LSP 554	Dissertation	62.74
			LSS 555	Marketing of Information Products and Services	69.90

Department of Marine Geology

					Paper Impact in %
Š	HY	2	GYH 451	Development of Geographic Thought	83.67
oloa	RAP		GYH 452	Geography of Resources	77.42
G	EOG		GYH 453	Basics of Remote Sensing	82.75
Ţ.	E - G		GYS 454	Geography of Settlements	79.25
Department of Marine Geology	ENC		GYP 459	Statistical Methods in Geography	90.00
t of	F SC		GYP 460	Cartographic Methods	87.75
nen	MASTER OF SCIENCE - GEOGRAPHY	4	GYH 551	Agricultural Geography	83.04
artn	AST		GYH 552 Regional Planning & Development	Regional Planning & Development	83.93
)eb	Σ		GYS 553	Population Geography	89.64
			GYS 554	Environmental Geography	0.00
			GYS 555	Cultural Geography	75.89
			GYP 557	Research Techniques in Human Geography	79.29
			GYP 558	Dissertation field Study Tour/Viva-Voce	87.68

Department of Marine Geology

					Paper Impact in %
of Sy	CS	2	GIH 451	Data Base Management System and Spatial Statistics	89.75
tment of Geology	OURSE RMATI		GIH 452	Geographical Information System	80.00
	S COI		GIS 453	Digital Image Processing	77.00
epar	M.S COURSE GEO-INFORMATI		GIS 454	Applied Geomorphology	91.25
Ma	GE		GIS 455	Geo Environmental Science	65.00
			GIP 456	Geographical Information System and DBMS (Lab S)	89.25
			GIP 457	Geo Informatics of Natural Resource	67.50

Department of Marine Geology

						Paper Impact in %
ne	Ş	E-GY	2	MGH 451	Structural Geology and Hydrogeology	71.07
of Marine	Geology SCIENCE -	SCIENCE - GEOLOGY		MGP 452	Structural Geology and Palaeontology (Lab)	78.39
of N	5			MGS 453	Environmental Geology	80.18
		STER OF MARINE		MGS 454	Meteorology and Climatology	85.36
Department		MASTER OF MARINE		MGS 455	RS & Photogrammetry	94.29
par		2		MGP 456	Hydrogeology and Geostatistics & Comp. Appl. (Lab	81.25
De				MGE 457	Geo-sciences	93.33
			4	MGP 551	Project Work - Dissertation Viva - Voce Field Wo	70.42

Department of Materials Science

					Paper Impact in %
ıce	CE	2	MSH 451	Quantum Mechanics-I	83.75
Department of Materials Science	MASTER OF SCIENCE - MATERIALS SCIENCE		MSH 452	Classical Mechanics and Statistical Physics	95.83
N S	rs sc		MSH 453	Elements of Materials Science-II	85.42
eria	ERIA		MSS 454	Surface Phenomena and Electrochemistry	92.92
/at	MAT		MSP 455	Materials Science Lab-III	90.83
of N	CE-1		MSP 456	Materials Science Lab-IV	91.25
ent	HEN		MSE 457	Science of Materials in Daily Life	100.00
ţ.)F SC	4	MSH 551	Magnetic Materials and Magnetic Resonance	93,68
paı	ER		MSH 552	Solid State Engineering Materials-II	95.72
Ŏ	MAST		MSS 553	Materials Testing and Characterization	93,75
			MSS 554	Composite Materials	92.37
			MSS 555	Nanoscience and Nanotechnology - II	98.44
			MSP 556	Materials Science Lab - VI	94.93
			MSP 557	Materials Science Lab - VII	96.84
			MSP 558	Project Work	88.53

Department of Mathematics

					Paper Impact in %	
ics	S	2	MTE 451	Discrete Mathematics and Applications	65.00	
Department of Mathematics	MASTER OF SCIENCE - MATHEMATICS		MTH 452	Algebra ? II	83.15	
the	THE		MTH 453	Real Analysis ? II	88.07	
Ma	M.		MTH 454	Topology	88.42	
t of	VCE.		MTS 455	Linear Algebra ? II	89.20	
ıenı	CIE		MTS 456	Ordinary Differential Equations	76.96	
ırtı	OF S	4	MTP 551	Project Work	80.38	
ebs	STER	MTS 554 Partial Differe MTS 555 Advanced To	MTH 552	Complex Analysis ? II	68.27	
	MAS			MTH 553	Functional Analysis	91.64
			Partial Differential Equations	90.42		
			MTS 555	Advanced Topology	94.56	
			MTS 556	Advanced Discrete Mathematics	83.31	
			MTS 557	Algebraic Number Theory	75.97	
			MTS 558	Calculus of Variations and Integral Equations	72.50	
			MTS 559	Mathematical Statistics	80.00	

Department of Physics

					Paper Impact in %
ics	S	2	PHH 451	Mathematical Physics II	77.16
Department of Physics	MASTER OF SCIENCE - PHYSICS		PHH 452	Quantum Mechanics II	84.28
of P	E-P		PHH 453	Nuclear and Radiation Physics	79.66
üt	IENC		PHH 454	Condensed Matter Physics and Electronics	75.08
Ţ,	F SC		PHE 455	Energy studies	85.31
par	ER 0		PHP 456	Physics Practicals III	78.75
De	IAST		PHP 457	Physics Practicals IV	78.53
	2	4	PHH 551	Lasers Vacuum Techniques and Cryogenics	79.14
			PHH 552	Astrophysics and Relativity	64.16
			PHS 553	Condensed Matter Physics III	85.00
			PHS 554	Electronics III	86.04
			PHS 555	Nuclear Physics III	82.56
			PHS 556	Condensed Matter Physics IV	85.68
			PHS 557	Electronics IV	78.57
			PHS 558	Nuclear Physics IV	80.97
			PHP 559	Project work	83.89

Department of Statistics

					Paper Impact in %
ics	CS	2	STE 451	Statical Method	69.38
tist	TIST		STH 452	Distribution Theory	75.36
Sta	- STATISTICS		STH 453	Theory of Point Estimation	77.74
t of	CE -		STH 454	Econometrics	86.49
Department of Statistics	MASTER OF SCIENCE		STS 455	Actuarial Statistics	71.49
artr	OF SC		STP 456	Practical III	85.54
)ep	TER		STP 457	Practical IV	75.89
_	MAS	4	STH 551	Design and Analysis of Experiments	74.23
			STS 552	Operation Research	71.49
			STS 553	Statistical Finance	90.77
			STS 554	Financial Time Series	79.17
			STP 555	Practical VII	83.45
			STP 556	Project work	82.32

Department of Human Consciousness and Yogic Science

					Paper Impact in %
ess	VCE	2	YSH451	Foundation of Yogic Science - II	84.61
Department of Human Consciousness	MASTER OF SCIENCE - YOGIC SCIENCE		YSH452	Basics Relevant to Yogic Science - II	80.20
cio:	ICS		YSH453	Basics of Integral Approach to Yogic Science - II	78.89
ons	Y0G		YSH454	Human Biology - II	76.58
ın C	CE-		YSP455	Kriyas and Asanas Practical - I	88.95
ıma	CIEN		YSP456	Asanas Practical - II	88.95
ĹΗι	OF S		YSE457	Yoga for Personal Health	100.00
nt o	TER	4 YSS551(a) Scientific Studies in Yogic Scientific	Scientific Studies in Yogic Science - I	84.13	
mer	MAS		YSS552(a)	Scientific Studies in Yogic Science - II	88.82
art			YSS553(a)	Scientific Studies in Yogic Science - III	90.13
Dep			YSP554(a)	Practical -VII Advanced Practice	90.38
			YSP555(a)	Practical-VIII Instruments	83.75
			YSP556(a)	Dissertation / Project Work	90.63